

# HOSPITAL PERFORMANCE REPORT

**30 Common Medical Procedures and Treatments** 

Federal Fiscal Year 2005 • October 1, 2004 - September 30, 2005







# Counties included in this Report

Allegheny

Armstrong

Beaver

Bedford

Blair

Butler

Cambria

Cameron

Clarion

Clearfield

Crawford

Elk

Erie

Fayette

Forest

Greene

Indiana

Jefferson

Lawrence McKean

Mercer

Potter

Somerset

Venango

Warren

Washington

Westmoreland

#### **Table of Contents**

Key Findings	I
Understanding this Report	2
Descriptions	6
Diagnoses	
Abnormal Heartbeat	8
Blood Clot in Extremities	10
Blood Clot in Lung	12
Chronic Obstructive Pulmonary Disease (COPD)	14
Congestive Heart Failure (CHF)	16
Diabetes with Amputation	18
Diabetes – Medical Management	20
Heart Attack – Medical Management	22
Intestinal Obstruction	24
Kidney Failure	26
Kidney and Urinary Tract Infections	28
Pneumonia – Aspiration	30
Pneumonia – Infectious	32
Respiratory Failure with Mechanical Ventilation	34
Respiratory Failure without Mechanical Ventilation	36
Septicemia	38
Stomach and Intestinal Bleeding	40
Stroke – Hemorrhagic	42
Stroke — Non-Hemorrhagic	44
Procedures	
Abdominal Aortic Aneurysm Repair	46
Colorectal Procedures	
Gallbladder Removal – Laparoscopic	
Gallbladder Removal – Open	
Heart Attack – Angioplasty/Stent	
Hip Fracture – Surgical Repair	
Hysterectomy – Abdominal	
Hysterectomy – Vaginal	
Prostatectomy – Radical	
Prostatectomy – Transurethral	
Removal of Blockage of Neck Vessels	66



#### **Key Findings**

- Patient mortality decreased significantly in 10 of the 26 treatment categories between 2003 and 2005 (in categories where three years of mortality data were available). The largest decline was in Stroke Hemorrhagic, where the mortality decreased from 33.5% in 2003 to 30.1% in 2005. No procedure or treatment group showed a significant increase in mortality.
- The overall mortality rate for conditions reported for both 2003 and 2005 decreased significantly, from 4.6% in 2003 to 4.5% in 2005.
- There was wide variation in length of stay among hospitals. The condition with the most variation was Abdominal Aortic Aneurysm Repair, where hospitals' average length of stay ranged from 3.5 to 17.2 days, after taking patient risk factors into account.
- The overall readmission rate for conditions reported for both 2003 and 2005 increased significantly, rising from 18.6% in 2003 to 19.2% in 2005.
- Readmission rates increased significantly in 5 of the 19 treatment categories between 2003 and 2005 (in categories where three years of readmission data were available).
   The largest increase was in Stroke Hemorrhagic, where the readmission rate increased from 16.0% in 2003 to 18.7% in 2005. No procedure or treatment group showed a significant decrease in readmission rate.
- There were 58,937 readmissions for any reason in 2005 (for the categories covered in the report). These readmissions amounted to approximately \$2.2 billion in charges and 365,000 hospital days.
- There were 14,202 readmissions for complication or infection in 2005 (for the categories covered in the report). These readmissions amounted to approximately \$631 million in charges and 106,000 hospital days.
   If readmissions for complication or infection were

- decreased by just 15%, then nearly \$95 million in charges would have been saved.
- The most common reason for a readmission for complication or infection was pneumonia.
- The condition with the highest readmission rate for complication or infection was Respiratory Failure without Mechanical Ventilation (12.7%). The condition with the lowest rate was Hysterectomy - Vaginal (1.8%).
- There were 5,186 discharges with reported hospital-acquired infections in conditions *in this report*. This number represents 27.6% of all hospital-acquired infections reported (18,811) by hospitals for this time period. However, the actual number of these events is likely higher since the collection of hospital-acquired infections was being phased in over this time period and hospitals were improving their collections and reporting systems. Most of the infections identified were of the urinary tract, blood stream, surgical site or pneumonia. Overall, these infections led to higher length of stay, mortality, and charges.

	Cases	Mortality	Average Length of Stay	Average Charges
With infections	5,186	12.4%	14.9	\$93,811
Without infections	465,609	4.1%	5.0	\$27,974

• The conditions with the highest rates of hospital-acquired infections were Respiratory Failure with Mechanical Ventilation (4.3%) and Colorectal Procedures (4.1%). The conditions with the lowest rates of hospital-acquired infections were Prostatectomy - Radical (0.2%) and Hysterectomy - Vaginal (0.2%).

PHC4 Hospital Performance Report • FFY 2005 Data • Western PA



### **Understanding this Report**

#### **Foreword**

The Pennsylvania Health Care Cost Containment Council (PHC4) was established as an independent state agency by the General Assembly and the Governor of the Commonwealth of Pennsylvania in 1986. To help improve the quality and restrain the cost of health care, PHC4 promotes health care competition through the collection, analysis and public dissemination of uniform cost and quality-related information. Thanks to the vision of its General Assembly, Pennsylvania has begun to build a new health care marketplace where purchasers, consumers, providers, payors, and policy makers can make more informed decisions about the delivery of health care. This Hospital Performance Report is one of a series of public reports designed to achieve this goal. Information about additional treatment and surgical categories is posted on the PHC4 Web site at www.phc4.org.

#### What is the purpose of the report?

Before we make a major purchase, we normally familiarize ourselves with as much information as we can gather about the available products or services. By comparing what we can learn about the quality of the product as well as what will be charged for it, we decide on what we believe is the best quality product for the best possible price. It should be the same with health care services. Unfortunately, the information available to consumers and purchasers to make such decisions is limited and often not widely accessible. PHC4's Hospital Performance Report can help to fill that vacuum of information and assist consumers and purchasers in making more informed health care decisions. This report can also serve as an aid to providers in highlighting additional opportunities for quality improvement and cost containment. It should not be used in emergency situations.

#### What is new in this report?

Clinical Conditions – This report includes 30 conditions based on ICD-9-CM (International Classification of Diseases, Ninth Revision, Clinical Modification) codes, which specify the clinical reason(s) for a patient's hospitalization. Of the 30 code-based conditions, there are 19 diagnoses and 11 procedures. Descriptions of these conditions are on pages 6 and 7.

#### **About this report**

- This report covers inpatient hospital discharges during Federal Fiscal Year (FFY) 2005, which includes data from October 1, 2004 through September 30, 2005.
- This report is divided into three regional versions and is hospital-specific.
- All Pennsylvania general and most specialty general acute care hospitals, regardless of size, are included.
- The hospital names have been shortened in many cases for formatting purposes. Hospital names may be different today than during the time period covered in this report due to mergers and name changes. A list of changes can be found on the PHC4 Web site at www. phc4.org.

#### Where does the data come from?

Pennsylvania hospitals are required by law to submit certain information to PHC4. The data compiled for the purpose of this publication is reported as it was submitted to PHC4 by Pennsylvania hospitals. The data was subject to standard verification processes by PHC4. In addition, hospitals are required to submit data indicating, in simple terms, "how sick the patient was" or, in technical jargon, a "severity score." The data is then risk-adjusted.



#### **Accounting for high-risk patients**

Even though two patients may be admitted to the hospital with the same illness, there may be differences in the seriousness of their conditions. In order to report fair comparisons among hospitals, PHC4 uses a complex mathematical formula to "risk-adjust" the mortality, length of stay and readmission data, meaning that hospitals receive "extra credit" for treating patients that are more seriously ill or at a greater risk than others. Risk-adjusting the data is important because sicker patients may be more likely to die, stay in the hospital longer, or be readmitted.

A sophisticated patient risk classification system called Atlas Outcomes<sup>TM</sup> is used to collect clinical information about hospital patients and to predict each patient's chance of mortality and expected length of stay. Atlas Outcomes<sup>TM</sup> is a clinical information system developed by MediQual Systems, Inc.®, a business of Cardinal Health. This system is based on electronically available admit/discharge/transfer and laboratory data, as well as selected clinical data abstracted from the patient record, including EKG readings, vital signs, medical history, imaging, pathology and operative results. PHC4 also independently adjusts for other risk factors, such as poverty rate or the presence of cancer in the patient population included in this report.

A comprehensive description of the risk-adjustment techniques used for this report can be found in the *Technical Notes* on PHC4's Web site at www.phc4.org.

## What is measured in the report and why is it important?

PHC4's mission is to provide the public with information that will help to improve the quality of health care services while also providing opportunities to restrain costs. The measurement of quality in health care is not an exact science. There may be a number of ways to define quality; however, for the purposes of this report, six measures are suggested. With the exception of volume of cases, each of these measures has been adjusted for patient

risk. (For more information, see the previous section entitled, Accounting for high-risk patients.)

Volume of Cases – For each hospital, the number of cases for each condition, after exclusions, is reported.
 This can give a patient or a purchaser an idea of the experience each facility has in treating such patients.
 Studies have suggested that, in at least some areas, the volume of cases treated by a physician or hospital can be a factor in the success of the treatment.

The number of cases represents separate hospital admissions, not individual patients. A patient readmitted several times would be included each time in the number of cases. Outcome data are not reported for hospitals that had fewer than five cases evaluated for a measure; such low volume cannot be considered meaningful and, as such, the outcome data are not displayed. Not Reported (NR) appears in the table when this occurs. Note: Small or specialty hospitals may report low volume due to the unique patient population they serve or geographic location.

- *Risk-Adjusted Mortality* PHC4 has used risk-adjusted mortality statistics as a measure of quality since it began publishing reports in 1989. To determine the mortality rating, PHC4 compares the number of patients one could reasonably expect to die in a given hospital in a given condition with the actual number of deaths.
- *Risk-Adjusted Length of Stay* The length of time a patient stays in the hospital can reflect how successful the

#### **Understanding the Symbols**

Symbols representing ratings for risk-adjusted mortality, readmissions, and length of stay outliers are displayed in the report. These symbols reflect a comparison of a hospital's actual rate and what is expected.

- Significantly higher than expected.
- Not significantly different than expected.
- Significantly lower than expected.

PHC4 Hospital Performance Report • FFY 2005 Data • Western PA



hospital is in providing treatment and has an impact on the resources used in delivering treatment.

- Risk-Adjusted Length of Stay Outliers Length of stay "outliers" are abnormally short or long hospitalizations - those individual hospitalizations where the difference between the actual and expected length of stay was in the top (long length of stay outliers) or bottom (short length of stay outliers) 5% of all statewide hospitalizations. They are the hospitalizations where the difference between the actual and expected length of stay was above or below the normal range for all hospitalizations in the state. For any one hospital, the outlier rate is the number of outliers divided by the total number of hospitalizations. Length of stay may be an important quality of care indicator; however, many factors affect length of stay, some of which are beyond the hospital's control. Abnormally short or long hospital stays may result from factors, such as payor expectations, complications, clinical treatment advancements, or avoidable admissions due to inadequate health and social support in the community. Reported ratings should be interpreted cautiously and do not necessarily indicate high or low quality care.
- Risk-Adjusted Readmissions A readmission is defined as a subsequent acute care hospitalization, for any reason in any Pennsylvania hospital, where the admit date is within 30 days of the discharge date of the original hospitalization. To determine the risk-adjusted readmission rating, PHC4 compares the number of patients one could reasonably expect to be readmitted in a given hospital in a given condition with the actual number of readmissions. The methodology was designed to limit planned readmissions; however, some may still be included. While some re-hospitalizations can be expected, high quality care may lessen the need for subsequent hospitalizations.
- Risk-Adjusted Readmissions for Complication/Infection The risk-adjusted readmission rating (discussed above) takes into consideration all subsequent hospitalizations within 30 days of the discharge date of the original hospitalization. However, this measure includes

only readmissions with a principal diagnosis of a complication/infection (see the *Technical Notes* on the PHC4 Web site, www.phc4.org, for a detailed description).

#### Other data issues

- Do Not Resuscitate Cases The mortality analysis includes Do Not Resuscitate (DNR) cases. Since DNR is defined and utilized differently across Pennsylvania hospitals, such records are retained in the analysis to avoid potential biases in mortality ratings.
- Not all data is reported for all measures. For example, readmission rates are not reported for Heart Attack – Medical Management because subsequent admissions are often planned.

#### **Hospital charges**

This report also includes the average hospital charge for each of the 30 code-based conditions. While charges are what the hospital reports on the billing form, they may not accurately represent the amount a hospital receives in payment for the services it delivers. Hospitals usually receive less in actual payments than the listed charge. However, charges are the only data compiled that reflect the relative cost of all services provided by hospitals. Consequently, hospital charges are used almost universally by those attempting to assess the costs of health care.

A look at the financial data submitted by hospitals to PHC4 can shed some light on the relationship between the amount hospitals charge or bill for inpatient services, and the amount they receive in Net Patient Revenue (NPR). Pennsylvania hospitals received, on average statewide, \$.28 in NPR for every dollar that they charged in Fiscal Year 2005 (ending 7/1/04 through 6/30/05).

Within the geographic area covered in this report, hospitals received, on average, \$.33 in NPR for every dollar charged. Broken down even further, hospitals within Southwestern Pennsylvania received, on average, \$.32 in NPR for every dollar charged, Northwestern Pennsylvania hospitals received an average of \$.34 on the dollar, and

4



hospitals in the Southern Allegheny regions (Somerset, Johnstown, Altoona areas) received an average of \$.41 on the dollar.

These regional figures are aggregate only and cannot be applied to individual hospitals or individual average charges for conditions to calculate actual payment figures. This is due to substantial variation in hospital charges from hospital to hospital and from insurance product line to product line. There is also substantial variation in actual payments that hospitals receive for specific services. Actual payments to hospitals are imposed by Medicare and Medicaid, or result from negotiations with insurance companies, other third-party payors, and even individual patients.

#### How to use the report

- Patients/Consumers can use this report as an aid in making decisions about where to seek treatment for the conditions detailed in this report. As with any health care decision, PHC4 urges the reader to use this report in conjunction with a physician or other health care provider when making a health care decision.
- Group Benefits Purchasers/Insurers can use this report as part of a process in determining where employees, subscribers, members, or participants should go for their health care.
- Health Care Providers can use this report as an aid in identifying opportunities for quality improvement and cost containment.
- Policy Makers/Public Officials can use this report to enhance their understanding of health care issues, to ask provocative questions, to raise public awareness of important issues and to help constituents identify quality health care options.
- All of the previously mentioned groups can use this information to raise important questions about why differences exist in the quality and efficiency of care.

This report can be used as a tool. It should not be used to generalize about the overall quality of care at a hospital, but instead to examine hospital performance in specific treatment categories. The measurement of quality is highly complex, and the information used to capture such measures is limited. A hospital death is frequently an unavoidable consequence of a patient's medical condition. Hospitals and physicians may do everything right, and the patient can still die. However, the statistical methods used eliminate many of the clinical and medical differences among the patients in different hospitals, thereby allowing us to explore the real differences in the measures presented in this report. The pursuit of these issues can play an important and constructive role in raising the quality while restraining the cost of health care in the Commonwealth of Pennsylvania.

#### Non-compliant hospitals

Hospitals are required under Pennsylvania law (Act 14) to submit timely, accurate health care data to PHC4. PHC4, acting upon the advice of its Technical Advisory Group, a panel of physicians and other health care experts, has determined that hospitals missing the required UB-92 data or patient severity scores in excess of or equal to 10% overall are non-compliant with state law and are excluded from this report. These hospitals are listed below. Although hospitalization data specific to non-compliant hospitals is not shown in this report, these records have been included in the overall analysis for the measures included in this report, and thus are reflected in the statewide and regional totals.

#### Hospital excluded from this report due to noncompliance

• Lock Haven

PHC4 Hospital Performance Report • FFY 2005 Data • Western PA



### **Code-Based Diagnosis Descriptions**

**Abnormal Heartbeat:** Abnormal heart rate or rhythm including tachycardia, bradycardia, fibrillation, flutter and heart block. Does not include heart attack, congenital heart defects, or heart valve disorders.

**Blood Clot in Extremities:** Inflammation of a blood vessel with the formation of a thrombus (blood clot) in a deep or superficial vein involving the legs, arms, and other parts of the body. Includes deep vein thrombosis (DVT).

**Blood Clot in Lung:** The formation of a thrombus (blood clot) and/or infarction (damage or death) of the lung tissue. Often called pulmonary embolism or pulmonary infarct.

#### Chronic Obstructive Pulmonary Disease (COPD):

Chronic lung disease where breathing is difficult due to airway narrowing, excess mucus production or inflammation. It is caused most frequently by bronchitis, asthma, or emphysema.

Congestive Heart Failure (CHF): Heart failure occurs when the heart loses its ability to pump enough blood through the body. Heart failure usually worsens over time as the heart gradually loses its pumping ability and works less efficiently, resulting in high blood pressure and fluid collection in the lungs.

**Diabetes with Amputation:** Includes patients who have diabetes and undergo an amputation of the arm, leg, or toe.

**Diabetes – Medical Management:** Includes patients hospitalized for control of blood sugar. Conditions include coma, high blood sugar crisis, and fluid imbalances. Kidney, eye, nerve, or blood vessel damage related to diabetes are included.

**Heart Attack – Medical Management:** A heart attack (myocardial infarction) occurs when there is blockage or obstruction in the blood vessels that supply oxygen to the heart muscle causing an infarction (damage or death) to an area of the heart. Included are heart attack patients who were treated without a balloon (angioplasty) procedure or open heart surgery.

**Intestinal Obstruction:** Partial or complete blockage of the intestine often caused by scar tissue, tumors, twisting and kinking, or decreased blood supply that prevents the contents in the intestine from passing beyond the blockage.

**Kidney Failure:** Short and long-term kidney (renal) failure due to high blood pressure, heart disease, or damage to

kidney tissue. Does not include dialysis or transplants.

**Kidney and Urinary Tract Infections:** Acute and chronic infections of the kidney and urinary tract. Does not include urinary stone or urinary symptoms, such as frequency, bleeding, or pain.

**Pneumonia – Aspiration:** Inflammation of the lungs and bronchial tubes caused by inhaling foreign material, such as food, drink, vomit, or secretions from the mouth into the lungs. Does not include infectious pneumonia.

**Pneumonia – Infectious:** Simple pneumonia (inflammation of the lung) includes viral and bacterial pneumonia, as well as pleurisy, an inflammation of the membrane surrounding the lungs.

**Respiratory Failure with Mechanical Ventilation:** Failure of the lungs to support the exchange of essential gases (oxygen and carbon dioxide), making the use of mechanical ventilation necessary. A mechanical ventilator ("breathing machine") delivers oxygen through a tube placed in the mouth or nose into the trachea (windpipe). The breathing machine can be set to help or completely control breathing.

Respiratory Failure without Mechanical Ventilation: Inability of the lungs to support the exchange of essential gases (oxygen and carbon dioxide) without the need for mechanical ventilation.

**Stomach and Intestinal Bleeding:** Bleeding from ulcers or areas of inflammation in the stomach, small or large intestine, rectum, or esophagus (muscular tube that connects the mouth to the stomach).

**Septicemia:** Also known as blood poisoning, is a system-wide infection of the patient's blood. Does not include post-operative or post-injury infections.

**Stroke – Hemorrhagic:** Stroke is a cardiovascular disease that affects the blood vessels supplying blood to the brain. In hemorrhagic strokes, a blood vessel in the brain breaks or ruptures and causes bleeding (hemorrhage) within or around the brain.

**Stroke – Non-hemorrhagic:** In ischemic (non-hemorrhagic) strokes, a blood clot blocks a blood vessel in the brain or an artery leading to the brain. This is the most common type of stroke. Transient ischemic attack (temporary stroke symptoms) is not included.

#### **Code-Based Procedure Descriptions**



**Abdominal Aortic Aneurysm Repair:** An abdominal aortic aneurysm (AAA) is a bulge in the aorta (the aorta is the main blood vessel coming from the heart that supplies blood to all organs) in the abdomen. Does not include endovascular (minimally invasive graft technique) repairs or ruptured aneurysm repairs.

**Colorectal Procedures:** The majority of colorectal procedures are performed in relation to the presence of cancer or diverticulitis (inflammation of part of the lower digestive tract). Does not include patients with abdominal trauma.

**Gallbladder Removal – Laparoscopic:** Cholecystectomy is the operation for removal of the gallbladder. Included are patients who underwent this type of surgery carried out with a laparoscope (microscopic camera) through 3 or 4 small incisions.

**Gallbladder Removal – Open:** Traditional gallbladder removal surgery that is carried out through an incision in the right side of the upper abdomen.

**Heart Attack – Angioplasty/Stent:** Treatment (called percutaneous translumial coronary angioplasty or PTCA) of a heart attack using special balloons to open up obstructed arteries and increase blood flow to the heart. Often, a stent (a mesh tube) is inserted in the blocked or narrowed artery to open it wider and prevent renarrowing or recurring blockage. Does not include coronary artery bypass graft surgery (CABG).

**Hip Fracture – Surgical Repair:** Fracture ("broken bone") of the hip involves the top portion of the femur (thigh bone). Surgical repair includes inserting a pin, rod or screw into the bone to hold the fracture together for healing or may also include a partial or total hip joint replacement.

**Hysterectomy – Abdominal:** An operation, performed through an abdominal incision, to remove the uterus (womb) and sometimes the ovaries and fallopian tubes. This type of surgery is performed when vaginal or laparoscopic approaches are deemed inappropriate for a variety of conditions, including female cancers, uterine fibroids, endometriosis, pelvic trauma, and uterine or vaginal prolapse.

**Hysterectomy – Vaginal:** Includes hysterectomy through a vaginal approach and those laparoscopically (use of microscopic camera) assisted. Includes hysterectomy performed for a variety of conditions such as female cancers, pelvic trauma, uterine fibroids, and endometriosis.

**Prostatectomy – Radical:** Radical prostatectomy is the surgical removal of the entire prostate. This type of surgery is usually performed when localized cancer is present.

**Prostatectomy – Transurethral:** This type of surgery involves the surgical removal of part of the prostate gland and is usually done to relieve urinary symptoms caused by benign (non-cancerous) enlargement of the prostate.

**Removal of Blockage of Neck Vessels:** This procedure, also known as a carotid endarterectomy, is performed to prevent strokes. It involves removal of blockages, complete or partial, in the two arteries (carotid arteries) that supply the brain with blood and oxygen.

Information about additional treatment and surgical categories is posted on the Web site at www.phc4.org



#### **Abnormal Heartbeat**

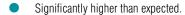
					Outlier	Cases	<b>Readmission Rating</b>			
		NA 114	1	Short Len	gth of Stay	Long Len	gth of Stay	F A	For	] _
Hospital	Cases	Mortality Rating	Length of Stay	%	Rating	%	Rating	For Any Reason	Complication or Infection	Average Charge
Aliquippa Community	51	·	4.9	3.9	<u> </u>	13.7	•	•	<b>⊙</b>	\$14,307
Allegheny General	582	•	3.4	4.9	<b>⊙</b>	4.0	•	•	•	\$21,925
Alle-Kiski	317	•	3.4	7.1	•	4.5	•	•	•	\$17,655
Altoona Regional	328	<u></u>	2.9	5.9	<b>⊙</b>	2.5	0	•	<u></u>	\$16,186
Armstrong County Memorial	126	<u></u>	4.1	4.1	<b>⊙</b>	8.9	•	•	<b>⊙</b>	\$12,968
Bon Secours	133	<b>⊙</b>	3.7	3.8	<b>⊙</b>	3.0	•	•	<b>⊙</b>	\$11,756
Bradford Regional	94	·	3.2	7.4	<b>⊙</b>	0.0	0	•	<b>⊙</b>	\$13,070
Brookville	54	<b>⊙</b>	2.4	13.2	•	1.9	•	•	•	\$8,261
Butler Memorial	369	•	3.0	2.2	0	1.4	0	•		\$13,274
Canonsburg General	143	•	3.7	7.0	•	5.6	•	•	•	\$18,830
Charles Cole Memorial	66	<b>O</b>	2.8	1.5	<b>O</b>	0.0	<b>O</b>	<b>⊙</b>	<b>⊙</b>	\$8,748
Clarion	103	•	3.2	6.0	<b>O</b>	2.0	•	•	<b>⊙</b>	\$9,269
Clearfield	120	•	3.4	8.4	<b>O</b>	0.8	0	•	<b>⊙</b>	\$13,198
Conemaugh Valley Memorial	472	<b>⊙</b>	3.7	3.2	<b>⊙</b>	6.6	<b>⊙</b>	<b>⊙</b>	<b>⊙</b>	\$15,665
Corry Memorial	42	•	2.6	4.8	<b>O</b>	0.0	•	•	<b>⊙</b>	\$10,032
DuBois Regional	224	·	2.5	5.5	<b>⊙</b>	0.5	0	•	<b>⊙</b>	\$12,624
Elk Regional	103	<b>⊙</b>	2.7	11.7	•	0.0	0	<b>⊙</b>	<b>⊙</b>	\$16,453
Ellwood City	59	•	3.8	1.7	<b>O</b>	5.1	•	•	<b>⊙</b>	\$9,304
Frick	108	•	3.9	5.6	<b>O</b>	3.7	•	•	<b>⊙</b>	\$12,029
Greene County Memorial	46	<b>O</b>	3.4	2.2	<b>O</b>	0.0	<b>⊙</b>	<b>⊙</b>	<b>⊙</b>	\$8,856
Hamot	475	•	3.2	9.4	•	3.2	•	0	•	\$19,240
Highlands	36	•	3.2	5.6	•	2.8	•	•	•	\$9,728
Indiana Regional	218	<b>O</b>	3.2	7.9	<b>O</b>	1.4	0	<b>⊙</b>	<b>⊙</b>	\$14,443
Jameson Memorial	250		2.7	12.7		1.6	0	•	<b>⊙</b>	\$10,457
Jefferson Regional	468	·	3.5	6.9	<b>⊙</b>	5.4	•	•	<b>⊙</b>	\$14,531
Kane Community	26	•	3.2	0.0	•	0.0	•	•	•	\$11,526
Latrobe Area	268	<b>O</b>	3.1	4.5	<b>O</b>	4.1	<b>O</b>	•	<b>⊙</b>	\$14,306
Magee-Womens	3	NR	NR	NR	NR	NR	NR	NR	NR	NR
Meadville	154	•	3.4	3.2	•	2.6	•	•	0	\$9,032
Medical Center Beaver	395	<b>⊙</b>	3.7	4.3	<b>⊙</b>	5.1	<b>⊙</b>	•	<b>⊙</b>	\$11,532
Mercy Jeannette	153	•	3.6	4.6	<b>⊙</b>	4.6	•	•	•	\$13,754
Mercy Pittsburgh	428	•	4.1	3.6	<b>⊙</b>	9.3	•	•	•	\$21,031
Meyersdale Community	8	<b>⊙</b>	2.8	12.5	<b>⊙</b>	0.0	•	•	<b>⊙</b>	\$10,569

- Significantly higher than expected.
- $\odot$ Not significantly different than expected.
- 0 Significantly lower than expected.
- Not reported. Had fewer than five cases evaluated.



#### **Abnormal Heartbeat**

			1		Outlier	Cases	Readmi	_		
		Mostolitu	Longih	Short Len	gth of Stay	Long Len	gth of Stay	For Any	For Complication	Averene
Hospital	Cases	Mortality Rating	Length of Stay	%	Rating	%	Rating	For Any Reason	Complication or Infection	Average Charge
Millcreek Community	53	•	4.2	0.0	•	1.9	•	•	•	\$17,361
Miners	25	•	2.4	8.0	•	0.0	•	•	<b>O</b>	\$13,908
Monongahela Valley	235	<b>⊙</b>	3.9	3.0	<b>⊙</b>	3.4	<b>⊙</b>	•	<b>⊙</b>	\$18,040
Nason	53	<b>⊙</b>	3.0	0.0	<b>⊙</b>	0.0	<u></u>	•	<b>⊙</b>	\$9,455
Ohio Valley General	145	·	3.5	3.4	<b>⊙</b>	6.2	<b>⊙</b>	•	<b>⊙</b>	\$15,679
Punxsutawney Area	62	·	3.4	4.8	<b>⊙</b>	8.1	<b>⊙</b>	•	<b>⊙</b>	\$10,256
Saint Vincent Health	428		3.3	7.6	•	2.6	0	•	<b>⊙</b>	\$27,824
Sewickley Valley	263	•	3.3	4.6	<b>⊙</b>	2.7	<b>⊙</b>	•	<b>⊙</b>	\$11,372
Sharon Regional	302	•	3.9	3.3	<b>O</b>	7.4	<b>O</b>	•	<b>⊙</b>	\$16,181
Somerset Center Health	146	<b>⊙</b>	3.9	6.2	<b>⊙</b>	4.1	<b>⊙</b>	•	<b>⊙</b>	\$12,342
St Clair Memorial	499	•	4.1	2.8	0	5.3	<b>⊙</b>	•	·	\$15,852
Titusville Area	29		2.8	11.1	<b>O</b>	0.0	<b>O</b>	•	<b>⊙</b>	\$9,592
Tyrone	26	<b>⊙</b>	3.4	7.7	<b>⊙</b>	3.8	<b>⊙</b>	•	<b>⊙</b>	\$9,755
Uniontown	241	•	3.4	4.6	<b>⊙</b>	2.1	0	0	·	\$9,796
United Community	61	•	3.2	3.3	<b>O</b>	0.0	<b>O</b>	•	•	\$12,026
UPMC Bedford	81	<b>⊙</b>	2.5	12.3	•	0.0	0	<b>⊙</b>	<b>⊙</b>	\$9,772
UPMC Braddock	120	<b>O</b>	3.3	7.6	<b>O</b>	1.7	<b>O</b>	•	•	\$16,497
UPMC Horizon	189	•	3.4	4.8	•	2.7	•	•	•	\$11,774
UPMC McKeesport	233	<b>⊙</b>	3.6	6.0	<b>O</b>	4.7	<b>O</b>	•	<b>⊙</b>	\$17,030
UPMC Northwest	162	•	3.1	7.0	•	0.0	0	•	•	\$9,695
UPMC Passavant	453	•	3.5	3.1	•	3.8	•	•	•	\$18,066
UPMC Presby Shadyside	1,259	<b>⊙</b>	3.8	3.8	<b>O</b>	5.0	<b>⊙</b>	•	<b>⊙</b>	\$27,505
UPMC South Side	108	<b>⊙</b>	4.5	1.9	<b>O</b>	11.2		•	•	\$22,220
UPMC St Margaret	354	•	3.1	5.4	•	2.0	0	•	•	\$20,255
Warren General	76	•	4.9	0.0	0	17.3		•	•	\$16,520
Washington	442	<b>⊙</b>	3.6	5.2	<b>O</b>	3.0	0	•	•	\$17,072
Western PA Hosp/Forbes	367	•	3.7	5.2	•	4.4	•	•	•	\$17,856
Western Pennsylvania	486	•	3.4	3.3	•	4.2	•	•	•	\$19,740
Westmoreland Regional	418	•	3.7	5.5	<b>⊙</b>	3.8	•	•	•	\$13,831
Windber	77	•	2.5	6.6	•	1.3	•	•	•	\$10,245
Western Pennsylvania	14,076		3.5	5.1		4.0				\$17,295
TOTAL: Statewide	41,539		3.5	5.0		5.0				\$26,350



 $<sup>\</sup>odot$ Not significantly different than expected.

<sup>0</sup> Significantly lower than expected.

Not reported. Had fewer than five cases evaluated.



#### **Blood Clot in Extremities**

#### **Outlier Cases**

		Mortality	Length	Short Length of Stay		Long Len	gth of Stay	Average
Hospital	Cases	Mortality Rating	of Stay	%	Rating	%	Rating	Charge
Aliquippa Community	18	·	4.3	0.0	<b>⊙</b>	0.0	·	\$5,925
Allegheny General	61	•	4.4	8.2	•	6.6	•	\$12,408
Alle-Kiski	63	•	4.6	3.2	•	3.2	•	\$9,871
Altoona Regional	54	•	4.7	2.0	<b>O</b>	2.0	•	\$9,274
Armstrong County Memorial	27	•	4.3	3.7	<b>O</b>	0.0	•	\$5,246
Bon Secours	24	•	4.8	0.0	<b>⊙</b>	8.3	•	\$6,218
Bradford Regional	26	•	4.5	0.0	<b>⊙</b>	0.0	•	\$5,720
Brookville	33	•	4.4	0.0	<b>O</b>	3.1	•	\$5,748
Butler Memorial	83	•	4.5	1.2	•	4.8	•	\$7,421
Canonsburg General	24	•	3.5	4.2	•	4.2	•	\$8,373
Charles Cole Memorial	13	•	4.0	0.0	•	0.0	•	\$5,127
Clarion	37	•	3.9	8.1	•	0.0	•	\$5,205
Clearfield	19	•	5.1	0.0	•	11.1	•	\$8,181
Conemaugh Valley Memorial	119	•	3.3	6.0	<b>⊙</b>	0.9	0	\$6,680
Corry Memorial	10	•	3.8	0.0	•	0.0	<u> </u>	\$5,368
DuBois Regional	37	•	4.2	0.0	<b>O</b>	2.7	•	\$8,778
Elk Regional	22	<b>⊙</b>	4.3	4.5	<b>⊙</b>	0.0	<b>⊙</b>	\$5,745
Ellwood City	15	<b>⊙</b>	5.1	0.0	<u></u>	13.3	<b>⊙</b>	\$5,646
Frick	47	·	3.8	6.4	<u></u>	2.1	<b>⊙</b>	\$5,750
Greene County Memorial	10	·	3.9	10.0	<b>⊙</b>	0.0	<b>⊙</b>	\$4,425
Hamot	65	<b>⊙</b>	4.4	7.7	<u></u>	6.2	<b>⊙</b>	\$11,886
Highlands	17	<b>⊙</b>	3.6	5.9	<b>⊙</b>	0.0	<b>⊙</b>	\$3,185
Indiana Regional	38	•	4.2	0.0	•	5.3	<b>⊙</b>	\$6,293
Jameson Memorial	60	<b>⊙</b>	5.2	3.4	<b>⊙</b>	13.6		\$8,026
Jefferson Regional	142	<b>⊙</b>	4.5	2.9	<b>O</b>	4.3	<b>⊙</b>	\$6,605
Kane Community	21	•	4.0	0.0	•	0.0	<b>⊙</b>	\$7,605
Latrobe Area	38	<b>⊙</b>	3.2	10.5	<b>⊙</b>	2.6	<b>⊙</b>	\$6,522
Magee-Womens	7	<b>⊙</b>	3.4	14.3	<b>O</b>	0.0	<b>⊙</b>	\$19,785
Meadville	37	•	5.6	2.7	•	10.8	<b>O</b>	\$5,531
Medical Center Beaver	79	•	4.6	7.6	•	3.8	•	\$7,270
Mercy Jeannette	51	•	4.3	2.0	•	2.0	•	\$5,768
Mercy Pittsburgh	64	•	5.0	4.7	•	9.4	•	\$13,728
Meyersdale Community	10	•	4.5	0.0	•	0.0	•	\$5,425

Significantly higher than expected.

 $<sup>\</sup>odot$ Not significantly different than expected.

<sup>0</sup> Significantly lower than expected.

Not reported. Had fewer than five cases evaluated.



#### **Blood Clot in Extremities**

#### **Outlier Cases**

					Outiloi	Ousos		1
		Mortality	Length	Short Length of Stay		Long Len	gth of Stay	Average
Hospital	Cases	Rating	of Stay	%	Rating	%	Rating	Charge
Millcreek Community	26	•	5.0	11.5	•	3.8	•	\$8,863
Miners	8	<u> </u>	4.0	0.0	<u></u>	0.0	•	\$6,264
Monongahela Valley	76	•	4.7	0.0	0	5.3	•	\$9,370
Nason	18	<u></u>	3.4	5.6	<b>⊙</b>	0.0	•	\$3,758
Ohio Valley General	25	<u></u>	4.4	4.0	<u></u>	8.0	•	\$7,815
Punxsutawney Area	13	<u></u>	5.6	0.0	<u></u>	7.7	•	\$5,033
Saint Vincent Health	86	<u></u>	4.0	12.8		4.7	•	\$16,439
Sewickley Valley	39	<b>⊙</b>	4.0	2.6	<b>⊙</b>	2.6	<b>⊙</b>	\$7,514
Sharon Regional	44	<u></u>	4.6	0.0	<b>⊙</b>	4.7	•	\$9,353
Somerset Center Health	35	<u></u>	4.9	2.9	<b>⊙</b>	5.7	•	\$7,066
St Clair Memorial	73	<b>⊙</b>	4.8	1.4	<b>⊙</b>	5.5	<b>⊙</b>	\$9,813
Titusville Area	12	<u></u>	4.0	0.0	·	0.0	·	\$4,537
Tyrone	8	<u></u>	4.5	12.5	<b>⊙</b>	0.0	•	\$6,215
Uniontown	50	<b>⊙</b>	5.5	2.0	<b>O</b>	12.2		\$6,757
United Community	18	<b>⊙</b>	4.0	11.1	<b>⊙</b>	0.0	<b>⊙</b>	\$7,021
UPMC Bedford	19	<b>⊙</b>	3.1	10.5	<b>O</b>	0.0	•	\$3,973
UPMC Braddock	33	•	4.2	0.0	•	3.0	•	\$7,652
UPMC Horizon	55	<b>⊙</b>	4.4	5.5	<b>O</b>	5.5	<b>⊙</b>	\$6,379
UPMC McKeesport	54	•	4.9	5.6	•	1.9	•	\$12,313
UPMC Northwest	31	•	4.4	0.0	•	3.2	•	\$6,422
UPMC Passavant	74	<b>O</b>	4.5	5.6	<b>O</b>	4.2	<b>⊙</b>	\$12,082
UPMC Presby Shadyside	213	•	4.1	5.7	•	5.2	•	\$20,300
UPMC South Side	23	•	5.0	0.0	•	4.3	•	\$10,756
UPMC St Margaret	68	•	4.0	6.0	•	0.0	•	\$12,214
Warren General	28	•	5.1	0.0	•	10.7	•	\$8,803
Washington	58	•	3.8	8.8	•	0.0	•	\$8,026
Western PA Hosp/Forbes	70	•	5.0	4.3	•	4.3	•	\$9,858
Western Pennsylvania	59	•	3.7	3.4	•	3.4	•	\$11,744
Westmoreland Regional	67	•	4.0	6.0	•	4.5	•	\$6,858
Windber	28	•	3.4	14.3	•	0.0	•	\$6,140
Western Pennsylvania	2,839		4.3	4.4		4.2		\$9,240
TOTAL: Statewide	7,664		4.3	5.0		5.0		\$14,513

Significantly higher than expected.

 $\odot$ Not significantly different than expected.

0 Significantly lower than expected.

Not reported. Had fewer than five cases evaluated.



### **Blood Clot in Lung**

#### **Outlier Cases**

								1
		Mortality	Length	Short Length of Stay		Long Len	gth of Stay	Average
Hospital	Cases	Rating	of Stay	%	Rating	%	Rating	Charge
Aliquippa Community	3	NR	NR	NR	NR	NR	NR	NR
Allegheny General	98	<u> </u>	5.7	10.6	•	2.1	•	\$23,033
Alle-Kiski	52	<u> </u>	6.1	1.9	•	9.6	•	\$16,538
Altoona Regional	41	<u> </u>	6.0	5.1	<b>O</b>	7.7	<b>⊙</b>	\$14,294
Armstrong County Memorial	22	<u> </u>	5.7	0.0	<b>O</b>	9.1	<b>⊙</b>	\$11,221
Bon Secours	15	•	6.9	7.1	<b>O</b>	14.3	<b>⊙</b>	\$12,796
Bradford Regional	8	<u> </u>	6.1	14.3	<b>O</b>	0.0	<b>⊙</b>	\$11,432
Brookville	32	<u></u>	5.0	9.4	<u></u>	3.1	<b>⊙</b>	\$8,312
Butler Memorial	33	•	5.4	0.0	<b>O</b>	3.1	<b>⊙</b>	\$13,680
Canonsburg General	9	<u></u>	4.4	12.5	<b>O</b>	0.0	<b>⊙</b>	\$12,072
Charles Cole Memorial	17	<u></u>	5.5	0.0	<b>O</b>	0.0	<b>⊙</b>	\$9,761
Clarion	13	•	4.5	0.0	<b>O</b>	0.0	•	\$7,376
Clearfield	7	<u></u>	7.0	0.0	<b>⊙</b>	0.0	<b>⊙</b>	\$14,279
Conemaugh Valley Memorial	61	<u></u>	6.1	3.4	<b>O</b>	8.6	<b>⊙</b>	\$16,127
Corry Memorial	3	NR	NR	NR	NR	NR	NR	NR
DuBois Regional	20	<u></u>	4.6	0.0	<b>O</b>	0.0	<b>⊙</b>	\$14,608
Elk Regional	11	<u></u>	3.8	20.0	<b>⊙</b>	0.0	<u></u>	\$10,243
Ellwood City	18	<u></u>	6.0	0.0	•	0.0	<b>⊙</b>	\$8,850
Frick	12	·	6.5	0.0	•	8.3	<b>⊙</b>	\$11,553
Greene County Memorial	7	<b>⊙</b>	6.4	0.0	<b>⊙</b>	0.0	<b>⊙</b>	\$9,561
Hamot	76	<u></u>	6.9	1.3	<b>⊙</b>	10.5	<u></u>	\$23,281
Highlands	9	•	4.6	0.0	•	0.0	<b>⊙</b>	\$6,123
Indiana Regional	52	<u></u>	5.2	0.0	<b>⊙</b>	6.0	<u></u>	\$12,044
Jameson Memorial	51	•	6.0	6.3	•	2.1	<b>⊙</b>	\$11,729
Jefferson Regional	43	•	6.6	2.4	<b>⊙</b>	9.5	<b>⊙</b>	\$11,682
Kane Community	6	•	3.7	16.7	<b>⊙</b>	0.0	<b>⊙</b>	\$9,623
Latrobe Area	44	•	4.4	2.3	•	2.3	<b>⊙</b>	\$11,095
Magee-Womens	10	•	4.3	10.0	<b>⊙</b>	0.0	<b>⊙</b>	\$16,162
Meadville	43	•	7.1	2.3	•	14.0	•	\$11,389
Medical Center Beaver	67	•	6.4	4.7	•	1.6	•	\$13,088
Mercy Jeannette	24	•	5.7	4.3	•	4.3	•	\$11,253
Mercy Pittsburgh	41	•	6.6	0.0	•	10.0	•	\$23,866
Meyersdale Community	2	NR	NR	NR	NR	NR	NR	NR

- Significantly higher than expected.
- $\odot$ Not significantly different than expected.
- 0 Significantly lower than expected.
- Not reported. Had fewer than five cases evaluated.



### **Blood Clot in Lung**

#### **Outlier Cases**

Hospital Hospital Hospital Hospital Hospital Hospital Hospital (Cases Rating)   Hospital H			ound oudd					1	
Hospital         Cases         Rating         of Stay         %         Rating         %         Rating         Charge           Millcreek Community         6         ○         5.8         0.0         ○         0.0         ○         \$12,695           Miners         16         ○         4.4         6.7         ○         0.0         ○         \$12,695           Monongahela Valley         18         ○         6.7         0.0         ○         11.1         ○         \$17,597           Nason         11         ○         4.7         0.0         ○         0.0         ○         \$17,597           Nason         11         ○         4.7         0.0         ○         0.0         ○         \$17,597           Nason         11         ○         6.5         0.0         ○         5.9         ○         \$16,921           Punxsutawney Area         3         NR         NR         NR         NR         NR         NR         NR           Saint Vincent Health         51         ○         6.6         4.0         ○         10.0         ○         \$13,308           Sewickley Valley         35         ○         5.6			Mortality	Lenath	Short Len	Short Length of Stay		gth of Stay	Average
Miners         16         ○         4.4         6.7         ○         0.0         ○         \$12,695           Monongahela Valley         18         ○         6.7         0.0         ○         11.1         ○         \$17,597           Nason         11         ○         4.7         0.0         ○         0.0         ○         \$85,522           Ohio Valley General         18         ○         6.5         0.0         ○         5.9         ○         \$16,921           Punxuttawney Area         3         NR	Hospital	Cases			%	Rating	%	Rating	
Monongahela Valley         18         ○         6.7         0.0         ○         11.1         ○         \$17,597           Nason         11         ○         4.7         0.0         ○         0.0         ○         \$8,522           Ohio Valley General         18         ○         6.5         0.0         ○         5.9         ○         \$16,921           Purssulawney Area         3         NR	Millcreek Community	6	<b>⊙</b>	5.8	0.0	•	0.0	<b>⊙</b>	\$18,221
Nason         11         ○         4.7         0.0         ○         0.0         ○         \$8,522           Ohio Valley General         18         ○         6.5         0.0         ○         5.9         ○         \$16,921           Punxsutawney Area         3         NR         N	Miners	16	·	4.4	6.7	•	0.0	<b>⊙</b>	\$12,695
Ohio Valley General         18         ○         6.5         0.0         ○         5.9         ○         \$16,921           Purxsutawney Area         3         NR	Monongahela Valley	18	<b>O</b>	6.7	0.0	<b>⊙</b>	11.1	<b>O</b>	\$17,597
Punxutawney Area         3         NR         14         2         14	Nason	11	<b>⊙</b>	4.7	0.0	<b>⊙</b>	0.0	<b>⊙</b>	\$8,522
Saint Vincent Health         51         ○         6.6         4.0         ○         10.0         ○         \$31,088           Sewickley Valley         35         ○         5.6         8.8         ○         2.9         ○         \$11,870           Sharon Regional         29         ○         4.9         7.4         ○         3.7         ○         \$13,367           Somerset Center Health         17         ●         6.5         0.0         ○         13.3         ○         \$13,048           St Clair Memorial         56         ○         5.6         3.6         ○         3.6         ○         \$17,032           Titusville Area         14         ○         4.6         7.1         ○         0.0         ○         \$9,135           Tyrone         6         ○         6.1         0.0         ○         16.7         ○         \$12,341           Uniontown         36         ●         5.9         0.0         ○         0.0         ○         \$8,090           United Community         10         ○         5.5         0.0         ○         0.0         ○         \$12,406           UPMC Bedford         7         ○	Ohio Valley General	18	•	6.5	0.0	<b>O</b>	5.9	•	\$16,921
Sewickley Valley         35         O         5.6         8.8         O         2.9         O         \$11,870           Sharon Regional         29         O         4.9         7.4         O         3.7         O         \$13,367           Somerset Center Health         17         O         6.5         0.0         O         13.3         O         \$13,048           St Clair Memorial         56         O         5.6         3.6         O         3.6         O         \$17,032           Titusville Area         14         O         4.6         7.1         O         0.0         O         \$9,135           Tyrone         6         O         6.1         0.0         O         16.7         O         \$12,341           Unintown         36         5.9         0.0         O         0.0         \$8,090           United Community         10         5.5         0.0         O         0.0         \$12,406           UPMC Bedford         7         0         4.2         0.0         O         0.0         \$15,120           UPMC Braddock         14         O         5.1         7.1         O         0.0         \$17,677	Punxsutawney Area	3	NR	NR	NR	NR	NR	NR	NR
Sharon Regional         29         ○         4.9         7.4         ○         3.7         ○         \$13,367           Somerset Center Health         17         ●         6.5         0.0         ○         13.3         ○         \$13,048           St Clair Memorial         56         ○         5.6         3.6         ○         3.6         ○         \$17,032           Titusville Area         14         ○         4.6         7.1         ○         0.0         ○         \$9,135           Tyrone         6         ○         6.1         0.0         ○         16.7         ○         \$12,341           Unintotom         36         ●         5.9         0.0         ○         0.0         ○         \$8,090           United Community         10         ○         5.5         0.0         ○         0.0         ○         \$8,090           UPMC Bedford         7         ○         4.2         0.0         ○         0.0         ○         \$12,406           UPMC Braddock         14         ○         5.1         7.1         ○         0.0         ○         \$15,120           UPMC Braddock         14         ○         5.1	Saint Vincent Health	51	•	6.6	4.0	<b>O</b>	10.0	•	\$31,088
Somerset Center Health         17         ● 6.5         0.0         ○ 13.3         ○ \$13,048           St Clair Memorial         56         ○ 5.6         3.6         ○ 3.6         ○ \$17,032           Titusville Area         14         ○ 4.6         7.1         ○ 0.0         ○ \$9,135           Tyrone         6         ○ 6.1         0.0         ○ 16.7         ○ \$12,341           Uniontown         36         ● 5.9         0.0         ○ 0.0         ○ \$8,090           United Community         10         ○ 5.5         0.0         ○ 0.0         ○ \$12,406           UPMC Bedford         7         ○ 4.2         0.0         ○ 0.0         ○ \$7,954           UPMC Braddock         14         ○ 5.1         7.1         ○ 0.0         ○ \$15,120           UPMC Horizon         21         ○ 4.5         10.0         ○ 0.0         ○ \$11,113           UPMC McKeesport         35         ○ 5.9         2.9         ○ \$17,677           UPMC Presby Shadyside         242         ○ 5.7         0.0         ○ 2.6         ○ \$10,260           UPMC Presby Shadyside         242         ○ 5.1         5.9         ○ 4.2         ○ \$31,589           UPMC St Margaret         83	Sewickley Valley	35	•	5.6	8.8	•	2.9	•	\$11,870
St Clair Memorial         56         ⊙         5.6         3.6         ⊙         \$17,032           Titusville Area         14         ⊙         4.6         7.1         ⊙         0.0         ⊙         \$9,135           Tyrone         6         ⊙         6.1         0.0         ⊙         16.7         ⊙         \$12,341           Uninotown         36         ⊙         5.9         0.0         ⊙         0.0         ⊙         \$8,090           Unided Community         10         ⊙         5.5         0.0         ⊙         0.0         ⊙         \$12,406           UPMC Bedford         7         ⊙         4.2         0.0         ⊙         0.0         ⊙         \$7,954           UPMC Braddock         14         ⊙         5.1         7.1         ⊙         0.0         ⊙         \$15,120           UPMC Horizon         21         ⊙         4.5         10.0         ⊙         0.0         ⊙         \$11,113           UPMC McKeesport         35         ⊙         5.9         2.9         ⊙         2.9         ⊙         \$17,677           UPMC Northwest         39         ⊙         5.7         0.0         ⊙	Sharon Regional	29	•	4.9	7.4	•	3.7	•	\$13,367
Titusville Area         14         ○         4.6         7.1         ○         0.0         ○         \$9,135           Tyrone         6         ○         6.1         0.0         ○         16.7         ○         \$12,341           Uniontown         36         ●         5.9         0.0         ○         0.0         ○         \$8,090           Unided Community         10         ○         5.5         0.0         ○         0.0         ○         \$12,406           UPMC Bedford         7         ○         4.2         0.0         ○         0.0         ○         \$7,954           UPMC Braddock         14         ○         5.1         7.1         ○         0.0         ○         \$15,120           UPMC Horizon         21         ○         4.5         10.0         ○         0.0         ○         \$17,677           UPMC McKeesport         35         ○         5.9         2.9         ○         2.9         ○         \$17,677           UPMC Northwest         39         ○         5.7         0.0         ○         2.6         ○         \$10,260           UPMC Presby Shadyside         242         ○         5.1	Somerset Center Health	17	•	6.5	0.0	<b>O</b>	13.3	•	\$13,048
Tyrone         6         ○         6.1         0.0         ○         16.7         ○         \$12,341           Uninotown         36         •         5.9         0.0         ○         0.0         ○         \$8,090           United Community         10         ○         5.5         0.0         ○         0.0         ○         \$12,406           UPMC Bedford         7         ○         4.2         0.0         ○         0.0         ○         \$7,954           UPMC Braddock         14         ○         5.1         7.1         ○         0.0         ○         \$15,120           UPMC Horizon         21         ○         4.5         10.0         ○         0.0         ○         \$11,113           UPMC McKeesport         35         ○         5.9         2.9         ○         2.9         ○         \$17,677           UPMC Northwest         39         ○         5.7         0.0         ○         2.6         ○         \$10,260           UPMC Passavant         81         ○         5.6         5.1         ○         5.1         ○         \$20,660           UPMC Presby Shadyside         242         ○         5.1	St Clair Memorial	56	•	5.6	3.6	•	3.6	•	\$17,032
Uniontown         36         5.9         0.0         ⊙         0.0         ⊙         \$8,090           United Community         10         ⊙         5.5         0.0         ⊙         0.0         ⊙         \$12,406           UPMC Bedford         7         ⊙         4.2         0.0         ⊙         0.0         ⊙         \$7,954           UPMC Braddock         14         ⊙         5.1         7.1         ⊙         0.0         ⊙         \$15,120           UPMC Horizon         21         ⊙         4.5         10.0         ⊙         0.0         ⊙         \$11,113           UPMC McKeesport         35         ⊙         5.9         2.9         ⊙         2.9         ⊙         \$17,677           UPMC Northwest         39         ⊙         5.7         0.0         ⊙         2.6         ⊙         \$10,260           UPMC Passavant         81         ⊙         5.6         5.1         ⊙         5.1         ⊙         \$20,660           UPMC Presby Shadyside         242         ⊙         5.1         5.9         →         4.2         ⊙         \$31,589           UPMC South Side         14         ⊙         5.6         14.3<	Titusville Area	14	•	4.6	7.1	•	0.0	•	\$9,135
United Community         10         ○         5.5         0.0         ○         0.0         ○         \$12,406           UPMC Bedford         7         ○         4.2         0.0         ○         0.0         ○         \$7,954           UPMC Braddock         14         ○         5.1         7.1         ○         0.0         ○         \$15,120           UPMC Horizon         21         ○         4.5         10.0         ○         0.0         ○         \$11,113           UPMC McKeesport         35         ○         5.9         2.9         ○         2.9         ○         \$17,677           UPMC Northwest         39         ○         5.7         0.0         ○         2.6         ○         \$10,260           UPMC Passavant         81         ○         5.6         5.1         ○         5.1         ○         \$20,660           UPMC Presby Shadyside         242         ○         5.1         5.9         ○         4.2         ○         \$31,589           UPMC South Side         14         ○         5.6         14.3         ○         14.3         ○         \$19,173           UPMC St Margaret         83         ○         <	Tyrone	6	•	6.1	0.0	•	16.7	•	\$12,341
UPMC Bedford         7         ○         4.2         0.0         ○         0.0         ○         \$7,954           UPMC Braddock         14         ○         5.1         7.1         ○         0.0         ○         \$15,120           UPMC Horizon         21         ○         4.5         10.0         ○         0.0         ○         \$11,113           UPMC McKeesport         35         ○         5.9         2.9         ○         2.9         ○         \$17,677           UPMC Northwest         39         ○         5.7         0.0         ○         2.6         ○         \$10,260           UPMC Passavant         81         ○         5.6         5.1         ○         \$20,660           UPMC Presby Shadyside         242         ○         5.1         5.9         ○         4.2         ○         \$31,589           UPMC South Side         14         ○         5.6         14.3         ○         14.3         ○         \$19,173           UPMC St Margaret         83         ○         5.8         4.8         ○         2.4         ○         \$21,359           Warren General         14         ○         6.0         0.0         <	Uniontown	36		5.9	0.0	•	0.0	•	\$8,090
UPMC Braddock         14         ○         5.1         7.1         ○         0.0         ○         \$15,120           UPMC Horizon         21         ○         4.5         10.0         ○         0.0         ○         \$11,113           UPMC McKeesport         35         ○         5.9         2.9         ○         2.9         ○         \$17,677           UPMC Northwest         39         ○         5.7         0.0         ○         2.6         ○         \$10,260           UPMC Passavant         81         ○         5.6         5.1         ○         5.1         ○         \$20,660           UPMC Presby Shadyside         242         ○         5.1         5.9         ○         4.2         ○         \$31,589           UPMC South Side         14         ○         5.6         14.3         ○         14.3         ○         \$19,173           UPMC St Margaret         83         ○         5.8         4.8         ○         2.4         ○         \$21,359           Warren General         14         ○         6.0         0.0         ○         0.0         ○         \$17,959           Western PA Hosp/Forbes         50         ○	United Community	10	•	5.5	0.0	•	0.0	•	\$12,406
UPMC Horizon         21         ○         4.5         10.0         ○         0.0         ○         \$11,113           UPMC McKeesport         35         ○         5.9         2.9         ○         2.9         ○         \$17,677           UPMC Northwest         39         ○         5.7         0.0         ○         2.6         ○         \$10,260           UPMC Passavant         81         ○         5.6         5.1         ○         5.1         ○         \$20,660           UPMC Presby Shadyside         242         ○         5.1         5.9         ○         4.2         ○         \$31,589           UPMC South Side         14         ○         5.6         14.3         ○         14.3         ○         \$19,173           UPMC St Margaret         83         ○         5.8         4.8         ○         2.4         ○         \$21,359           Warren General         14         ○         6.0         0.0         ○         0.0         ○         \$17,959           Washington         42         ○         5.9         2.5         ○         5.0         ○         \$17,959           Western PA Hosp/Forbes         50         ○	UPMC Bedford	7	•	4.2	0.0	•	0.0	•	\$7,954
UPMC McKeesport         35         ⊙         5.9         2.9         ⊙         2.9         ⊙         \$17,677           UPMC Northwest         39         ⊙         5.7         0.0         ⊙         2.6         ⊙         \$10,260           UPMC Passavant         81         ⊙         5.6         5.1         ⊙         5.1         ⊙         \$20,660           UPMC Presby Shadyside         242         ⊙         5.1         5.9         ⊙         4.2         ⊙         \$31,589           UPMC South Side         14         ⊙         5.6         14.3         ⊙         14.3         ⊙         \$19,173           UPMC St Margaret         83         ⊙         5.8         4.8         ⊙         2.4         ⊙         \$21,359           Warren General         14         ⊙         6.0         0.0         ⊙         0.0         ⊙         \$19,599           Washington         42         ⊙         5.9         2.5         ⊙         5.0         ⊙         \$17,959           Western PA Hosp/Forbes         50         ⊙         5.8         6.3         ⊙         2.1         ⊙         \$16,686           Western Pennsylvania         59         ⊙<	UPMC Braddock	14	•	5.1	7.1	•	0.0	•	\$15,120
UPMC Northwest         39         ⊙         5.7         0.0         ⊙         2.6         ⊙         \$10,260           UPMC Passavant         81         ⊙         5.6         5.1         ⊙         5.1         ⊙         \$20,660           UPMC Presby Shadyside         242         ⊙         5.1         5.9         ⊙         4.2         ⊙         \$31,589           UPMC South Side         14         ⊙         5.6         14.3         ⊙         14.3         ⊙         \$19,173           UPMC St Margaret         83         ⊙         5.8         4.8         ⊙         2.4         ⊙         \$21,359           Warren General         14         ⊙         6.0         0.0         ⊙         0.0         ⊙         \$19,599           Washington         42         ⊙         5.9         2.5         ⊙         5.0         ⊙         \$17,959           Western PA Hosp/Forbes         50         ⊙         5.8         6.3         ⊙         2.1         ⊙         \$16,686           Western Pennsylvania         59         ⊙         5.1         3.4         ⊙         5.1         ⊙         \$23,272           Westmoreland Regional         44	UPMC Horizon	21	•	4.5	10.0	•	0.0	•	\$11,113
UPMC Passavant         81         ⊙         5.6         5.1         ⊙         \$20,660           UPMC Presby Shadyside         242         ⊙         5.1         5.9         ⊙         4.2         ⊙         \$31,589           UPMC South Side         14         ⊙         5.6         14.3         ⊙         14.3         ⊙         \$19,173           UPMC St Margaret         83         ⊙         5.8         4.8         ⊙         2.4         ⊙         \$21,359           Warren General         14         ⊙         6.0         0.0         ⊙         0.0         ⊙         \$19,599           Washington         42         ⊙         5.9         2.5         ⊙         5.0         ⊙         \$17,959           Western PA Hosp/Forbes         50         ⊙         5.8         6.3         ⊙         2.1         ⊙         \$16,686           Western Pennsylvania         59         ⊙         5.1         3.4         ⊙         5.1         ⊙         \$23,272           Westmoreland Regional         44         ⊙         5.0         4.7         ⊙         0.0         ⊙         \$13,695           Windber         18         ⊙         4.7         5.6	UPMC McKeesport	35	•	5.9	2.9	•	2.9	•	\$17,677
UPMC Presby Shadyside         242         ⊙         5.1         5.9         ⊙         4.2         ⊙         \$31,589           UPMC South Side         14         ⊙         5.6         14.3         ⊙         14.3         ⊙         \$19,173           UPMC St Margaret         83         ⊙         5.8         4.8         ⊙         2.4         ⊙         \$21,359           Warren General         14         ⊙         6.0         0.0         ⊙         0.0         ⊙         \$19,599           Washington         42         ⊙         5.9         2.5         ⊙         5.0         ⊙         \$17,959           Western PA Hosp/Forbes         50         ⊙         5.8         6.3         ⊙         2.1         ⊙         \$16,686           Western Pennsylvania         59         ⊙         5.1         3.4         ⊙         5.1         ⊙         \$23,272           Westmoreland Regional         44         ⊙         5.0         4.7         ⊙         0.0         ⊙         \$13,695           Windber         18         ⊙         4.7         5.6         ⊙         0.0         ⊙         \$13,091           Western Pennsylvania         2,078	UPMC Northwest	39	•	5.7	0.0	•	2.6	•	\$10,260
UPMC South Side         14         ⊙         5.6         14.3         ⊙         14.3         ⊙         \$19,173           UPMC St Margaret         83         ⊙         5.8         4.8         ⊙         2.4         ⊙         \$21,359           Warren General         14         ⊙         6.0         0.0         ⊙         0.0         ⊙         \$19,599           Washington         42         ⊙         5.9         2.5         ⊙         5.0         ⊙         \$17,959           Western PA Hosp/Forbes         50         ⊙         5.8         6.3         ⊙         2.1         ⊙         \$16,686           Western Pennsylvania         59         ⊙         5.1         3.4         ⊙         5.1         ⊙         \$23,272           Westmoreland Regional         44         ⊙         5.0         4.7         ⊙         0.0         ⊙         \$13,695           Windber         18         ⊙         4.7         5.6         ⊙         0.0         ⊙         \$13,091           Western Pennsylvania         2,078         5.7         4.4         4.6         \$17,462	UPMC Passavant	81	•	5.6	5.1	•	5.1	•	\$20,660
UPMC St Margaret       83       ⊙       5.8       4.8       ⊙       2.4       ⊙       \$21,359         Warren General       14       ⊙       6.0       0.0       ⊙       0.0       ⊙       \$19,599         Washington       42       ⊙       5.9       2.5       ⊙       5.0       ⊙       \$17,959         Western PA Hosp/Forbes       50       ⊙       5.8       6.3       ⊙       2.1       ⊙       \$16,686         Western Pennsylvania       59       ⊙       5.1       3.4       ⊙       5.1       ⊙       \$23,272         Westmoreland Regional       44       ⊙       5.0       4.7       ⊙       0.0       ⊙       \$13,695         Windber       18       ⊙       4.7       5.6       ⊙       0.0       ⊙       \$13,091         Western Pennsylvania       2,078       5.7       4.4       4.6       \$17,462	UPMC Presby Shadyside	242	•	5.1	5.9	•	4.2	•	\$31,589
Warren General       14       ⊙       6.0       0.0       ⊙       0.0       ⊙       \$19,599         Washington       42       ⊙       5.9       2.5       ⊙       5.0       ⊙       \$17,959         Western PA Hosp/Forbes       50       ⊙       5.8       6.3       ⊙       2.1       ⊙       \$16,686         Western Pennsylvania       59       ⊙       5.1       3.4       ⊙       5.1       ⊙       \$23,272         Westmoreland Regional       44       ⊙       5.0       4.7       ⊙       0.0       ⊙       \$13,695         Windber       18       ⊙       4.7       5.6       ⊙       0.0       ⊙       \$13,091         Western Pennsylvania       2,078       5.7       4.4       4.6       \$17,462	UPMC South Side	14	•	5.6	14.3	•	14.3	•	\$19,173
Washington       42       ⊙       5.9       2.5       ⊙       5.0       ⊙       \$17,959         Western PA Hosp/Forbes       50       ⊙       5.8       6.3       ⊙       2.1       ⊙       \$16,686         Western Pennsylvania       59       ⊙       5.1       3.4       ⊙       5.1       ⊙       \$23,272         Westmoreland Regional       44       ⊙       5.0       4.7       ⊙       0.0       ⊙       \$13,695         Windber       18       ⊙       4.7       5.6       ⊙       0.0       ⊙       \$13,091         Western Pennsylvania       2,078       5.7       4.4       4.6       \$17,462	UPMC St Margaret	83	•	5.8	4.8	<b>O</b>	2.4	<b>O</b>	\$21,359
Western PA Hosp/Forbes         50         ⊙         5.8         6.3         ⊙         2.1         ⊙         \$16,686           Western Pennsylvania         59         ⊙         5.1         3.4         ⊙         5.1         ⊙         \$23,272           Westmoreland Regional         44         ⊙         5.0         4.7         ⊙         0.0         ⊙         \$13,695           Windber         18         ⊙         4.7         5.6         ⊙         0.0         ⊙         \$13,091           Western Pennsylvania         2,078         5.7         4.4         4.6         \$17,462	Warren General	14	•	6.0	0.0	•	0.0	•	\$19,599
Western Pennsylvania         59         ⊙         5.1         3.4         ⊙         5.1         ⊙         \$23,272           Westmoreland Regional         44         ⊙         5.0         4.7         ⊙         0.0         ⊙         \$13,695           Windber         18         ⊙         4.7         5.6         ⊙         0.0         ⊙         \$13,091           Western Pennsylvania         2,078         5.7         4.4         4.6         \$17,462	Washington	42	•	5.9	2.5	<b>O</b>	5.0	<b>O</b>	\$17,959
Westmoreland Regional         44         ⊙         5.0         4.7         ⊙         0.0         ⊙         \$13,695           Windber         18         ⊙         4.7         5.6         ⊙         0.0         ⊙         \$13,091           Western Pennsylvania         2,078         5.7         4.4         4.6         \$17,462	Western PA Hosp/Forbes	50	•	5.8	6.3	<b>O</b>	2.1	<b>O</b>	\$16,686
Windber       18       ⊙       4.7       5.6       ⊙       0.0       ⊙       \$13,091         Western Pennsylvania       2,078       5.7       4.4       4.6       \$17,462	Western Pennsylvania	59	•	5.1	3.4	<b>O</b>	5.1	<b>O</b>	\$23,272
Western Pennsylvania         2,078         5.7         4.4         4.6         \$17,462	Westmoreland Regional	44	•	5.0	4.7	<b>O</b>	0.0	<b>O</b>	\$13,695
	Windber	18	•	4.7	5.6	•	0.0	•	\$13,091
TOTAL: Statewide 5,783 5.6 5.0 5.0 \$24,497	Western Pennsylvania	2,078		5.7	4.4		4.6		\$17,462
	TOTAL: Statewide	5,783		5.6	5.0		5.0		\$24,497

Significantly higher than expected.

 $<sup>\</sup>odot$ Not significantly different than expected.

<sup>0</sup> Significantly lower than expected.

Not reported. Had fewer than five cases evaluated.



### **Chronic Obstructive Pulmonary Disease (COPD)**

					Outlier	Cases		Readmi		
		Martality	Laundh	Short Len	igth of Stay	Long Len	gth of Stay	For A	For	Averen
Hospital	Cases	Mortality Rating	Length of Stay	%	Rating	%	Rating	For Any Reason	Complication or Infection	Average Charge
Aliquippa Community	39	<b>⊙</b>	4.9	0.0	<b>⊙</b>	7.9	<b>⊙</b>	<b>⊙</b>		\$10,054
Allegheny General	280	<u></u>	4.5	7.9	•	5.8	<u></u>	<b>⊙</b>	<b>O</b>	\$16,185
Alle-Kiski	199	<b>⊙</b>	4.3	5.1	<b>⊙</b>	3.0	<b>⊙</b>	•	0	\$10,661
Altoona Regional	219	<b>⊙</b>	4.3	6.1	<b>⊙</b>	3.7	<u></u>	<b>⊙</b>	<b>O</b>	\$10,378
Armstrong County Memorial	109	•	5.2	5.7	<b>⊙</b>	7.5	•	•	<b>O</b>	\$7,259
Bon Secours	102	•	5.0	2.0	•	8.0	•	•	<b>O</b>	\$8,776
Bradford Regional	114	•	4.9	2.7	•	1.8	•	•	<b>O</b>	\$8,813
Brookville	90	•	4.0	5.6	<b>⊙</b>	2.2	<b>O</b>	•	<b>O</b>	\$5,573
Butler Memorial	215	•	4.0	3.3	•	1.9	0	•	•	\$7,990
Canonsburg General	156	•	4.3	4.7	•	4.0	•	•		\$11,702
Charles Cole Memorial	114	•	4.2	7.2	<b>⊙</b>	3.6	•	•	<b>O</b>	\$6,397
Clarion	101	•	3.8	3.0	•	1.0	•	•	<b>O</b>	\$5,865
Clearfield	104	•	4.5	5.8	•	3.9	•	•	•	\$8,015
Conemaugh Valley Memorial	270	<b>⊙</b>	4.2	5.2	<b>⊙</b>	1.9	0	•	<b>⊙</b>	\$10,831
Corry Memorial	57	<b>⊙</b>	3.6	3.5	<b>⊙</b>	0.0	<b>⊙</b>	•	<b>⊙</b>	\$6,471
DuBois Regional	188	•	3.6	11.2	•	0.5	0	•	•	\$8,826
Elk Regional	110	<b>⊙</b>	4.3	2.8	<b>⊙</b>	1.9	<b>⊙</b>	•	<b>⊙</b>	\$7,308
Ellwood City	103	<b>⊙</b>	4.8	3.9	<u></u>	1.0	0	•	<b>⊙</b>	\$6,882
Frick	192	•	4.7	1.6	0	1.6	0	•	0	\$9,370
Greene County Memorial	95	<b>⊙</b>	3.6	6.3	<b>⊙</b>	0.0	0	•	<b>⊙</b>	\$6,603
Hamot	211	•	4.0	10.0	•	1.0	0	0	<b>O</b>	\$14,959
Highlands	93	•	4.0	6.6	•	1.1	•	•	•	\$5,409
Indiana Regional	277	•	4.1	6.2	<b>⊙</b>	1.5	0	•	<b>O</b>	\$8,705
Jameson Memorial	287	•	4.2	3.8	•	2.8	•	•	<b>O</b>	\$7,328
Jefferson Regional	577	•	5.1	4.4	•	7.7	•	•	•	\$8,914
Kane Community	75	•	4.1	1.4	•	2.7	•	•	<b>O</b>	\$7,719
Latrobe Area	294	<b>⊙</b>	4.7	3.1	<u></u>	4.2	<b>⊙</b>	•	<b>⊙</b>	\$10,308
Magee-Womens	3	NR	NR	NR	NR	NR	NR	NR	NR	NR
Meadville	192	<b>⊙</b>	5.3	3.1	<b>⊙</b>	6.8	<b>O</b>	•	<b>O</b>	\$7,715
Medical Center Beaver	359	•	5.3	3.1	•	9.9	•	•	•	\$9,998
Mercy Jeannette	115	•	4.2	3.5	<u> </u>	4.4	<u>•</u>	•	·	\$8,059
Mercy Pittsburgh	361	<b>⊙</b>	4.3	7.5	•	5.6	<b>O</b>	•	<b>O</b>	\$14,866
Meyersdale Community	21	•	4.0	0.0	•	4.8	•	•	<b>O</b>	\$6,223

Significantly higher than expected.

Not significantly different than expected.

Significantly lower than expected.

NR Not reported. Had fewer than five cases evaluated.



### **Chronic Obstructive Pulmonary Disease (COPD)**

					Outlier	Cases	Readmi			
		Mortality	Length	Short Len	igth of Stay	Long Len	gth of Stay	For Any	For Complication	Avorogo
Hospital	Cases	Rating	of Stay	%	Rating	%	Rating	Reason	or Infection	Average Charge
Millcreek Community	101	<u></u>	4.7	4.0	<u></u>	6.1	<u></u>	·	•	\$10,060
Miners	75	<u></u>	3.6	8.0	<b>⊙</b>	1.3	<b>⊙</b>	0	0	\$7,250
Monongahela Valley	274	<u></u>	4.9	2.2	0	4.8	<b>⊙</b>	·	•	\$11,058
Nason	45	<u></u>	3.9	2.3	·	2.3	<b>⊙</b>	·	•	\$5,137
Ohio Valley General	113	<u></u>	4.8	0.9	0	4.5	<u></u>	0	•	\$9,146
Punxsutawney Area	70	<b>⊙</b>	4.4	1.4	<b>⊙</b>	1.4	<b>⊙</b>	•	0	\$5,496
Saint Vincent Health	224	<u></u>	4.4	6.3	<b>⊙</b>	4.5	<b>⊙</b>	0	0	\$18,800
Sewickley Valley	207	<u></u>	4.4	3.4	<b>⊙</b>	1.5	0	•	0	\$8,873
Sharon Regional	178	<b>⊙</b>	4.3	2.3	<b>⊙</b>	2.8	<b>⊙</b>	•	0	\$8,593
Somerset Center Health	125	<u></u>	4.4	12.1		6.5	<b>⊙</b>	0	•	\$8,066
St Clair Memorial	261	<u> </u>	4.7	5.1	<b>⊙</b>	4.3	<b>O</b>	0	<u></u>	\$11,459
Titusville Area	111	•	4.3	9.9		3.6	•	•	0	\$5,877
Tyrone	69	<b>⊙</b>	4.1	4.3	<b>⊙</b>	0.0	<b>⊙</b>	•	0	\$6,909
Uniontown	361	<u> </u>	5.4	2.5	0	9.7	•	0	•	\$8,174
United Community	108	•	4.3	2.9	•	2.9	<b>⊙</b>	•	0	\$9,380
UPMC Bedford	49	<b>⊙</b>	3.0	25.0		0.0	<b>O</b>	•	0	\$5,718
UPMC Braddock	197	<u> </u>	4.3	6.1	<b>⊙</b>	2.0	<b>O</b>	0	0	\$11,237
UPMC Horizon	190	•	4.2	7.9	<b>⊙</b>	1.1	0	•	0	\$8,922
UPMC McKeesport	239	•	5.3	2.5	•	8.4		•	0	\$12,252
UPMC Northwest	251	<u> </u>	4.0	4.0	<b>⊙</b>	2.4	<b>O</b>	•	0	\$6,178
UPMC Passavant	351	<u></u>	5.2	3.4	<b>⊙</b>	7.2	<b>⊙</b>	•	0	\$14,710
UPMC Presby Shadyside	503	<b>⊙</b>	4.1	7.4		3.2	<b>O</b>	•	0	\$20,287
UPMC South Side	135	<u></u>	4.6	4.5	·	3.7	<b>⊙</b>	•	0	\$13,665
UPMC St Margaret	305	<u></u>	4.6	4.3	<b>⊙</b>	3.3	<b>⊙</b>	•	0	\$15,689
Warren General	71	<b>⊙</b>	5.0	4.3	<b>O</b>	7.2	<b>O</b>	•	•	\$11,408
Washington	412	<u></u>	4.9	4.2	<b>⊙</b>	7.4	•	•	•	\$10,205
Western PA Hosp/Forbes	273	•	4.9	3.3	<b>⊙</b>	5.5	•	•	•	\$13,067
Western Pennsylvania	255	•	4.4	4.7	•	2.0	0	•	•	\$14,172
Westmoreland Regional	380	•	4.6	4.8	•	4.5	<b>⊙</b>	•	•	\$9,589
Windber	57	•	3.2	3.6	•	1.8	<b>⊙</b>	0	•	\$8,541
Western Pennsylvania	11,971		4.5	4.8		4.3				\$10,615
TOTAL: Statewide	30,397		4.5	5.0		5.0				\$18,134

Significantly higher than expected.

<sup>•</sup> Not significantly different than expected.

Significantly lower than expected.

NR Not reported. Had fewer than five cases evaluated.



### **Congestive Heart Failure (CHF)**

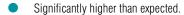
					Outlier	Cases	Readmission Rating		1	
		Mantalita		Short Ler	igth of Stay	Long Ler	igth of Stay	Fa.: A	For	A
Hospital	Cases	Mortality Rating	Length of Stay	%	Rating	%	Rating	For Any Reason	Complication or Infection	Average Charge
Aliquippa Community	112	<b>⊙</b>	6.0	0.9	0	6.5	<b>⊙</b>	•	•	\$12,176
Allegheny General	522	<b>⊙</b>	4.7	8.4		3.5	•	•	•	\$17,465
Alle-Kiski	752	·	4.6	6.5	·	2.5	0	•	•	\$13,297
Altoona Regional	458	•	4.6	7.4	•	2.1	0	0	0	\$12,210
Armstrong County Memorial	212	<b>⊙</b>	5.3	2.5	<b>⊙</b>	4.9	<b>⊙</b>	0	•	\$8,141
Bon Secours	204	·	5.0	1.5	0	4.1	<b>⊙</b>	•	•	\$9,964
Bradford Regional	136	•	4.6	5.3	•	1.5	•	•	0	\$9,808
Brookville	120	•	3.9	6.1	•	0.0	0	•	•	\$6,561
Butler Memorial	487	•	4.7	4.0	•	3.0	0	•	0	\$10,855
Canonsburg General	201	<u> </u>	5.1	4.6	•	4.1	<u> </u>	0	<b>O</b>	\$16,119
Charles Cole Memorial	118	•	4.9	5.4	•	4.5	•	•	<b>O</b>	\$8,524
Clarion	101		4.1	5.5	•	0.0	0	•	0	\$7,709
Clearfield	224	•	5.3	2.3	•	4.1	•	•	0	\$10,487
Conemaugh Valley Memorial	624	•	5.0	4.0	•	3.8	•	•	0	\$12,581
Corry Memorial	74	•	3.8	5.6	•	0.0	0	•	0	\$7,153
DuBois Regional	223	•	4.1	6.0	•	3.2	•	•	0	\$11,182
Elk Regional	219	•	3.6	18.4	•	0.5	0	•	0	\$8,066
Ellwood City	146	•	4.7	1.4	•	0.7	0	•	0	\$6,845
Frick	341	<u> </u>	4.6	3.3	•	1.5	0	•	<b>O</b>	\$9,223
Greene County Memorial	171	•	4.0	3.6	•	0.0	0	•	0	\$7,647
Hamot	507	•	4.6	8.6		2.7	0	0	0	\$16,894
Highlands	100	•	4.0	9.4	•	0.0	0	0	0	\$6,860
Indiana Regional	371	<u> </u>	4.6	5.6	•	1.7	0	•	•	\$10,601
Jameson Memorial	449	•	4.6	10.3		3.9	•	•		\$9,151
Jefferson Regional	747	•	5.2	4.9	•	4.5	•	•	<b>O</b>	\$10,408
Kane Community	88	•	4.8	1.1	•	0.0	0	•	<b>O</b>	\$9,363
Latrobe Area	472	•	4.4	5.5	•	2.2	0	•	•	\$10,654
Magee-Womens	3	NR	NR	NR	NR	NR	NR	NR	NR	NR
Meadville	197	•	5.6	2.6	•	5.8	•	0	0	\$9,903
Medical Center Beaver	674	•	5.6	2.8	0	8.3	•	•	<b>O</b>	\$11,962
Mercy Jeannette	313	•	5.2	4.0	•	5.6	•	•	<b>O</b>	\$11,246
Mercy Pittsburgh	571	•	5.5	5.0	•	8.6	•	•	<b>O</b>	\$18,656
Meyersdale Community	37	•	4.8	0.0	•	0.0	•	•	<b>O</b>	\$7,660
				·					-	

- Significantly higher than expected.
- $\odot$ Not significantly different than expected.
- 0 Significantly lower than expected.
- Not reported. Had fewer than five cases evaluated.



### **Congestive Heart Failure (CHF)**

					Outlier	Cases	Readmi			
		NA 1 - 1 - 1 -	1 11-	Short Len	gth of Stay	Long Ler	igth of Stay	F	For	
Hospital	Cases	Mortality Rating	Length of Stay	%	Rating	%	Rating	For Any Reason	Complication or Infection	Average Charge
Millcreek Community	112	<u> </u>	5.5	0.0	0	3.7	·	•	•	\$11,913
Miners	68	<b>⊙</b>	4.4	0.0	<b>⊙</b>	1.6	<b>⊙</b>	•	•	\$11,046
Monongahela Valley	559	<u></u>	5.1	1.1	0	3.5	<b>⊙</b>	•	•	\$13,689
Nason	77	<b>⊙</b>	4.3	5.4	•	4.1	<u></u>	•	0	\$7,009
Ohio Valley General	219	<b>⊙</b>	5.4	0.5	0	5.3	<b>⊙</b>	•	•	\$12,423
Punxsutawney Area	104	<u></u>	5.2	3.0	<b>⊙</b>	2.0	<u></u>	•	•	\$7,205
Saint Vincent Health	535	<b>⊙</b>	4.7	8.0		3.3	<u></u>	0	0	\$23,352
Sewickley Valley	313	<b>⊙</b>	4.9	3.7	•	3.0	•	•	0	\$10,164
Sharon Regional	255	<u></u>	5.5	1.6	0	6.8	<b>⊙</b>	•	•	\$12,664
Somerset Center Health	158	•	4.5	8.4	<u> </u>	1.9	<u> </u>	0	<b>O</b>	\$9,418
St Clair Memorial	592	<b>⊙</b>	5.7	2.5	0	7.4	•	•	0	\$14,124
Titusville Area	77	<b>⊙</b>	4.1	8.3	•	4.2	•	•	0	\$6,768
Tyrone	51	<b>O</b>	4.1	2.0	<u> </u>	0.0	<u> </u>	•	0	\$6,031
Uniontown	461	<b>⊙</b>	5.4	4.0	•	5.2	<b>⊙</b>	0	0	\$8,847
United Community	116	<b>⊙</b>	4.1	4.4	<b>⊙</b>	0.9	0	•	•	\$9,541
UPMC Bedford	101	•	3.4	7.4	<u> </u>	0.0	0	0	0	\$7,115
UPMC Braddock	257	<b>⊙</b>	5.4	2.4	•	3.2	•	•	0	\$16,488
UPMC Horizon	328	<b>⊙</b>	4.3	5.3	•	1.3	0	•	0	\$10,275
UPMC McKeesport	390	•	4.9	6.3	•	2.6	0	0	•	\$15,273
UPMC Northwest	241	<b>⊙</b>	4.5	6.9	•	3.0	<u></u>	•	0	\$7,938
UPMC Passavant	488	<b>⊙</b>	5.1	5.6	•	4.8	•	•	0	\$18,661
UPMC Presby Shadyside	1,496	•	5.3	3.5	0	6.0	<u> </u>	•	0	\$24,693
UPMC South Side	276	<b>O</b>	5.9	2.2	0	5.6	<u> </u>	•	0	\$19,227
UPMC St Margaret	620	0	4.7	4.1	•	4.1	•	•	0	\$16,844
Warren General	89	•	6.0	1.1	•	9.2	<u> </u>	•	<b>O</b>	\$11,642
Washington	523	•	5.0	4.9	•	3.7	<u> </u>	•	<b>O</b>	\$12,192
Western PA Hosp/Forbes	608	<b>⊙</b>	5.5	2.7	0	5.5	<b>⊙</b>	•	•	\$15,266
Western Pennsylvania	536	•	4.7	5.0	•	2.9	0	•	•	\$18,480
Westmoreland Regional	510	<b>O</b>	4.8	4.6	•	2.6	0	•	<b>O</b>	\$11,725
Windber	141	<b>O</b>	4.1	5.2	•	2.2	•	•	•	\$10,288
Western Pennsylvania	20,750		4.9	4.7		4.0				\$13,721
TOTAL: Statewide	55,029		5.0	5.0		5.0				\$22,795



<sup>•</sup> Not significantly different than expected.

Significantly lower than expected.

NR Not reported. Had fewer than five cases evaluated.



### **Diabetes with Amputation**

**Readmission Rating** 

Hospital	Cases	Mortality Rating	Length of Stay	For Any Reason	For Complication or Infection	Average Charge
Aliquippa Community	3	NR	NR	NR	NR	NR
Allegheny General	34	<b>⊙</b>	10.6	·	<b>⊙</b>	\$38,769
Alle-Kiski	15	<b>O</b>	6.3	·	<b>⊙</b>	\$16,481
Altoona Regional	7	•	9.3	•	•	\$30,843
Armstrong County Memorial	4	NR	NR	NR	NR	NR
Bon Secours	6	•	17.0	•	•	\$39,013
Bradford Regional	22	<b>⊙</b>	9.8	•	•	\$16,444
Brookville	1	NR	NR	NR	NR	NR
Butler Memorial	14	•	9.1	·	<b>O</b>	\$24,370
Canonsburg General	2	NR	NR	NR	NR	NR
Charles Cole Memorial	1	NR	NR	NR	NR	NR
Clarion	3	NR	NR	NR	NR	NR
Clearfield	4	NR	NR	NR	NR	NR
Conemaugh Valley Memorial	24	<b>⊙</b>	8.9	·	<b>⊙</b>	\$34,554
Corry Memorial	1	NR	NR	NR	NR	NR
DuBois Regional	3	NR	NR	NR	NR	NR
Elk Regional	7	<b>O</b>	5.7	·	<b>⊙</b>	\$10,830
Ellwood City	2	NR	NR	NR	NR	NR
Frick	8	•	8.8	•	•	\$16,572
Greene County Memorial	3	NR	NR	NR	NR	NR
Hamot	27	•	9.7	•	•	\$48,218
Highlands	4	NR	NR	NR	NR	NR
Indiana Regional	6	•	7.9	·	<b>O</b>	NR
Jameson Memorial	17	<b>⊙</b>	6.7	•	<b>⊙</b>	\$13,171
Jefferson Regional	39	<b>⊙</b>	10.2	•	•	\$21,456
Kane Community	1	NR	NR	NR	NR	NR
Latrobe Area	14	<b>⊙</b>	9.8	•	<b>⊙</b>	\$21,022
Magee-Womens	0	NR	NR	NR	NR	NR
Meadville	0	NR	NR	NR	NR	NR
Medical Center Beaver	7	•	11.0	·	•	\$19,023
Mercy Jeannette	6	•	14.8	•	•	\$21,437
Mercy Pittsburgh	16	•	8.6	•	•	\$31,378
Meyersdale Community	0	NR	NR	NR	NR	NR

Significantly higher than expected.

 $<sup>\</sup>odot$ Not significantly different than expected.

<sup>0</sup> Significantly lower than expected.

Not reported. Had fewer than five cases evaluated.

The mortality, length of stay and readmission figures account for varying illness levels among patients. See page 3.



### **Diabetes with Amputation**

**Readmission Rating** 

				IIGauiiii	SSIVII NAIIIIY	
Hospital	Cases	Mortality Rating	Length of Stay	For Any Reason	For Complication or Infection	Average Charge
Millcreek Community	3	NR	NR	NR	NR	NR
Miners	2	NR	NR	NR	NR	NR
Monongahela Valley	7	•	12.3	•	<b>O</b>	\$34,444
Nason	1	NR	NR	NR	NR	NR
Ohio Valley General	13	•	9.4	•	•	\$22,232
Punxsutawney Area	6	<b>O</b>	5.7	•	0	\$9,273
Saint Vincent Health	32	<b>⊙</b>	6.8	•	0	\$53,576
Sewickley Valley	15	<b>O</b>	6.8	•	0	\$16,382
Sharon Regional	11	<b>⊙</b>	10.6	•	<b>O</b>	\$23,387
Somerset Center Health	5	<b>⊙</b>	8.6	•	<b>⊙</b>	\$22,521
St Clair Memorial	28	<u></u>	10.7	•	0	\$28,636
Titusville Area	4	NR	NR	NR	NR	NR
Tyrone	0	NR	NR	NR	NR	NR
Uniontown	11	<b>O</b>	9.3	•	0	\$17,724
United Community	1	NR	NR	NR	NR	NR
UPMC Bedford	2	NR	NR	NR	NR	NR
UPMC Braddock	0	NR	NR	NR	NR	NR
UPMC Horizon	10	<u></u>	9.9	•	<b>O</b>	\$23,528
UPMC McKeesport	7	•	6.8	•	•	\$31,906
UPMC Northwest	10	<b>⊙</b>	8.9	•	<b>⊙</b>	\$14,577
UPMC Passavant	17	•	9.4	•	•	\$28,769
UPMC Presby Shadyside	40	•	9.6	•	<b>O</b>	\$57,359
UPMC South Side	5	<b>O</b>	6.4	<b>⊙</b>	<b>O</b>	\$26,983
UPMC St Margaret	32	<b>O</b>	9.9	•	<b>⊙</b>	\$40,108
Warren General	0	NR	NR	NR	NR	NR
Washington	9	•	13.1	•	<b>O</b>	\$28,193
Western PA Hosp/Forbes	6	<b>O</b>	7.6	•	<b>⊙</b>	\$16,391
Western Pennsylvania	16	•	11.3	•	•	\$51,403
Westmoreland Regional	12	0	7.7	•	<b>O</b>	\$13,658
Windber	0	NR	NR	NR	NR	NR
Western Pennsylvania	609		9.3			\$29,333
TOTAL: Statewide	2,113		10.0			\$54,426



 $<sup>\</sup>odot$ Not significantly different than expected.

<sup>0</sup> Significantly lower than expected.

Not reported. Had fewer than five cases evaluated.



### **Diabetes - Medical Management**

					Outlier	Cases	Readmission Rating		1	
		Mortality	Length	Short Lei	ngth of Stay	Long Len	gth of Stay	For Any	For Complication	Average
Hospital	Cases	Rating	of Stay	%	Rating	%	Rating	Reason	or Infection	Charge
Aliquippa Community	32	•	4.2	0.0	•	3.1	<b>⊙</b>	•	•	\$6,721
Allegheny General	206	<b>O</b>	3.6	4.9	•	4.9	<b>O</b>	•	•	\$13,927
Alle-Kiski	147	•	3.6	8.3	•	2.1	<b>O</b>	•	•	\$9,401
Altoona Regional	116	•	3.7	5.2	<b>O</b>	5.2	•	0	0	\$8,634
Armstrong County Memorial	56	<b>O</b>	3.9	1.8	<b>O</b>	1.8	<b>O</b>	•		\$6,546
Bon Secours	40	•	5.2	0.0	•	12.5		•	•	\$7,862
Bradford Regional	52	<b>O</b>	3.4	9.6	•	3.8	<b>O</b>	•	•	\$6,512
Brookville	26	<b>O</b>	3.6	7.7	<b>O</b>	0.0	<b>⊙</b>	•	<b>O</b>	\$4,536
Butler Memorial	119	•	3.4	1.7	•	0.8	0	•	•	\$7,295
Canonsburg General	65	•	4.1	3.1	<b>O</b>	7.8	•	•	<b>O</b>	\$10,573
Charles Cole Memorial	25	<b>O</b>	4.8	0.0	<b>O</b>	8.0	<b>⊙</b>	•	•	\$6,158
Clarion	47	•	3.1	8.9	•	4.4	<b>O</b>	•	•	\$4,808
Clearfield	45	•	3.2	2.2	•	0.0	<b>O</b>	•	•	\$5,945
Conemaugh Valley Memorial	137	<b>⊙</b>	3.6	4.4	<b>⊙</b>	3.7	<b>⊙</b>	<b>⊙</b>	•	\$8,990
Corry Memorial	15	<b>⊙</b>	2.9	6.7	•	0.0	<b>⊙</b>	•	•	\$5,164
DuBois Regional	56	<b>⊙</b>	2.7	8.9	<b>O</b>	0.0	<b>⊙</b>	<b>⊙</b>	0	\$8,621
Elk Regional	36	<b>⊙</b>	2.9	20.0	•	0.0	<b>⊙</b>	<b>⊙</b>	•	\$6,233
Ellwood City	18	<u></u>	3.7	5.6	<u></u>	0.0	<u></u>	<b>⊙</b>	•	\$5,863
Frick	60	•	3.4	5.1	•	1.7	<b>O</b>	•	•	\$6,342
Greene County Memorial	20	<b>⊙</b>	3.1	5.0	<b>O</b>	0.0	<b>⊙</b>	<b>⊙</b>	•	\$4,778
Hamot	153	<u></u>	4.1	7.8	<u></u>	5.2	<u></u>	<b>⊙</b>	•	\$13,705
Highlands	27	<b>⊙</b>	2.6	11.1	<b>O</b>	0.0	<b>⊙</b>	<b>⊙</b>	0	\$3,406
Indiana Regional	62	<u></u>	4.0	1.6	<u></u>	6.6	<u></u>	<b>⊙</b>		\$9,500
Jameson Memorial	95	<u></u>	3.5	6.3	<u></u>	3.2	<u></u>	<b>⊙</b>	•	\$6,715
Jefferson Regional	152	<b>⊙</b>	4.2	4.0	<b>O</b>	4.6	<b>⊙</b>	<b>⊙</b>	0	\$6,743
Kane Community	13	<b>⊙</b>	3.4	0.0	<b>⊙</b>	0.0	<u></u>	<b>⊙</b>	0	\$5,916
Latrobe Area	90	<b>⊙</b>	2.8	11.1	•	1.1	<b>⊙</b>	•	<b>O</b>	\$6,608
Magee-Womens	2	NR	NR	NR	NR	NR	NR	NR	NR	NR
Meadville	65	<b>⊙</b>	4.1	6.2	<b>⊙</b>	9.2	<b>⊙</b>	0	•	\$6,727
Medical Center Beaver	176	•	3.8	0.6	0	2.9	•	•	<b>O</b>	\$7,096
Mercy Jeannette	41	•	4.1	5.0	•	0.0	•	•	<b>O</b>	\$8,120
Mercy Pittsburgh	160	•	3.6	6.9	•	8.8		•	•	\$11,855
Meyersdale Community	9	•	3.7	0.0	•	0.0	<b>⊙</b>	•	•	\$5,448

- Significantly higher than expected.
- $\odot$ Not significantly different than expected.
- Significantly lower than expected.
- Not reported. Had fewer than five cases evaluated.



### **Diabetes - Medical Management**

				Outlier	Cases	Readmission Rating		1		
		B#t - 124	1	Short Lei	ngth of Stay	Long Len	igth of Stay	F	For	
Hospital	Cases	Mortality Rating	Length of Stay	%	Rating	%	Rating	For Any Reason	Complication or Infection	Average Charge
Millcreek Community	43	·	3.7	4.9	·	0.0	·	•	<b>O</b>	\$9,618
Miners	7	<u> </u>	3.4	0.0	•	0.0	•	•	<b>O</b>	\$7,546
Monongahela Valley	127	<b>⊙</b>	4.1	1.6	•	3.9	•	•	<b>O</b>	\$10,341
Nason	9	<u></u>	1.9	11.1	·	0.0	<b>⊙</b>	·	<b>⊙</b>	\$2,978
Ohio Valley General	36	<u></u>	4.0	5.6	·	2.8	<b>⊙</b>	·	<b>⊙</b>	\$7,958
Punxsutawney Area	21	<u></u>	3.6	9.5	•	0.0	<b>⊙</b>	•	•	\$5,462
Saint Vincent Health	131	•	3.1	11.5	•	1.5	<b>⊙</b>	•	•	\$17,198
Sewickley Valley	96	<b>⊙</b>	3.5	1.0	•	1.0	<b>⊙</b>	•	•	\$7,427
Sharon Regional	91	<u></u>	3.9	2.2	•	6.7	<u></u>	•	•	\$8,575
Somerset Center Health	23	•	2.8	13.0	•	0.0	<b>⊙</b>	•	•	\$6,813
St Clair Memorial	123	<b>⊙</b>	3.9	7.5	<b>O</b>	3.3	<b>⊙</b>	·	<b>⊙</b>	\$9,211
Titusville Area	29	<u></u>	3.1	10.3	•	0.0	<u></u>	0	•	\$4,855
Tyrone	12	<b>⊙</b>	3.7	0.0	•	0.0	<b>⊙</b>	•	•	\$4,399
Uniontown	153	<b>⊙</b>	4.2	2.6	<b>O</b>	3.9	<b>⊙</b>	·	<b>⊙</b>	\$6,548
United Community	32	<u></u>	3.1	6.3	·	0.0	<u></u>	·	<b>O</b>	\$7,498
UPMC Bedford	24	<u></u>	2.6	13.0	·	0.0	<b>⊙</b>	·	0	\$4,147
UPMC Braddock	63	<u></u>	3.6	1.6	·	4.8	<b>⊙</b>	·	<b>⊙</b>	\$8,008
UPMC Horizon	87	<u></u>	4.0	3.5	•	7.0	<u></u>	•	•	\$9,598
UPMC McKeesport	163	•	3.8	2.5	•	5.5	<b>⊙</b>	•	•	\$10,811
UPMC Northwest	83	<b>⊙</b>	3.6	2.4	<b>O</b>	6.0	<b>⊙</b>	<b>⊙</b>	<b>⊙</b>	\$6,355
UPMC Passavant	115	<u></u>	3.7	4.3	·	1.7	<u></u>	·	·	\$12,429
UPMC Presby Shadyside	430	•	4.0	4.5	•	7.3	•	•	•	\$18,994
UPMC South Side	54	<b>⊙</b>	4.4	5.6	•	5.6	<b>⊙</b>	<b>⊙</b>	<b>⊙</b>	\$11,200
UPMC St Margaret	126	<b>⊙</b>	3.6	4.0	•	1.6	<b>⊙</b>	•		\$13,885
Warren General	18	•	3.8	5.6	•	5.6	<b>⊙</b>	•	•	\$12,623
Washington	116	•	3.6	2.6	•	2.6	<b>⊙</b>	•	•	\$8,903
Western PA Hosp/Forbes	135	•	3.6	4.6	•	3.1	<b>⊙</b>	<b>⊙</b>	<b>⊙</b>	\$8,832
Western Pennsylvania	223	•	3.7	3.2	•	5.4	•	•	•	\$12,716
Westmoreland Regional	95	•	3.4	10.5	•	5.3	•	•	•	\$7,828
Windber	26	<b>⊙</b>	2.6	12.0	<b>⊙</b>	0.0	<b>⊙</b>	<b>⊙</b>	<b>⊙</b>	\$6,696
Western Pennsylvania	5,153		3.7	4.9		4.1				\$10,001
TOTAL: Statewide	16,030		3.8	5.0		5.0				\$17,444

Significantly higher than expected.

 $<sup>\</sup>odot$ Not significantly different than expected.

<sup>0</sup> Significantly lower than expected.

Not reported. Had fewer than five cases evaluated.



#### **Heart Attack - Medical Management**

**Outlier Cases** 

		Transfer to	Montolitu	Lammih	Short Ler	ngth of Stay	Long Len	gth of Stay	Averes
Hospital	Cases	Transfer to Acute Care	Mortality Rating	Length of Stay	%	Rating	%	Rating	Average Charge
Aliquippa Community	18	69.8	•	8.6	0.0	<u> </u>	16.7	<b>⊙</b>	\$14,340
Allegheny General*	199	1.5	•	5.1	6.5	<b>O</b>	2.7	•	\$27,515
Alle-Kiski	92	54	<b>O</b>	5.8	1.2	<b>O</b>	1.2	<b>O</b>	\$17,435
Altoona Regional*	184	2.5	·	5.1	4.5	<b>O</b>	1.9	<b>⊙</b>	\$15,866
Armstrong County Memorial	43	35.7	•	7.0	0.0	<u></u>	5.6	<b>⊙</b>	\$10,223
Bon Secours*	71	18.3	•	6.2	1.7	<b>O</b>	6.9	<b>O</b>	\$13,701
Bradford Regional	12	65.6	·	5.9	0.0	<b>O</b>	0.0	<b>⊙</b>	\$12,050
Brookville	29	39.5	•	5.0	0.0	<u></u>	0.0	<b>⊙</b>	\$8,092
Butler Memorial*	119	7.8	<b>O</b>	5.5	3.8	<b>O</b>	2.8	<b>O</b>	\$15,577
Canonsburg General	30	64.3	•	5.9	0.0	<b>O</b>	5.0	<b>O</b>	\$20,826
Charles Cole Memorial	16	65.5	•	5.7	0.0	<u></u>	0.0	<b>⊙</b>	\$9,655
Clarion	23	35.7	•	5.1	0.0	<b>O</b>	5.6	<b>⊙</b>	\$8,333
Clearfield	27	56.5	•	4.0	15.0	<b>O</b>	0.0	<b>O</b>	\$10,202
Conemaugh Valley Memorial*	259	7.1	•	5.6	4.8	<u></u>	4.8	<b>O</b>	\$17,357
Corry Memorial	10	47.1	•	4.7	0.0	<b>O</b>	0.0	<b>O</b>	\$8,045
DuBois Regional*	77	4	<b>O</b>	3.8	11.1	<b>O</b>	0.0	0	\$16,421
Elk Regional	44	49.3	•	5.6	5.3	<u></u>	5.3	<b>O</b>	\$14,525
Ellwood City	5	84.6	•	NR	NR	NR	NR	NR	\$8,779
Frick	72	43.8	<b>O</b>	6.7	0.0	<b>O</b>	5.1	<b>⊙</b>	\$13,076
Greene County Memorial	17	52	•	4.2	0.0	<u></u>	0.0	<b>O</b>	\$7,600
Hamot*	239	3.2	·	5.3	9.0	•	2.4	<b>⊙</b>	\$28,318
Highlands	17	51.9	<b>O</b>	6.2	0.0	•	15.4	<b>⊙</b>	\$8,013
Indiana Regional	65	44.4	·	5.1	10.0	<u></u>	4.0	<b>⊙</b>	\$13,400
Jameson Memorial*	87	34.5	·	6.1	1.3	<u></u>	2.6	<b>⊙</b>	\$16,030
Jefferson Regional*	85	1.4	•	6.0	2.9	<b>O</b>	4.3	<b>O</b>	\$14,009
Kane Community	13	31.6	•	5.8	0.0	<b>O</b>	0.0	<b>⊙</b>	\$11,400
Latrobe Area	64	60.1	·	5.7	5.5	•	3.6	<b>⊙</b>	\$14,437
Magee-Womens	0	NR	NR	NR	NR	NR	NR	NR	NR
Meadville	32	64.6	•	5.2	8.7	<b>O</b>	4.3	<b>O</b>	\$11,697
Medical Center Beaver*	130	3.4	<b>⊙</b>	6.1	3.6	•	6.3	<b>⊙</b>	\$15,349
Mercy Jeannette	39	58.2	<b>⊙</b>	6.6	0.0	•	6.1	<b>⊙</b>	\$15,261
Mercy Pittsburgh*	156	2.7	•	6.5	2.1	<b>⊙</b>	8.5	•	\$28,675
Meyersdale Community	11	33.3	•	5.0	11.1	•	0.0	•	\$7,573

Indicates hospitals that provided advanced cardiac services (angioplasty/stent procedures) during the report period. This information is provided since patients admitted to facilities that do not provide advanced cardiac services may be transferred, for further diagnosis and treatment, to facilities that provide these services.

Significantly higher than expected.

 $<sup>\</sup>odot$ Not significantly different than expected.

<sup>0</sup> Significantly lower than expected.

Not reported. Had fewer than five cases evaluated.



#### **Heart Attack - Medical Management**

**Outlier Cases** 

									-
		T	0.0 4 - 124 -	1	Short Ler	ngth of Stay	Long Len	gth of Stay	
Hospital	Cases	Transfer to Acute Care	Mortality Rating	Length of Stay	%	Rating	%	Rating	Average Charge
Millcreek Community	7	70	<u> </u>	7.1	0.0	<u> </u>	0.0	<u> </u>	\$19,070
Miners	24	35.9	<b>⊙</b>	4.6	4.5	<b>O</b>	0.0	•	\$10,531
Monongahela Valley*	66	36.8	<b>O</b>	6.7	1.8	<b>O</b>	5.5	•	\$21,533
Nason	7	87.8	<b>⊙</b>	5.3	0.0	<b>O</b>	0.0	<u></u>	\$9,777
Ohio Valley General	30	51.7	<b>⊙</b>	6.0	3.6	<b>⊙</b>	3.6	<u></u>	\$15,560
Punxsutawney Area	20	61.1	<b>⊙</b>	5.3	14.3	<b>O</b>	0.0	<b>⊙</b>	\$8,808
Saint Vincent Health*	179	1.3	•	4.7	6.4	•	1.3	0	\$38,248
Sewickley Valley	44	57.9	•	5.9	0.0	•	5.0	<b>⊙</b>	\$13,113
Sharon Regional*	55	21	•	6.0	0.0	<b>O</b>	4.1	•	\$18,559
Somerset Center Health*	67	37.2	<b>O</b>	6.6	1.9	<b>O</b>	11.1	•	\$13,278
St Clair Memorial*	125	1.9	•	5.8	1.0	0	7.8	<b>⊙</b>	\$15,420
Titusville Area	11	56	•	6.0	0.0	<b>O</b>	0.0	•	\$10,618
Tyrone	28	20.6	<b>O</b>	4.8	0.0	<b>O</b>	0.0	•	\$9,223
Uniontown*	95	38.5	•	5.1	8.8	•	1.3	<b>⊙</b>	\$10,494
United Community	8	56.3	•	6.6	0.0	<b>O</b>	0.0	<b>O</b>	\$14,773
UPMC Bedford	35	50	<b>O</b>	3.3	15.6	•	0.0	•	\$6,345
UPMC Braddock	40	51.9	<b>O</b>	5.4	2.7	<b>O</b>	0.0	•	\$18,234
UPMC Horizon	88	49	•	5.5	6.7	<b>O</b>	1.3	•	\$14,433
UPMC McKeesport	114	45.8	•	6.3	4.9	<b>O</b>	4.9	•	\$23,244
UPMC Northwest	47	55.8	<b>O</b>	5.2	4.8	<b>O</b>	2.4	•	\$9,497
UPMC Passavant*	206	5	0	5.8	3.7	<b>O</b>	4.2	•	\$23,812
UPMC Presby Shadyside*	422	2.8	0	5.2	4.7	<b>O</b>	5.0	•	\$36,599
UPMC South Side	56	37.2	•	7.1	2.0	<b>O</b>	8.2	•	\$22,402
UPMC St Margaret	190	45.9	•	5.1	6.9	<b>O</b>	3.1	•	\$22,296
Warren General	39	52.2	<b>O</b>	5.4	0.0	<b>O</b>	0.0	•	\$11,892
Washington*	102	1	<b>O</b>	4.8	6.2	<b>O</b>	2.1	•	\$17,513
Western PA Hosp/Forbes	90	54.9	<b>O</b>	6.4	3.8	<b>O</b>	5.1	•	\$18,897
Western Pennsylvania*	177	3.1	<b>O</b>	5.4	3.2	<b>O</b>	2.5	•	\$27,777
Westmoreland Regional*	123	6.6	<b>O</b>	5.8	3.5	<b>O</b>	0.9	0	\$16,587
Windber	43	17.4	•	4.8	5.4	<b>⊙</b>	0.0	<b>⊙</b>	\$12,953
Western Pennsylvania	4,917	28.8		5.6	4.5		3.7		\$20,327
TOTAL: Statewide	14,337	26.1		5.7	5.0		5.0		\$29,702

Significantly higher than expected.

 $\odot$ Not significantly different than expected.

0 Significantly lower than expected.

Not reported. Had fewer than five cases evaluated.

The mortality, length of stay and readmission figures account for varying illness levels among patients. See page 3.

\* Indicates hospitals that provided advanced cardiac services (angioplasty/stent procedures) during the report period. This information is provided since patients admitted to facilities that do not provide advanced cardiac services may be transferred, for further diagnosis and treatment, to facilities that provide these services.



#### **Intestinal Obstruction**

#### **Outlier Cases**

		Mortolity	Longth	Short Ler	ngth of Stay	Long Len	gth of Stay	Averege
Hospital	Cases	Mortality Rating	Length of Stay	%	Rating	%	Rating	Average Charge
Aliquippa Community	7	<u></u>	4.3	0.0	<b>⊙</b>	0.0	<b>⊙</b>	\$8,091
Allegheny General	103	<b>⊙</b>	4.8	7.1	•	5.1	<b>⊙</b>	\$15,183
Alle-Kiski	90	<b>⊙</b>	4.0	5.7	<b>⊙</b>	3.4	·	\$10,277
Altoona Regional	94	<u></u>	3.9	8.9	<b>⊙</b>	2.2	<b>⊙</b>	\$9,464
Armstrong County Memorial	27	<b>⊙</b>	4.2	11.5	<b>⊙</b>	0.0	·	\$6,681
Bon Secours	31	<b>⊙</b>	5.5	0.0	<b>⊙</b>	17.2	•	\$9,069
Bradford Regional	27	<u></u>	3.9	3.8	<b>⊙</b>	3.8	<b>⊙</b>	\$7,319
Brookville	18	<b>⊙</b>	3.9	0.0	<b>⊙</b>	5.6	·	\$5,586
Butler Memorial	59	<b>⊙</b>	3.5	8.6	<b>⊙</b>	3.4	·	\$6,651
Canonsburg General	39	<u></u>	4.3	7.7	•	2.6	<b>⊙</b>	\$11,666
Charles Cole Memorial	17	<b>⊙</b>	4.0	0.0	<b>⊙</b>	0.0	<b>⊙</b>	\$5,919
Clarion	11	<b>⊙</b>	2.7	10.0	<b>⊙</b>	0.0	·	\$4,018
Clearfield	14	<u></u>	4.5	7.1	•	7.1	•	\$7,109
Conemaugh Valley Memorial	79	<b>⊙</b>	4.7	5.3	•	6.7	<b>⊙</b>	\$11,085
Corry Memorial	13	<b>⊙</b>	2.5	15.4	•	0.0	<b>⊙</b>	\$4,796
DuBois Regional	22	<u></u>	3.2	5.0	•	0.0	•	\$8,448
Elk Regional	13	<b>⊙</b>	2.9	15.4	<b>⊙</b>	0.0	<b>⊙</b>	\$7,687
Ellwood City	15	<b>⊙</b>	4.7	0.0	<b>⊙</b>	6.7	·	\$7,683
Frick	36	<b>⊙</b>	5.0	5.7	<b>⊙</b>	5.7	<b>⊙</b>	\$9,031
Greene County Memorial	15	<u></u>	2.9	13.3	<u></u>	0.0	<u></u>	\$4,670
Hamot	100	•	3.9	11.0	•	3.0	<b>⊙</b>	\$14,961
Highlands	32	<b>⊙</b>	3.4	3.1	<b>⊙</b>	0.0	<b>⊙</b>	\$4,318
Indiana Regional	29	•	4.9	3.7	<b>⊙</b>	7.4	<b>⊙</b>	\$9,691
Jameson Memorial	44	•	4.1	7.1	<b>⊙</b>	2.4	<b>O</b>	\$7,530
Jefferson Regional	75	<b>O</b>	4.6	8.3	<b>⊙</b>	5.6	<b>⊙</b>	\$6,327
Kane Community	11	<b>O</b>	3.8	0.0	<b>⊙</b>	0.0	<b>⊙</b>	\$6,738
Latrobe Area	58	•	4.2	5.4	<b>⊙</b>	5.4	<b>O</b>	\$9,906
Magee-Womens	18	•	3.5	11.1	•	5.6	<b>O</b>	\$13,098
Meadville	45	•	4.5	2.4	•	7.1	•	\$7,692
Medical Center Beaver	48	•	4.7	10.6	•	6.4	•	\$10,480
Mercy Jeannette	31	•	3.7	9.7	•	0.0	•	\$6,992
Mercy Pittsburgh	65	•	4.1	4.7	•	4.7	•	\$11,358
Meyersdale Community	2	NR	NR	NR	NR	NR	NR	NR

Significantly higher than expected.  $\odot$ 

Not significantly different than expected.

0 Significantly lower than expected.

Not reported. Had fewer than five cases evaluated.



#### **Intestinal Obstruction**

#### **Outlier Cases**

				Short I or	Short Length of Stay		Long Length of Stay		
Haanital	0	Mortality	Length				-	Average	
Hospital Millore of Conservation	Cases	Rating	of Stay	%	Rating	%	Rating	Charge	
Millcreek Community	10	O ND	5.3	0.0	O ND	0.0	O ND	\$14,879	
Miners	3	NR	NR	NR	NR	NR	NR	NR 440.570	
Monongahela Valley	61	<u> </u>	5.0	3.4	<u> </u>	3.4	<u> </u>	\$10,570	
Nason	18	<u> </u>	3.4	5.6	<u> </u>	5.6	<u> </u>	\$5,148	
Ohio Valley General	35	<u> </u>	4.8	0.0	<u> </u>	6.5	<u> </u>	\$8,466	
Punxsutawney Area	11	<u> </u>	3.6	9.1	<u> </u>	0.0	<u> </u>	\$5,017	
Saint Vincent Health	86	<u> </u>	4.5	4.8	<u> </u>	7.2	<u> </u>	\$19,821	
Sewickley Valley	39	•	3.3	5.3	•	0.0	•	\$8,400	
Sharon Regional	41	•	4.4	0.0	•	7.5	•	\$9,235	
Somerset Center Health	14	<b>⊙</b>	3.8	0.0	<b>O</b>	7.1	<b>O</b>	\$7,581	
St Clair Memorial	107	<u> </u>	4.4	3.9	•	3.9	•	\$10,367	
Titusville Area	23	<b>O</b>	3.6	4.3	•	0.0	•	\$6,050	
Tyrone	10	<b>O</b>	2.5	0.0	<b>O</b>	0.0	<b>O</b>	\$4,173	
Uniontown	54	<b>⊙</b>	3.8	5.9	<b>O</b>	2.0	<b>O</b>	\$5,718	
United Community	6	<b>⊙</b>	2.7	0.0	<b>O</b>	0.0	<b>O</b>	\$8,145	
UPMC Bedford	21	<b>⊙</b>	2.8	4.8	<b>⊙</b>	0.0	•	\$5,295	
UPMC Braddock	29	<u></u>	4.1	3.6	•	3.6	•	\$9,005	
UPMC Horizon	37	<b>⊙</b>	4.1	10.8	•	8.1	•	\$9,169	
UPMC McKeesport	107	<u> </u>	3.8	3.7	<u> </u>	2.8	<u> </u>	\$10,195	
UPMC Northwest	27	•	4.2	3.8	•	0.0	•	\$7,086	
UPMC Passavant	115	•	4.7	2.7	•	4.5	•	\$15,123	
UPMC Presby Shadyside	233	<u></u>	4.5	3.5	<b>⊙</b>	6.6	<b>⊙</b>	\$19,548	
UPMC South Side	31	<u> </u>	4.3	3.3	<b>⊙</b>	6.7	<u></u>	\$10,620	
UPMC St Margaret	86	•	3.6	8.3	•	2.4	•	\$13,391	
Warren General	23	<u> </u>	5.8	13.0	•	13.0	•	\$11,160	
Washington	65	<u> </u>	4.2	3.2	<u> </u>	1.6	<u> </u>	\$9,844	
Western PA Hosp/Forbes	79	•	4.5	3.9	•	2.6	•	\$10,860	
Western Pennsylvania	106	•	3.9	9.8	•	3.9	•	\$13,198	
Westmoreland Regional	81	<u> </u>	3.8	5.1	<u> </u>	0.0	0	\$8,750	
Windber	13	•	2.9	0.0	•	0.0	•	\$6,863	
Western Pennsylvania	2,912		4.2	5.5		4.1		\$10,926	
TOTAL: Statewide	8,367		4.4	5.0		5.0		\$17,474	

Significantly higher than expected.

 $<sup>\</sup>odot$ Not significantly different than expected.

<sup>0</sup> Significantly lower than expected.

Not reported. Had fewer than five cases evaluated.



### **Kidney Failure**

**Readmission Rating** 

				meaum	SSIVII NAIIIIY	
Hospital	Cases	Mortality Rating	Length of Stay	For Any Reason	For Complication or Infection	Average Charge
Aliquippa Community	45	<u> </u>	6.1	·	0	\$9,446
Allegheny General	210	<b>⊙</b>	5.6	•	0	\$23,121
Alle-Kiski	147	<b>⊙</b>	5.9	•	•	\$16,210
Altoona Regional	124	<u> </u>	6.0	0	0	\$14,894
Armstrong County Memorial	46	•	5.3	•	0	\$10,217
Bon Secours	60	•	7.5	0	0	\$12,083
Bradford Regional	15	<u> </u>	5.8	0	0	\$13,590
Brookville	13	•	5.5	•	0	\$8,466
Butler Memorial	145	•	5.5	•	0	\$11,924
Canonsburg General	41	•	6.9	•	0	\$16,857
Charles Cole Memorial	20	•	6.1	•	0	\$8,008
Clarion	53	<b>O</b>	4.2	•	0	\$6,770
Clearfield	28	<b>O</b>	4.9	0	0	\$10,691
Conemaugh Valley Memorial	356	<b>O</b>	6.1	•	0	\$14,540
Corry Memorial	8	<u></u>	4.0	•	0	\$6,514
DuBois Regional	87	<b>O</b>	5.0	•	0	\$19,575
Elk Regional	27	<b>O</b>	5.4	•	•	\$11,924
Ellwood City	22	<u></u>	6.9	•	0	\$10,846
Frick	52	<u></u>	5.6	•	0	\$12,391
Greene County Memorial	12	<b>⊙</b>	4.5	•	0	\$6,858
Hamot	214	0	5.9	•	0	\$23,392
Highlands	26	<u></u>	5.5	•	0	\$9,217
Indiana Regional	91	•	5.5	•	0	\$12,336
Jameson Memorial	131		6.0	•	•	\$13,224
Jefferson Regional	161	<b>⊙</b>	6.2	•	•	\$11,059
Kane Community	16	<u></u>	5.0	•	0	\$9,070
Latrobe Area	113	<b>⊙</b>	6.1	•	0	\$13,454
Magee-Womens	8	•	3.6	•	•	\$17,062
Meadville	73	•	5.5	•	•	\$10,693
Medical Center Beaver	216	•	6.4	•	•	\$13,594
Mercy Jeannette	69	•	6.4	•	•	\$12,815
Mercy Pittsburgh	228	<b>O</b>	6.8	•	0	\$23,396
Meyersdale Community	12	•	3.1	•	0	\$6,493

- Significantly higher than expected.
- $\odot$ Not significantly different than expected.
- 0 Significantly lower than expected.
- Not reported. Had fewer than five cases evaluated.



### **Kidney Failure**

Readmission Rating

				Keadmi	ssion Rating	
Hospital	Cases	Mortality Rating	Length of Stay	For Any Reason	For Complication or Infection	Average Charge
Millcreek Community	34	•	4.7	•	<b>⊙</b>	\$13,421
Miners	8	•	5.5	•	<b>⊙</b>	\$8,815
Monongahela Valley	137	•	6.0	•	<b>O</b>	\$15,035
Nason	4	NR	NR	NR	NR	NR
Ohio Valley General	48	•	6.0	•	0	\$13,651
Punxsutawney Area	36	•	5.9	•	0	\$8,967
Saint Vincent Health	122	•	5.6	0	<b>O</b>	\$31,807
Sewickley Valley	64	•	6.0	•	<b>O</b>	\$15,221
Sharon Regional	58	•	6.2	•	0	\$15,821
Somerset Center Health	62	<b>⊙</b>	5.8	•	<b>⊙</b>	\$10,310
St Clair Memorial	126	•	6.0	•	<b>O</b>	\$14,410
Titusville Area	12	•	5.6	•	0	\$6,532
Tyrone	8	•	7.1	•	<b>⊙</b>	\$7,157
Uniontown	66	•	6.3	0	<b>O</b>	\$10,493
United Community	27	•	6.0	•	0	\$15,035
UPMC Bedford	11	•	3.9	•	<b>⊙</b>	\$7,893
UPMC Braddock	83	•	6.7	•	0	\$17,246
UPMC Horizon	67	•	5.3	•	0	\$14,387
UPMC McKeesport	193	0	5.5	•	0	\$16,898
UPMC Northwest	55	•	4.5	•	0	\$7,596
UPMC Passavant	174	•	5.8	•	0	\$19,842
UPMC Presby Shadyside	637	•	5.7	•	0	\$31,061
UPMC South Side	134	•	6.6	•	0	\$19,880
UPMC St Margaret	248	•	5.3	•	•	\$20,984
Warren General	27	•	4.7	•	<b>O</b>	\$9,408
Washington	123	•	5.3	•	0	\$12,363
Western PA Hosp/Forbes	150	•	5.8	•	0	\$13,534
Western Pennsylvania	169	•	5.6	•	0	\$22,316
Westmoreland Regional	147	•	6.0	•	0	\$13,261
Windber	47	•	4.8	•	0	\$10,587
Western Pennsylvania	6,035		5.8			\$17,226
TOTAL: Statewide	17,175		6.0			\$27,451

Significantly higher than expected.

 $<sup>\</sup>odot$ Not significantly different than expected.

<sup>0</sup> Significantly lower than expected.

Not reported. Had fewer than five cases evaluated.



### **Kidney and Urinary Tract Infections**

					Outlier	Cases	Readmi			
		Martality	Lauath	Short Len	gth of Stay	Long Len	gth of Stay	For Ann.	For	Avorogo
Hospital	Cases	Mortality Rating	Length of Stay	%	Rating	%	Rating	For Any Reason	Complication or Infection	Average Charge
Aliquippa Community	50	<b>O</b>	4.8	4.0	<b>⊙</b>	6.0	<b>⊙</b>	•	•	\$7,411
Allegheny General	211	<b>O</b>	4.0	8.1	<u></u>	3.8	<u></u>	<b>⊙</b>	•	\$13,616
Alle-Kiski	213	<b>⊙</b>	4.4	5.2	<b>⊙</b>	4.7	<b>⊙</b>	<b>⊙</b>	•	\$9,725
Altoona Regional	220	<u></u>	3.8	12.5		3.2	<b>⊙</b>	<b>⊙</b>	<b>O</b>	\$9,264
Armstrong County Memorial	84	•	4.5	6.0	<b>⊙</b>	3.6	<b>O</b>	•	<u></u>	\$5,932
Bon Secours	48	•	4.9	2.2	•	2.2	•	•	<b>O</b>	\$7,467
Bradford Regional	45	<b>O</b>	4.2	6.7	<b>⊙</b>	6.7	<b>O</b>	<b>⊙</b>	<b>O</b>	\$6,538
Brookville	77	•	4.1	3.9	<b>⊙</b>	0.0	0	•	<u></u>	\$5,322
Butler Memorial	169	<b>O</b>	3.7	3.6	<b>⊙</b>	0.6	0	<b>⊙</b>	0	\$6,982
Canonsburg General	88	<b>O</b>	3.8	6.9	<b>⊙</b>	1.1	<b>O</b>	<b>⊙</b>	0	\$9,378
Charles Cole Memorial	27	•	3.8	7.4	<b>⊙</b>	0.0	<b>O</b>	•	<u></u>	\$5,231
Clarion	79	•	3.7	2.6	•	2.6	<b>O</b>	•	<b>O</b>	\$5,131
Clearfield	57	•	3.7	5.3	•	0.0	•	•	<b>O</b>	\$6,651
Conemaugh Valley Memorial	140	<u></u>	4.1	8.0	•	5.1	•	•	<b>O</b>	\$9,236
Corry Memorial	41	•	3.2	7.3	•	0.0	<b>O</b>	0	<b>O</b>	\$6,106
DuBois Regional	71	•	3.1	8.6	•	0.0	•	•	<b>O</b>	\$7,339
Elk Regional	51	<b>O</b>	3.4	3.9	<b>⊙</b>	0.0	<b>O</b>	0	<u></u>	\$6,117
Ellwood City	53	•	4.1	3.8	•	1.9	<b>O</b>	•	<b>O</b>	\$4,918
Frick	60	•	4.6	1.7	•	1.7	•	•	<b>O</b>	\$7,374
Greene County Memorial	53	•	3.7	0.0	•	0.0	•	0	<b>O</b>	\$5,413
Hamot	111	•	4.4	7.2	•	3.6	<b>O</b>	•	<b>O</b>	\$14,097
Highlands	39	<b>O</b>	4.0	0.0	•	2.6	•	•	0	\$4,721
Indiana Regional	193	<b>O</b>	4.2	6.3	<b>O</b>	1.1	0	•	<u></u>	\$7,863
Jameson Memorial	159	•	4.1	1.3	0	2.6	<b>⊙</b>	•	0	\$6,924
Jefferson Regional	294	<b>O</b>	4.6	2.7	<b>⊙</b>	3.4	<b>O</b>	<b>⊙</b>	0	\$7,233
Kane Community	22	·	3.3	0.0	<b>⊙</b>	0.0	<u></u>	<b>⊙</b>	•	\$6,802
Latrobe Area	147	<u></u>	3.8	2.1	<b>⊙</b>	0.0	0	<b>⊙</b>	0	\$7,701
Magee-Womens	30	<b>O</b>	3.2	13.3	<b>⊙</b>	3.3	<b>O</b>	<b>⊙</b>	0	\$11,593
Meadville	46	•	4.2	0.0	<b>⊙</b>	4.3	<b>⊙</b>	<b>⊙</b>	•	\$5,939
Medical Center Beaver	296	<b>O</b>	4.6	5.5	•	6.5	•	•	<b>O</b>	\$8,810
Mercy Jeannette	73	•	4.3	5.5	•	2.7	•	•	•	\$7,595
Mercy Pittsburgh	252	•	4.5	6.0	•	7.7	•	•	•	\$12,948
Meyersdale Community	6	•	2.5	0.0	<b>⊙</b>	0.0	<b>⊙</b>	•	•	\$3,591

Significantly higher than expected.

 $<sup>\</sup>odot$ Not significantly different than expected.

Significantly lower than expected.

Not reported. Had fewer than five cases evaluated.



### **Kidney and Urinary Tract Infections**

					Outlier	Cases	Readmission Rating			
		Mortality	Length	Short Len	gth of Stay	Long Len	gth of Stay	For Any	For Complication	Average
Hospital	Cases	Rating	of Stay	%	Rating	%	Rating	Reason	or Infection	Charge
Millcreek Community	44	<b>⊙</b>	4.3	0.0	<u></u>	4.7	<u></u>	•	<b>O</b>	\$8,869
Miners	19	<u></u>	3.5	0.0	<u></u>	0.0	<b>⊙</b>	•	•	\$7,692
Monongahela Valley	144	<b>⊙</b>	4.6	2.1	<b>⊙</b>	2.8	<b>⊙</b>	•	0	\$8,852
Nason	29	<b>O</b>	4.0	3.4	<b>⊙</b>	0.0	<b>⊙</b>	•	<b>O</b>	\$6,159
Ohio Valley General	73	<u></u>	4.3	4.2	<u></u>	5.6	<b>⊙</b>	•	<b>O</b>	\$8,549
Punxsutawney Area	86	<b>O</b>	4.7	1.2	<b>⊙</b>	8.1	<b>⊙</b>	•	<b>O</b>	\$5,771
Saint Vincent Health	129	<b>O</b>	4.2	3.9	<u></u>	5.5	<b>⊙</b>	0	<b>O</b>	\$16,329
Sewickley Valley	185	<u></u>	4.4	5.6	<u></u>	7.2	<b>⊙</b>	•	<b>O</b>	\$9,178
Sharon Regional	135	<b>O</b>	4.6	3.0	<b>⊙</b>	9.8		•	<b>O</b>	\$8,835
Somerset Center Health	83	<b>O</b>	4.8	6.3	<b>⊙</b>	5.1	<b>⊙</b>	•	<b>O</b>	\$7,486
St Clair Memorial	276	<b>O</b>	4.7	3.7	<b>O</b>	5.1	<b>O</b>	•	<b>O</b>	\$9,816
Titusville Area	49	<b>O</b>	3.8	4.1	•	0.0	•	•	<b>O</b>	\$5,911
Tyrone	47	<b>O</b>	3.7	6.5	<b>⊙</b>	2.2	<b>⊙</b>	•	<b>O</b>	\$5,115
Uniontown	163	•	5.0	6.4	<b>⊙</b>	10.3	•	•	<b>O</b>	\$7,255
United Community	44	<u></u>	3.6	0.0	<b>⊙</b>	0.0	<b>⊙</b>	•	<b>O</b>	\$7,863
UPMC Bedford	47	<b>O</b>	3.5	9.1	<b>⊙</b>	0.0	<b>O</b>	•	<b>O</b>	\$6,563
UPMC Braddock	139	<u></u>	4.6	3.6	<b>⊙</b>	6.6	<b>⊙</b>	•	<b>O</b>	\$9,778
UPMC Horizon	77	<u></u>	3.5	1.3	<b>⊙</b>	1.3	<b>⊙</b>	•	<b>O</b>	\$7,101
UPMC McKeesport	105	<b>O</b>	4.1	3.8	<b>⊙</b>	2.9	<b>O</b>	•	<b>O</b>	\$11,733
UPMC Northwest	112	<u></u>	3.3	9.1	<b>⊙</b>	2.7	<b>⊙</b>	•	<b>O</b>	\$5,623
UPMC Passavant	217	<u></u>	3.9	7.0	<u></u>	2.3	<b>⊙</b>	•	<b>O</b>	\$12,813
UPMC Presby Shadyside	467	<b>O</b>	3.8	4.8	<b>⊙</b>	2.4	0	•		\$18,796
UPMC South Side	66	<u></u>	4.3	3.1	<b>⊙</b>	4.6	<u></u>	•	<b>O</b>	\$11,478
UPMC St Margaret	284	<u></u>	3.6	6.3	<u></u>	1.4	0	•	<b>O</b>	\$12,653
Warren General	38	<b>O</b>	4.8	2.7	<b>⊙</b>	2.7	<b>O</b>	•	<b>O</b>	\$10,105
Washington	197	<u></u>	4.2	4.1	<u></u>	3.1	<b>⊙</b>	•	<b>O</b>	\$8,652
Western PA Hosp/Forbes	302	•	4.1	1.7	0	1.7	0	•	•	\$9,516
Western Pennsylvania	228	•	3.5	7.0	•	1.8	0	•	•	\$12,824
Westmoreland Regional	123	•	4.2	2.4	•	5.7	<b>⊙</b>	•	•	\$8,438
Windber	41	•	2.8	10.5	•	0.0	<b>⊙</b>	•	•	\$7,866
Western Pennsylvania	7,650		4.1	4.8		3.5				\$9,669
TOTAL: Statewide	21,992		4.3	5.0		5.0				\$17,466

Significantly higher than expected.

 $<sup>\</sup>odot$ Not significantly different than expected.

<sup>0</sup> Significantly lower than expected.

Not reported. Had fewer than five cases evaluated.



### **Pneumonia - Aspiration**


					Outlier	Cases	Readmi	Readmission Rating		
				Short Len	gth of Stay	Long Length of Stay		F A	For	
Hospital	Cases	Mortality Rating	Length of Stay	%	Rating	%	Rating	For Any Reason	Complication or Infection	Average Charge
Aliquippa Community	34	•	7.2	8.3	•	0.0	•	•	<b>O</b>	\$13,561
Allegheny General	58	<u></u>	7.3	7.5	<b>O</b>	9.4	<b>⊙</b>	•	<b>O</b>	\$27,217
Alle-Kiski	103	•	7.2	2.2	•	5.4	•	•	<b>O</b>	\$17,872
Altoona Regional	78	•	6.2	7.8	•	6.3	•	•	<b>O</b>	\$14,354
Armstrong County Memorial	37	•	6.9	3.6	•	3.6	<b>⊙</b>	•	<b>O</b>	\$9,358
Bon Secours	14	•	8.5	0.0	•	0.0	•	•	<b>O</b>	\$16,051
Bradford Regional	9	•	7.7	0.0	•	0.0	•	•	<b>O</b>	\$15,366
Brookville	14	•	7.3	0.0	•	15.4	<u> </u>	•	•	\$9,069
Butler Memorial	104	•	6.3	3.2	•	1.1	•	•	<b>O</b>	\$12,895
Canonsburg General	31	•	5.4	3.6	•	0.0	•	•	•	\$13,531
Charles Cole Memorial	15	•	8.7	0.0	•	10.0	<b>⊙</b>	•	<b>O</b>	\$8,839
Clarion	16	•	6.1	0.0	•	0.0	•	•	<b>O</b>	\$11,372
Clearfield	21	•	7.0	5.6	•	5.6	•	•	<b>O</b>	\$11,923
Conemaugh Valley Memorial	93	<b>⊙</b>	7.6	1.2	<b>⊙</b>	6.1	<b>⊙</b>	•	<b>O</b>	\$21,602
Corry Memorial	1	NR	NR	NR	NR	NR	NR	NR	NR	NR
DuBois Regional	11	•	5.6	0.0	•	0.0	•	•	•	\$11,364
Elk Regional	10	•	5.9	11.1	•	0.0	<b>⊙</b>	•	<b>O</b>	\$10,587
Ellwood City	7	•	6.0	0.0	•	0.0	•	•	<b>O</b>	\$10,635
Frick	66	•	7.2	3.3	•	1.6	•	•	<b>O</b>	\$14,030
Greene County Memorial	32	•	4.8	13.8	•	0.0	<u> </u>	•	<b>O</b>	\$8,457
Hamot	60	•	6.8	1.8	•	1.8	•	•	<b>O</b>	\$23,850
Highlands	8	•	9.4	0.0	•	0.0	•	•	<b>O</b>	\$11,805
Indiana Regional	133	•	6.7	4.3	•	3.4	•	•	<b>O</b>	\$13,483
Jameson Memorial	70	•	8.0	0.0	•	7.5	<b>⊙</b>	•	<b>O</b>	\$14,347
Jefferson Regional	77	<b>⊙</b>	8.0	5.7	<b>O</b>	8.6	<b>O</b>	•	•	\$12,288
Kane Community	6	<u></u>	4.5	0.0	<b>⊙</b>	0.0	<b>⊙</b>	•	•	\$8,901
Latrobe Area	93	•	6.3	4.7	<b>O</b>	2.4	<b>⊙</b>	•	<b>O</b>	\$13,671
Magee-Womens	1	NR	NR	NR	NR	NR	NR	NR	NR	NR
Meadville	91	•	7.2	1.2	<b>⊙</b>	3.7	<b>⊙</b>	•	•	\$11,668
Medical Center Beaver	134	•	8.6	5.8	•	9.7	•	•	0	\$16,765
Mercy Jeannette	61	<b>O</b>	7.5	3.6	•	3.6	•	•	<b>O</b>	\$15,262
Mercy Pittsburgh	108	<b>O</b>	7.4	12.0	•	9.0	•	•	<b>O</b>	\$22,502
Meyersdale Community	3	NR	NR	NR	NR	NR	NR	NR	NR	NR

- Significantly higher than expected.
- $\odot$ Not significantly different than expected.
- 0 Significantly lower than expected.
- Not reported. Had fewer than five cases evaluated.



### **Pneumonia - Aspiration**

					Outlier	Cases	Readmi	_		
		Martality	1	Short Len	gth of Stay	Long Length of Stay		For Any	For Complication	Averege
Hospital	Cases	Mortality Rating	Length of Stay	%	Rating	%	Rating	Reason	or Infection	Average Charge
Millcreek Community	8	<b>⊙</b>	6.6	0.0	<b>⊙</b>	0.0	<b>⊙</b>	<b>⊙</b>	•	\$15,165
Miners	14	<b>⊙</b>	4.1	0.0	<b>⊙</b>	0.0	<b>⊙</b>	<b>⊙</b>	0	\$14,679
Monongahela Valley	77	<b>⊙</b>	7.9	1.4	<b>⊙</b>	7.0	<b>⊙</b>	<b>⊙</b>	•	\$17,404
Nason	2	NR	NR	NR	NR	NR	NR	NR	NR	NR
Ohio Valley General	12	<u></u>	4.6	14.3	<u></u>	0.0	<b>⊙</b>	<b>⊙</b>	0	\$11,271
Punxsutawney Area	11	<b>⊙</b>	9.2	0.0	<b>⊙</b>	9.1	<u></u>	<b>⊙</b>	0	\$12,145
Saint Vincent Health	57	<b>⊙</b>	7.3	4.0	<b>⊙</b>	4.0	<u></u>	<b>⊙</b>	0	\$32,435
Sewickley Valley	59	<b>⊙</b>	7.2	0.0	<b>⊙</b>	2.0	<b>⊙</b>	<b>⊙</b>	0	\$13,452
Sharon Regional	27	<b>⊙</b>	7.0	0.0	<b>⊙</b>	4.3	<b>⊙</b>	<b>⊙</b>	0	\$12,823
Somerset Center Health	23	<b>⊙</b>	8.4	0.0	<b>⊙</b>	9.5	<b>⊙</b>	<b>⊙</b>	0	\$13,961
St Clair Memorial	107	<b>⊙</b>	6.7	5.3	<b>⊙</b>	1.1	<b>⊙</b>	<b>⊙</b>	0	\$15,136
Titusville Area	4	NR	NR	NR	NR	NR	NR	NR	NR	NR
Tyrone	4	NR	NR	NR	NR	NR	NR	NR	NR	NR
Uniontown	65	<b>⊙</b>	9.3	0.0	<b>⊙</b>	7.3	<b>⊙</b>	•	0	\$11,791
United Community	23		8.0	0.0	<b>⊙</b>	0.0	<b>⊙</b>	<b>⊙</b>	0	\$12,048
UPMC Bedford	18	<b>O</b>	4.6	7.1	<b>O</b>	0.0	<b>O</b>	<b>⊙</b>	0	\$7,410
UPMC Braddock	37	•	5.2	2.9	<b>O</b>	0.0	<b>⊙</b>	•	0	\$14,519
UPMC Horizon	60	<b>⊙</b>	4.7	11.8		2.0	<b>⊙</b>	<b>⊙</b>	0	\$11,018
UPMC McKeesport	47	<b>O</b>	7.9	0.0	<b>O</b>	9.1	<b>⊙</b>	<b>⊙</b>	0	\$20,576
UPMC Northwest	87	<b>O</b>	6.1	2.4	<b>⊙</b>	3.6	<b>⊙</b>	•	0	\$9,923
UPMC Passavant	206	<b>⊙</b>	6.5	4.8	<b>⊙</b>	3.8	<b>⊙</b>	<b>⊙</b>	0	\$20,127
UPMC Presby Shadyside	325	<b>O</b>	5.9	7.0	<b>O</b>	2.3	0	<b>⊙</b>	0	\$33,312
UPMC South Side	42	•	8.5	5.6	•	8.3	<b>⊙</b>	•	0	\$21,421
UPMC St Margaret	158	<b>⊙</b>	5.8	9.7	•	1.4	0	•	0	\$21,717
Warren General	24	<b>O</b>	6.7	5.0	<b>O</b>	5.0	<b>⊙</b>	<b>⊙</b>	0	\$14,426
Washington	91	<b>⊙</b>	6.3	6.1	<b>⊙</b>	0.0	0	<b>⊙</b>	0	\$13,192
Western PA Hosp/Forbes	73	<b>⊙</b>	7.2	1.5	<b>⊙</b>	1.5	<b>⊙</b>	<b>⊙</b>	0	\$18,715
Western Pennsylvania	72	<b>⊙</b>	5.9	7.8	<b>⊙</b>	1.6	<b>⊙</b>	•	•	\$23,754
Westmoreland Regional	93	•	6.4	1.2	<b>⊙</b>	2.5	•	•	•	\$13,555
Windber	16	•	5.7	7.7	•	0.0	•	•	0	\$14,279
Western Pennsylvania	3,503		6.8	4.6		3.8				\$17,654
TOTAL: Statewide	8,810		7.0	5.0		5.0				\$29,694



 $<sup>\</sup>odot$ Not significantly different than expected.

<sup>0</sup> Significantly lower than expected.

Not reported. Had fewer than five cases evaluated.



#### **Pneumonia - Infectious**

		Mortality Cases Rating			Outlier	Cases	Readmission Rating		1	
Hospital	Cases			Short Ler	ngth of Stay	Long Length of Stay		For Any	For	<b>A</b>
			Length of Stay	%	Rating	%	Rating	Reason	Complication or Infection	Average Charge
Aliquippa Community	129	<b>⊙</b>	5.9	4.8	<b>⊙</b>	8.0	<b>⊙</b>	•	•	\$11,460
Allegheny General	410	<b>⊙</b>	4.9	6.0	<b>⊙</b>	4.5	<b>⊙</b>	<b>⊙</b>	0	\$19,269
Alle-Kiski	604	<b>⊙</b>	5.2	3.7	<b>⊙</b>	3.7	<b>⊙</b>		•	\$12,388
Altoona Regional	388	•	5.1	6.5	<b>⊙</b>	6.5	<b>⊙</b>	•	•	\$12,182
Armstrong County Memorial	206	<b>⊙</b>	5.9	2.5	<b>⊙</b>	9.1		<b>⊙</b>	0	\$8,775
Bon Secours	150	•	5.5	2.2	<b>⊙</b>	7.2	<b>⊙</b>	•	•	\$8,825
Bradford Regional	141	<b>O</b>	5.0	8.2	<b>O</b>	3.7	<b>O</b>	•	0	\$9,961
Brookville	168	<b>O</b>	4.6	7.4	<b>O</b>	1.2	0	•		\$6,612
Butler Memorial	405	0	4.6	4.2	<b>O</b>	1.2	0	•	•	\$9,172
Canonsburg General	207	•	5.2	4.5	<b>O</b>	5.6	<b>O</b>	•	•	\$12,701
Charles Cole Memorial	157	<b>⊙</b>	5.3	1.3	0	5.2	<b>⊙</b>	•	•	\$7,726
Clarion	191	•	4.5	5.6	<b>⊙</b>	2.2	<b>⊙</b>	0	•	\$7,214
Clearfield	156	•	4.8	9.0	•	3.2	<b>O</b>	•	•	\$9,218
Conemaugh Valley Memorial	327	<b>⊙</b>	5.4	3.8	<b>⊙</b>	5.0	<b>⊙</b>	<b>⊙</b>	•	\$13,674
Corry Memorial	183	•	4.3	1.7	0	0.0	0	•	•	\$7,978
DuBois Regional	174	•	4.3	12.0	•	1.8	<b>O</b>	•	•	\$10,670
Elk Regional	200	<b>⊙</b>	4.1	10.3	•	0.5	0	<b>⊙</b>		\$7,787
Ellwood City	121	<u></u>	5.7	0.8	0	2.5	<u></u>	<b>⊙</b>	•	\$8,023
Frick	235	•	5.4	2.2	0	3.5	<b>⊙</b>	•	•	\$11,028
Greene County Memorial	159	<u></u>	4.3	7.1	•	0.6	0	0	0	\$7,578
Hamot	377	<u></u>	4.7	6.2	<u></u>	3.5	<u></u>	0	•	\$17,889
Highlands	110	•	4.3	5.6	<b>⊙</b>	0.0	0	0	•	\$5,862
Indiana Regional	362	<u></u>	4.8	3.5	<b>⊙</b>	2.6	0	<b>⊙</b>	•	\$9,804
Jameson Memorial	574	<u></u>	5.6	4.3	<u></u>	6.0	<u></u>	<b>⊙</b>	•	\$9,894
Jefferson Regional	829	<b>⊙</b>	5.7	3.2	0	5.3	<b>⊙</b>		•	\$9,503
Kane Community	73	<b>⊙</b>	4.6	4.1	<b>⊙</b>	1.4	<u></u>	<b>⊙</b>	•	\$8,734
Latrobe Area	383	<u></u>	4.7	5.9	<b>⊙</b>	4.0	<b>⊙</b>	<b>⊙</b>	0	\$10,204
Magee-Womens	17	•	3.2	18.8	•	0.0	<b>⊙</b>	•	•	\$15,933
Meadville	228	•	5.7	2.7	•	5.8	<b>⊙</b>	0	•	\$8,669
Medical Center Beaver	660	•	6.0	3.6	•	9.0	•	•	•	\$11,741
Mercy Jeannette	267	•	5.6	3.5	•	5.1	•	•	•	\$10,103
Mercy Pittsburgh	409	•	5.4	5.7	•	7.2	<b>O</b>	•	•	\$17,121
Meyersdale Community	50	•	4.4	2.1	<b>⊙</b>	0.0	<b>⊙</b>	•	•	\$7,658

- Significantly higher than expected.
- $\odot$ Not significantly different than expected.
- 0 Significantly lower than expected.
- Not reported. Had fewer than five cases evaluated.



#### **Pneumonia - Infectious**

			, ,		Outlier	Cases	Readmission Rating		_	
	Cases	Mortality Rating		Short Ler	igth of Stay	Long Length of Stay		Fau Amu	For	
Hospital				%	Rating	%	Rating	For Any Reason	Complication or Infection	Average Charge
Millcreek Community	162	•	5.2	1.9	•	3.2	•	•	•	\$11,949
Miners	83	<b>⊙</b>	4.3	7.5	<b>⊙</b>	3.8	•	•	•	\$9,313
Monongahela Valley	375	•	5.6	0.8	0	4.9	•	•	•	\$12,146
Nason	141	•	3.9	7.3	•	1.5	•	•	•	\$6,569
Ohio Valley General	170		6.0	1.3	0	6.9	<b>O</b>	•	•	\$12,121
Punxsutawney Area	108	•	5.1	6.5	<b>⊙</b>	1.9	•	•		\$6,846
Saint Vincent Health	446	•	5.0	6.0	<b>⊙</b>	2.8	0	•	•	\$22,524
Sewickley Valley	319	<b>⊙</b>	4.8	2.2	0	3.8	<b>⊙</b>	•	0	\$10,027
Sharon Regional	308	<b>⊙</b>	5.4	3.0	·	6.4	<b>⊙</b>	•	•	\$10,804
Somerset Center Health	150	•	5.7	5.5	<b>⊙</b>	6.8	•	•	•	\$10,284
St Clair Memorial	700	<b>⊙</b>	5.6	3.0	0	5.5	<b>⊙</b>	•	0	\$13,138
Titusville Area	164	<b>⊙</b>	4.9	5.2	·	3.2	<b>⊙</b>	•	•	\$6,822
Tyrone	53	•	5.2	5.8	<b>⊙</b>	1.9	•	•	•	\$7,627
Uniontown	371	<b>⊙</b>	5.7	2.6	0	5.2	<b>⊙</b>	•	0	\$8,529
United Community	211	•	4.8	6.5	<b>⊙</b>	1.0	0	•	•	\$9,846
UPMC Bedford	166	•	3.8	10.4		0.6	0	•	•	\$6,941
UPMC Braddock	275	<b>O</b>	5.2	3.7	<b>⊙</b>	3.4	<b>O</b>	0	•	\$14,039
UPMC Horizon	384	<u></u>	4.6	6.4	·	3.2	<u></u>	0	0	\$9,571
UPMC McKeesport	370	<b>⊙</b>	5.2	4.4	·	3.8	•	•	•	\$13,526
UPMC Northwest	356		4.5	5.3	<b>⊙</b>	3.2	<b>⊙</b>	•		\$7,301
UPMC Passavant	546	•	5.3	4.9	<b>⊙</b>	5.8	•	•	•	\$17,188
UPMC Presby Shadyside	1,057	•	4.9	5.8	<b>⊙</b>	5.2	•	•	•	\$24,242
UPMC South Side	240	<b>⊙</b>	5.7	1.3	0	4.6	<b>⊙</b>	•	<b>O</b>	\$16,273
UPMC St Margaret	613	<b>O</b>	4.8	4.3	<b>⊙</b>	3.0	0	•	•	\$16,591
Warren General	115	<u></u>	5.3	6.3	·	4.5	<b>⊙</b>	•	0	\$12,365
Washington	627	•	4.8	4.6	<b>⊙</b>	3.1	0	•	•	\$10,768
Western PA Hosp/Forbes	612	<b>⊙</b>	5.7	2.6	0	5.7	<b>⊙</b>	•	•	\$15,319
Western Pennsylvania	383	•	4.8	4.9	•	3.0	•	•	•	\$16,737
Westmoreland Regional	425	•	5.2	3.4	•	3.7	•	•	•	\$11,154
Windber	118	<b>⊙</b>	4.4	2.7	<b>⊙</b>	2.7	<b>⊙</b>	•	<b>⊙</b>	\$11,161
Western Pennsylvania	19,477		5.1	4.5		4.4				\$12,473
TOTAL: Statewide	48,501		5.1	5.0		5.0				\$19,887

Significantly higher than expected.

 $\odot$ Not significantly different than expected.

0 Significantly lower than expected.

NR Not reported. Had fewer than five cases evaluated.



### **Respiratory Failure with Mechanical Ventilation**

	Cases	Mortality Rating	1 11-		Outlier	Cases	Readmi			
				Short Len	gth of Stay	Long Length of Stay		Fax Amu	For	Averege
Hospital			Length of Stay	%	Rating	%	Rating	For Any Reason	Complication or Infection	Average Charge
Aliquippa Community	14	•	13.3	0.0	<b>⊙</b>	11.1	<b>⊙</b>	•	•	\$30,392
Allegheny General	87	<b>O</b>	11.3	3.8	<u></u>	5.8	<u></u>	<b>⊙</b>	•	\$71,421
Alle-Kiski	39	<b>O</b>	8.0	3.4	<b>⊙</b>	0.0	<b>O</b>	•	•	\$26,119
Altoona Regional	67	<u></u>	8.8	11.8	•	7.8	<b>⊙</b>	•	•	\$34,762
Armstrong County Memorial	4	NR	NR	NR	NR	NR	NR	NR	NR	NR
Bon Secours	28	•	7.8	6.3	•	0.0	•	•	0	\$20,828
Bradford Regional	7	<b>O</b>	10.3	0.0	<b>⊙</b>	0.0	<b>⊙</b>	•	•	\$26,932
Brookville	3	NR	NR	NR	NR	NR	NR	NR	NR	NR
Butler Memorial	64	<b>O</b>	9.1	2.2	<b>⊙</b>	2.2	<b>O</b>	•	•	\$27,743
Canonsburg General	21	<b>O</b>	6.7	14.3	<b>⊙</b>	7.1	<b>O</b>	•	•	\$24,231
Charles Cole Memorial	5	•	NR	NR	NR	NR	NR	NR	NR	\$17,090
Clarion	14	•	7.3	0.0	•	0.0	<b>O</b>	•	0	\$19,105
Clearfield	13	•	7.4	0.0	•	0.0	•	•	0	\$14,504
Conemaugh Valley Memorial	95	<u></u>	10.9	3.2	•	11.1	•	•	<b>O</b>	\$43,132
Corry Memorial	0	NR	NR	NR	NR	NR	NR	NR	NR	NR
DuBois Regional	13	•	9.7	0.0	•	0.0	•	•	0	\$33,114
Elk Regional	6	<b>O</b>	NR	NR	NR	NR	NR	NR	NR	\$28,794
Ellwood City	5	•	NR	NR	NR	NR	NR	NR	NR	\$30,355
Frick	11	•	7.6	0.0	•	0.0	•	•	0	\$23,404
Greene County Memorial	2	NR	NR	NR	NR	NR	NR	NR	NR	NR
Hamot	129	0	8.7	10.6	•	1.0	0	•	0	\$70,995
Highlands	7	<b>O</b>	7.5	0.0	•	0.0	<b>O</b>	•	0	\$12,532
Indiana Regional	16	<b>O</b>	9.9	0.0	<b>O</b>	0.0	<b>O</b>	•	0	\$35,253
Jameson Memorial	77	<b>O</b>	10.1	1.9	<b>⊙</b>	1.9	<b>⊙</b>	•	0	\$26,504
Jefferson Regional	32	<b>O</b>	9.0	4.3	<b>⊙</b>	0.0	<b>O</b>	•	•	\$29,114
Kane Community	3	NR	NR	NR	NR	NR	NR	NR	NR	NR
Latrobe Area	39	<b>O</b>	9.2	3.7	<b>⊙</b>	3.7	<b>⊙</b>	•	0	\$32,840
Magee-Womens	5	•	NR	NR	NR	NR	NR	NR	NR	\$67,809
Meadville	19	•	13.0	0.0	<b>⊙</b>	18.2	•	•	•	\$35,913
Medical Center Beaver	55	<b>O</b>	11.0	0.0	•	2.5	•	•	<b>O</b>	\$32,543
Mercy Jeannette	16	<b>O</b>	9.5	0.0	•	0.0	•	•	•	\$25,623
Mercy Pittsburgh	102	•	10.2	7.7	•	10.3	•	•	•	\$54,494
Meyersdale Community	0	NR	NR	NR	NR	NR	NR	NR	NR	NR

Significantly higher than expected.

Not significantly different than expected.

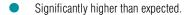
Significantly lower than expected.

NR Not reported. Had fewer than five cases evaluated.



# **Respiratory Failure with Mechanical Ventilation**

					Outlier	Cases	Readmi			
		Mortality	Length	Short Len	igth of Stay	Long Len	gth of Stay	For Any	For Complication	Average
Hospital	Cases	Rating	of Stay	%	Rating	%	Rating	Reason	or Infection	Charge
Millcreek Community	11	<u></u>	9.4	0.0	<u></u>	0.0	<u></u>	0	0	\$40,119
Miners	1	NR	NR	NR	NR	NR	NR	NR	NR	NR
Monongahela Valley	37	<b>⊙</b>	8.5	9.1	·	0.0	<b>⊙</b>	·	0	\$32,713
Nason	1	NR	NR	NR	NR	NR	NR	NR	NR	NR
Ohio Valley General	21	<u></u>	7.9	0.0	<b>⊙</b>	0.0	<b>⊙</b>	•	0	\$33,827
Punxsutawney Area	5	<b>O</b>	NR	NR	NR	NR	NR	NR	NR	\$13,321
Saint Vincent Health	76	<b>O</b>	8.8	5.8	<b>⊙</b>	3.8	<b>⊙</b>	0	0	\$72,917
Sewickley Valley	25	<u></u>	9.3	0.0	<b>⊙</b>	0.0	<b>⊙</b>	0	0	\$25,067
Sharon Regional	22	<b>O</b>	7.8	5.6	<b>⊙</b>	5.6	<b>⊙</b>	•	0	\$28,037
Somerset Center Health	16	<b>O</b>	9.3	27.3		9.1	<b>⊙</b>	•	0	\$28,344
St Clair Memorial	40	<b>O</b>	7.8	9.1	<b>⊙</b>	4.5	<b>O</b>	0	0	\$23,691
Titusville Area	6	<b>O</b>	9.6	0.0	•	0.0	•	•	0	\$22,509
Tyrone	5	<b>O</b>	NR	NR	NR	NR	NR	NR	NR	\$22,610
Uniontown	47	<b>O</b>	11.2	0.0	<b>⊙</b>	3.1	<b>O</b>	0	0	\$29,704
United Community	6	<b>O</b>	NR	NR	NR	NR	NR	NR	NR	\$11,261
UPMC Bedford	4	NR	NR	NR	NR	NR	NR	NR	NR	NR
UPMC Braddock	16	<b>O</b>	11.9	0.0	<b>⊙</b>	0.0	<b>O</b>	0	0	\$37,854
UPMC Horizon	24	<u></u>	8.7	7.1	<b>⊙</b>	0.0	<b>⊙</b>	•	0	\$32,410
UPMC McKeesport	54	<b>O</b>	9.6	18.2		0.0	<b>O</b>	•	0	\$38,773
UPMC Northwest	27	<u></u>	12.8	0.0	·	15.8	<b>⊙</b>	•	0	\$38,248
UPMC Passavant	59	<u></u>	9.1	9.1	<b>⊙</b>	0.0	<b>⊙</b>	•	0	\$50,179
UPMC Presby Shadyside	190	<b>⊙</b>	10.9	5.8	·	9.5	•	·	0	\$95,676
UPMC South Side	28	<u></u>	10.5	5.0	<u></u>	10.0	<u></u>	·	0	\$42,352
UPMC St Margaret	63	<b>⊙</b>	10.2	2.0	<u></u>	4.1	<u></u>	·	0	\$54,375
Warren General	6	<b>⊙</b>	NR	NR	NR	NR	NR	NR	NR	\$34,900
Washington	41	<b>⊙</b>	8.1	3.4	·	0.0	<b>⊙</b>	·	0	\$33,121
Western PA Hosp/Forbes	62	•	11.7	3.8	<b>⊙</b>	3.8	<b>⊙</b>	·	<b>O</b>	\$44,332
Western Pennsylvania	48	•	10.2	3.4	•	10.3	•	•	0	\$76,829
Westmoreland Regional	52	•	8.9	0.0	•	0.0	<b>⊙</b>	•	0	\$28,022
Windber	6	•	7.3	20.0	•	0.0	<b>⊙</b>	•	•	\$21,361
Western Pennsylvania	2,024		9.7	5.2		4.4				\$45,703
TOTAL: Statewide	5,521		10.0	5.0		5.0				\$69,323



 $<sup>\</sup>odot$ Not significantly different than expected.

<sup>0</sup> Significantly lower than expected.

Not reported. Had fewer than five cases evaluated.



# **Respiratory Failure without Mechanical Ventilation**

					Outlier	Cases	Readmi	,		
		Mautalita	1	Short Len	gth of Stay	Long Len	gth of Stay	F A	For	A
Hospital	Cases	Mortality Rating	Length of Stay	%	Rating	%	Rating	For Any Reason	Complication or Infection	Average Charge
Aliquippa Community	6	<b>⊙</b>	NR	NR	NR	NR	NR	NR	NR	\$17,834
Allegheny General	34	<u></u>	6.2	19.4	•	9.7	<u></u>	<b>⊙</b>	0	\$24,584
Alle-Kiski	162	<b>O</b>	6.0	4.1	<b>O</b>	2.1	<b>O</b>	<b>⊙</b>	0	\$16,707
Altoona Regional	35		6.5	13.6	<b>O</b>	4.5	<b>⊙</b>	<b>⊙</b>	0	\$14,575
Armstrong County Memorial	9	•	8.3	0.0	<b>O</b>	0.0	<b>O</b>	•	0	\$11,406
Bon Secours	3	NR	NR	NR	NR	NR	NR	NR	NR	NR
Bradford Regional	5	<b>⊙</b>	6.8	20.0	<b>O</b>	20.0	<b>⊙</b>	NR	NR	\$17,310
Brookville	9	•	6.7	0.0	<b>O</b>	0.0	<b>O</b>	•	0	\$9,006
Butler Memorial	110	<b>O</b>	6.5	2.0	<b>O</b>	1.0	<b>⊙</b>	<b>⊙</b>	0	\$13,860
Canonsburg General	53	<b>O</b>	5.7	11.9	<b>O</b>	2.4	<b>O</b>	•	0	\$18,510
Charles Cole Memorial	11	•	5.6	0.0	<b>O</b>	0.0	<b>O</b>	•	0	\$8,964
Clarion	11	•	4.9	0.0	•	0.0	<b>O</b>	•	0	\$9,035
Clearfield	20	•	4.7	0.0	•	0.0	•	•	0	\$9,470
Conemaugh Valley Memorial	151	0	6.4	4.3	<b>O</b>	3.6	<b>⊙</b>	•	0	\$18,811
Corry Memorial	4	NR	NR	NR	NR	NR	NR	NR	NR	NR
DuBois Regional	19	•	5.7	6.3	<b>O</b>	0.0	•	•	0	\$15,041
Elk Regional	20	•	5.8	5.9	<b>O</b>	0.0	<b>O</b>	•	0	\$12,967
Ellwood City	8	•	NR	NR	NR	NR	NR	NR	NR	\$12,019
Frick	33	•	6.4	0.0	•	9.7	•	•	0	\$14,836
Greene County Memorial	2	NR	NR	NR	NR	NR	NR	NR	NR	NR
Hamot	217	0	5.2	6.7	<b>O</b>	2.9	<b>O</b>	•	0	\$23,428
Highlands	2	NR	NR	NR	NR	NR	NR	NR	NR	NR
Indiana Regional	12	•	6.3	0.0	<b>O</b>	0.0	<b>O</b>	•	0	\$16,055
Jameson Memorial	37	<b>⊙</b>	6.6	7.1	<b>O</b>	3.6	<b>⊙</b>	•	0	\$13,544
Jefferson Regional	58	<b>O</b>	6.9	11.5		7.7	<b>O</b>	<b>⊙</b>	0	\$12,310
Kane Community	14	<b>⊙</b>	6.3	0.0	<b>⊙</b>	0.0	<u></u>	<b>⊙</b>	0	\$12,547
Latrobe Area	101	•	6.5	4.3	<b>O</b>	8.7	<b>O</b>	•	•	\$16,743
Magee-Womens	1	NR	NR	NR	NR	NR	NR	NR	NR	NR
Meadville	14	•	4.4	10.0	<b>O</b>	0.0	<b>O</b>	•	0	\$13,300
Medical Center Beaver	51	<b>O</b>	8.0	0.0	<b>O</b>	14.6	•	•	<b>O</b>	\$16,292
Mercy Jeannette	36	<b>O</b>	7.2	3.0	<b>O</b>	0.0	•	•	0	\$14,142
Mercy Pittsburgh	37	•	7.2	3.1	•	6.3	•	•	•	\$30,259
Meyersdale Community	4	NR	NR	NR	NR	NR	NR	NR	NR	NR

Significantly higher than expected.

Not significantly different than expected.


Significantly lower than expected.

NR Not reported. Had fewer than five cases evaluated.



### **Respiratory Failure without Mechanical Ventilation**

					Outlier	Cases	Readmi			
		Mortality	Longth	Short Len	igth of Stay	Long Len	gth of Stay	Eax Any	For	Λυοκοπο
Hospital	Cases	Rating	Length of Stay	%	Rating	%	Rating	For Any Reason	Complication or Infection	Average Charge
Millcreek Community	8	<u></u>	5.1	0.0	<b>⊙</b>	0.0	<u></u>	•	0	\$15,587
Miners	2	NR	NR	NR	NR	NR	NR	NR	NR	NR
Monongahela Valley	33	<b>⊙</b>	5.8	3.4	<b>⊙</b>	0.0	<b>⊙</b>	•	0	\$18,577
Nason	2	NR	NR	NR	NR	NR	NR	NR	NR	NR
Ohio Valley General	2	NR	NR	NR	NR	NR	NR	NR	NR	NR
Punxsutawney Area	29	0	7.0	3.4	•	3.4	<b>⊙</b>	•	0	\$10,614
Saint Vincent Health	54	<b>⊙</b>	7.1	2.3	·	2.3	<b>⊙</b>	•	0	\$31,929
Sewickley Valley	23	<u></u>	6.2	5.9	•	0.0	<b>⊙</b>	•	0	\$11,396
Sharon Regional	19	<b>O</b>	4.7	7.7	•	7.7	<b>⊙</b>	•	0	\$10,409
Somerset Center Health	62	<b>O</b>	7.1	3.5	•	5.3	<b>⊙</b>	•	0	\$12,335
St Clair Memorial	36	<b>O</b>	5.7	11.5	•	3.8	<b>O</b>	0	0	\$18,442
Titusville Area	6	<b>O</b>	4.3	0.0	•	0.0	•	•	0	\$7,603
Tyrone	3	NR	NR	NR	NR	NR	NR	NR	NR	NR
Uniontown	45	<b>O</b>	6.5	2.4	•	2.4	<b>O</b>	0	0	\$10,009
United Community	5	<b>O</b>	NR	NR	NR	NR	NR	NR	NR	\$11,294
UPMC Bedford	9	<b>O</b>	NR	NR	NR	NR	NR	NR	NR	\$9,031
UPMC Braddock	14	<b>O</b>	6.3	0.0	•	8.3	<b>O</b>	•	0	\$19,673
UPMC Horizon	64	•	5.7	8.5	•	3.4	•	•	0	\$12,852
UPMC McKeesport	225	0	6.1	4.7	•	1.4	0	•	0	\$18,818
UPMC Northwest	44	•	5.5	0.0	•	3.2	<b>O</b>	•	0	\$8,173
UPMC Passavant	190	<b>O</b>	7.1	4.2	•	9.1	•	•	0	\$23,440
UPMC Presby Shadyside	88	•	6.8	6.0	•	6.0	•	•	0	\$37,544
UPMC South Side	9	<b>O</b>	4.9	16.7	•	0.0	<b>O</b>	•	0	\$14,817
UPMC St Margaret	34	0	6.3	9.1	•	3.0	<b>⊙</b>	•	0	\$27,656
Warren General	10	<b>O</b>	6.2	0.0	•	0.0	<b>O</b>	•	0	\$13,928
Washington	5	<u></u>	3.3	40.0	•	0.0	<b>⊙</b>	•	0	\$9,626
Western PA Hosp/Forbes	44	•	7.4	2.9	•	8.8	•	•	0	\$22,787
Western Pennsylvania	23	•	7.4	5.0	•	0.0	•	•	0	\$26,020
Westmoreland Regional	82	•	6.8	2.9	•	5.9	<b>⊙</b>	•	•	\$16,640
Windber	10	•	6.4	0.0	•	0.0	•	•	•	\$9,558
Western Pennsylvania	2,492		6.3	5.1		4.1				\$18,089
TOTAL: Statewide	6,331		6.4	5.0		5.0				\$25,254



 $<sup>\</sup>odot$ Not significantly different than expected.

<sup>0</sup> Significantly lower than expected.

Not reported. Had fewer than five cases evaluated.



# Septicemia

#### **Outlier Cases**

								1
		Mortality	Longth	Short Length of Stay		Long Len	gth of Stay	Average
Hospital	Cases	Rating	Length of Stay	%	Rating	%	Rating	Charge
Aliquippa Community	39	·	9.0	0.0	<b>O</b>	9.7	<b>⊙</b>	\$15,630
Allegheny General	143	•	8.0	9.1	<b>⊙</b>	9.1	•	\$34,003
Alle-Kiski	262	•	6.9	6.0	•	2.3	•	\$16,481
Altoona Regional	145	<b>⊙</b>	6.1	6.4	<b>⊙</b>	0.9	0	\$15,568
Armstrong County Memorial	113	<u> </u>	7.5	3.1	<b>O</b>	2.0	<b>⊙</b>	\$11,445
Bon Secours	47		6.8	3.4	<b>O</b>	3.4	<b>⊙</b>	\$14,704
Bradford Regional	68	<u></u>	7.2	1.9	<u></u>	5.6	<u></u>	\$12,882
Brookville	19	<u></u>	7.0	0.0	<u></u>	0.0	<b>⊙</b>	\$8,435
Butler Memorial	169	0	6.7	1.3	0	2.0	<b>⊙</b>	\$14,428
Canonsburg General	85	<u></u>	6.2	4.6	<b>⊙</b>	0.0	<u></u>	\$15,462
Charles Cole Memorial	52	<u></u>	5.8	0.0	<u></u>	0.0	<b>⊙</b>	\$7,635
Clarion	59	<u></u>	5.6	10.0	<b>⊙</b>	2.0	<b>⊙</b>	\$11,216
Clearfield	131	0	6.1	4.1	<b>O</b>	1.6	<b>⊙</b>	\$11,266
Conemaugh Valley Memorial	321	<u></u>	7.1	3.8	<u></u>	5.3	<b>⊙</b>	\$18,880
Corry Memorial	46	<u></u>	4.6	4.9	<u></u>	0.0	<u></u>	\$8,171
DuBois Regional	93	<u></u>	6.1	13.4		1.2	<b>⊙</b>	\$16,159
Elk Regional	83	<u></u>	5.5	7.2	<b>⊙</b>	1.4	<u></u>	\$10,746
Ellwood City	22	<u></u>	7.1	0.0	<b>⊙</b>	5.0	<u></u>	\$11,726
Frick	149	<u></u>	6.5	4.7	<b>O</b>	2.3	<b>⊙</b>	\$12,542
Greene County Memorial	26	<b>⊙</b>	5.0	4.5	<b>⊙</b>	0.0	<b>⊙</b>	\$9,550
Hamot	196	0	6.1	15.9		4.1	<u></u>	\$22,488
Highlands	67	<b>⊙</b>	4.9	1.6	<b>O</b>	0.0	<b>⊙</b>	\$6,188
Indiana Regional	156	<u></u>	5.2	6.4	<b>⊙</b>	0.0	0	\$11,975
Jameson Memorial	140	<b>⊙</b>	6.7	6.3	•	1.8	<b>⊙</b>	\$12,022
Jefferson Regional	227	•	7.1	6.5	<b>O</b>	3.5	<b>⊙</b>	\$13,013
Kane Community	29	0	6.1	10.3	<b>O</b>	3.4	<b>⊙</b>	\$11,532
Latrobe Area	322	0	6.4	2.4	0	1.7	0	\$14,806
Magee-Womens	5	•	NR	NR	NR	NR	NR	\$49,981
Meadville	155	•	6.6	2.9	•	2.2	•	\$11,094
Medical Center Beaver	108	•	7.7	1.3	•	5.1	•	\$16,087
Mercy Jeannette	157	•	6.5	1.5	•	3.0	•	\$11,953
Mercy Pittsburgh	100	•	8.6	4.9	•	3.7	•	\$30,187
Meyersdale Community	7	•	3.8	0.0	0	0.0	•	\$4,719

- Significantly higher than expected.
- $\odot$ Not significantly different than expected.
- 0 Significantly lower than expected.
- Not reported. Had fewer than five cases evaluated.



# **Septicemia**

#### **Outlier Cases**

					Outilei	Uasus		,
		Mortality	Length	Short Ler	gth of Stay	Long Len	gth of Stay	Avorago
Hospital	Cases	Rating	of Stay	%	Rating	%	Rating	Average Charge
Millcreek Community	5		NR	NR	NR	NR	NR	\$16,715
Miners	35	•	6.6	0.0	<b>⊙</b>	0.0	•	\$15,180
Monongahela Valley	224	<b>⊙</b>	7.3	3.0	<b>⊙</b>	3.5	•	\$16,965
Nason	10		6.1	0.0	<b>⊙</b>	0.0	<b>⊙</b>	\$9,234
Ohio Valley General	28	·	8.1	0.0	<b>⊙</b>	4.5	·	\$16,128
Punxsutawney Area	25	·	7.3	0.0	<b>⊙</b>	0.0	<b>⊙</b>	\$8,896
Saint Vincent Health	92	<b>⊙</b>	6.7	7.5	<u></u>	7.5	<b>⊙</b>	\$28,803
Sewickley Valley	57	·	8.2	0.0	<b>⊙</b>	5.8	·	\$18,197
Sharon Regional	111	·	8.0	2.0	<b>⊙</b>	12.1	•	\$15,331
Somerset Center Health	105	<b>⊙</b>	7.6	3.8	<u></u>	2.5	<b>⊙</b>	\$11,857
St Clair Memorial	145	<b>⊙</b>	6.8	6.5	<b>⊙</b>	3.7	<b>⊙</b>	\$17,076
Titusville Area	15	·	7.2	0.0	<b>⊙</b>	7.7	·	\$10,003
Tyrone	10	<b>⊙</b>	7.8	14.3	<u></u>	14.3	<b>⊙</b>	\$11,672
Uniontown	64	·	7.6	4.1	<u></u>	4.1	<u></u>	\$12,100
United Community	31	•	6.8	0.0	<b>O</b>	0.0	<b>O</b>	\$11,959
UPMC Bedford	20	<b>⊙</b>	4.7	15.8	<b>O</b>	0.0	<b>O</b>	\$6,941
UPMC Braddock	62	•	6.6	2.0	•	0.0	•	\$17,296
UPMC Horizon	162	0	6.1	8.3	•	0.7	0	\$13,419
UPMC McKeesport	242	0	7.0	6.5	<b>O</b>	3.0	<b>O</b>	\$21,503
UPMC Northwest	116	•	5.6	6.7	•	1.1	•	\$9,882
UPMC Passavant	163	•	7.3	3.9	•	2.4	•	\$24,777
UPMC Presby Shadyside	480	<b>⊙</b>	7.8	6.0	<b>O</b>	8.4		\$40,128
UPMC South Side	90	•	7.5	2.9	•	1.4	•	\$23,679
UPMC St Margaret	218	0	6.4	8.2	•	1.6	0	\$25,130
Warren General	35	•	6.4	3.1	•	0.0	•	\$14,223
Washington	119	•	6.6	3.2	•	2.2	•	\$15,409
Western PA Hosp/Forbes	225	•	7.2	3.3	•	4.4	•	\$18,002
Western Pennsylvania	139	•	6.9	7.6	•	5.7	•	\$29,259
Westmoreland Regional	215	<b>⊙</b>	6.9	3.8	<b>O</b>	2.2	<b>O</b>	\$16,628
Windber	31	•	4.7	7.7	•	0.0	•	\$12,312
Western Pennsylvania	7,108		6.8	5.1		3.3		\$17,608
TOTAL: Statewide	18,409		7.3	5.0		5.0		\$30,119

Significantly higher than expected.

 $\odot$ Not significantly different than expected.

0 Significantly lower than expected.

Not reported. Had fewer than five cases evaluated.



### **Stomach and Intestinal Bleeding**

					Outlier	Cases	Readmi	,		
		Mortality	Longth	Short Ler	ngth of Stay	Long Len	gth of Stay	For Any	For Complication	Averene
Hospital	Cases	Rating	Length of Stay	%	Rating	%	Rating	For Any Reason	or Infection	Average Charge
Aliquippa Community	57	<u></u>	4.8	3.6	<b>⊙</b>	7.1	<u></u>	·	•	\$10,254
Allegheny General	235	<b>⊙</b>	4.3	6.2	•	7.1	•	•	0	\$20,455
Alle-Kiski	221	<b>⊙</b>	4.0	2.8	•	2.3	<b>⊙</b>	•	•	\$14,113
Altoona Regional	233	<b>⊙</b>	4.2	5.3	•	6.2	<b>⊙</b>	•	•	\$12,532
Armstrong County Memorial	84	•	5.0	1.2	<u> </u>	9.8	<b>⊙</b>	•	<b>O</b>	\$9,814
Bon Secours	66	•	5.0	3.1	•	7.8	•	•	0	\$10,936
Bradford Regional	51	<b>⊙</b>	4.2	6.0	•	2.0	<b>⊙</b>	•	•	\$9,238
Brookville	48	•	3.8	6.4	<u> </u>	0.0	<b>⊙</b>	•	<b>O</b>	\$7,380
Butler Memorial	170	•	3.9	5.4	•	1.8	•	•	<b>O</b>	\$9,124
Canonsburg General	105	•	4.1	6.9	•	2.9	•	•	•	\$12,817
Charles Cole Memorial	40	•	4.4	0.0	•	5.0	•	•	<b>O</b>	\$9,335
Clarion	45	•	3.6	2.3	•	4.5	•	•	<b>O</b>	\$8,108
Clearfield	52	•	3.8	3.9	•	0.0	•	•	•	\$10,192
Conemaugh Valley Memorial	209	•	4.3	2.5	•	5.9	•	•	<b>O</b>	\$14,416
Corry Memorial	22	•	3.7	4.8	•	0.0	•	•	<b>O</b>	\$7,342
DuBois Regional	79	•	3.8	2.6	•	0.0	0	•	•	\$12,796
Elk Regional	60	•	3.7	5.1	<u> </u>	0.0	<b>⊙</b>	•	0	\$8,606
Ellwood City	37	•	4.0	2.7	•	2.7	•	•	0	\$7,157
Frick	67	<b>O</b>	4.2	1.5	•	4.5	<b>⊙</b>	0	•	\$9,238
Greene County Memorial	38	•	3.3	10.8	•	2.7	•	•	0	\$6,764
Hamot	179	0	4.0	8.4	<b>⊙</b>	3.9	<b>⊙</b>	•	0	\$16,526
Highlands	33	<b>⊙</b>	3.2	12.1	•	6.1	<b>⊙</b>	<b>⊙</b>	•	\$6,377
Indiana Regional	161	<b>⊙</b>	4.1	5.0	•	1.3	0	•	0	\$12,246
Jameson Memorial	192	<u></u>	4.2	5.9	<b>⊙</b>	3.2	<b>⊙</b>	·	•	\$10,651
Jefferson Regional	247	<b>⊙</b>	4.3	5.4	<b>⊙</b>	5.4	<b>⊙</b>	<b>⊙</b>	•	\$9,412
Kane Community	26	<b>⊙</b>	4.0	7.7	<b>⊙</b>	0.0	<u></u>	·	•	\$9,884
Latrobe Area	148	<b>⊙</b>	3.7	7.5	<b>⊙</b>	5.5	<b>⊙</b>	•	0	\$9,785
Magee-Womens	12	<b>⊙</b>	2.5	25.0	•	0.0	<b>⊙</b>	<b>⊙</b>	•	\$13,154
Meadville	122	<b>⊙</b>	4.1	5.0	<b>⊙</b>	5.8	<b>⊙</b>	·	0	\$8,541
Medical Center Beaver	175	•	4.7	1.2	0	4.7	<b>⊙</b>	•	•	\$11,362
Mercy Jeannette	121	•	4.1	7.8	•	5.2	•	•	•	\$10,416
Mercy Pittsburgh	181	<b>⊙</b>	4.5	4.5	<b>⊙</b>	6.3	<b>⊙</b>	<b>⊙</b>	•	\$17,832
Meyersdale Community	7	<b>⊙</b>	2.7	0.0	<u></u>	0.0	•	•	0	\$3,936

Significantly higher than expected.

Not significantly different than expected.

Significantly lower than expected.

NR Not reported. Had fewer than five cases evaluated.



### **Stomach and Intestinal Bleeding**

					Outlier	Cases	Readmi			
		Mortality	Length	Short Len	igth of Stay	Long Len	gth of Stay	For Any	For Complication	Λυοκοσο
Hospital	Cases	Rating	of Stay	%	Rating	%	Rating	Reason	or Infection	Average Charge
Millcreek Community	33	<u></u>	4.6	6.1	<u></u>	0.0	<u></u>	0	0	\$15,581
Miners	19	<u></u>	4.0	5.3	<b>⊙</b>	5.3	<b>⊙</b>	•	0	\$10,312
Monongahela Valley	169	•	4.8	3.7	<b>⊙</b>	3.7	<b>⊙</b>	0	0	\$12,610
Nason	30	<u></u>	3.9	6.7	<b>⊙</b>	3.3	<b>⊙</b>	0	0	\$7,910
Ohio Valley General	64	<u></u>	3.9	4.8	<b>⊙</b>	1.6	<b>⊙</b>	•	0	\$9,920
Punxsutawney Area	34	<b>⊙</b>	5.0	0.0	<b>⊙</b>	9.4	<b>⊙</b>	•	0	\$7,685
Saint Vincent Health	177	<u></u>	4.4	6.9	<b>⊙</b>	3.4	<b>⊙</b>	0	0	\$22,274
Sewickley Valley	121	<u> </u>	3.9	2.5	<b>⊙</b>	0.0	0	0	0	\$9,937
Sharon Regional	153	•	4.8	2.0	•	10.8	•	•	0	\$13,387
Somerset Center Health	51	•	5.0	0.0	•	12.0		•	0	\$13,148
St Clair Memorial	208	<u> </u>	4.3	4.5	<b>⊙</b>	3.5	<b>O</b>	0	0	\$12,412
Titusville Area	38	•	3.7	5.4	•	0.0	•	•	0	\$6,528
Tyrone	1	NR	NR	NR	NR	NR	NR	NR	NR	NR
Uniontown	217	•	4.3	7.1	<u> </u>	5.2	•	•	0	\$8,810
United Community	75	•	3.5	4.1	<b>O</b>	0.0	0	0	0	\$8,931
UPMC Bedford	37	•	2.7	13.9		0.0	•	•	0	\$6,331
UPMC Braddock	74	<u> </u>	4.6	5.5	<b>⊙</b>	4.1	<b>O</b>	0	0	\$14,354
UPMC Horizon	143	•	4.2	6.3	<b>O</b>	3.5	<b>O</b>	0	0	\$10,682
UPMC McKeesport	199	•	4.5	3.6	•	3.6	•	•	•	\$14,464
UPMC Northwest	113	•	3.7	6.3	•	1.8	•	•	0	\$6,824
UPMC Passavant	248	•	4.5	7.9	•	5.0	•	•	0	\$16,229
UPMC Presby Shadyside	594	•	4.2	5.3	•	6.5	•	•	•	\$27,831
UPMC South Side	86	•	5.2	1.2	<b>⊙</b>	7.3	•	•	0	\$15,727
UPMC St Margaret	242	•	3.8	6.3	•	2.1	0	•	0	\$14,209
Warren General	57	•	4.9	1.8	•	3.6	•	•	0	\$11,797
Washington	278	•	4.4	5.6	•	4.5	•	•	0	\$12,545
Western PA Hosp/Forbes	232	•	3.9	6.6	•	1.8	0	•	<b>O</b>	\$11,229
Western Pennsylvania	201	•	4.2	3.6	•	5.1	•	•	•	\$19,726
Westmoreland Regional	155	•	3.8	6.6	•	2.6	•	•	0	\$10,216
Windber	45	•	2.7	7.0	•	0.0	•	•	0	\$8,410
Western Pennsylvania	7,755		4.2	5.1		4.3				\$13,380
TOTAL: Statewide	21,334		4.3	5.0		5.0				\$20,562

Significantly higher than expected.

• Not significantly different than expected.

Significantly lower than expected.

NR Not reported. Had fewer than five cases evaluated.



### Stroke - Hemorrhagic


					Outlier	Cases	Readmi	_		
		Mortality	Longth	Short Len	ngth of Stay	Long Len	gth of Stay	Eax Any	For	Averene
Hospital	Cases	Rating	Length of Stay	%	Rating	%	Rating	For Any Reason	Complication or Infection	Average Charge
Aliquippa Community	3	NR	NR	NR	NR	NR	NR	NR	NR	NR
Allegheny General	171	<u></u>	7.3	2.5	•	5.1	<b>⊙</b>	•	0	\$33,138
Alle-Kiski	21	<b>O</b>	5.4	0.0	•	0.0	<b>⊙</b>	•	•	\$11,790
Altoona Regional	52	<b>O</b>	6.4	5.1	•	2.6	<b>⊙</b>	•	•	\$17,640
Armstrong County Memorial	7	<b>O</b>	NR	NR	NR	NR	NR	NR	NR	\$8,949
Bon Secours	5	<b>O</b>	NR	NR	NR	NR	NR	NR	NR	\$11,097
Bradford Regional	7	•	NR	NR	NR	NR	NR	NR	NR	\$9,895
Brookville	1	NR	NR	NR	NR	NR	NR	NR	NR	NR
Butler Memorial	7	•	4.1	0.0	•	0.0	•	•	<b>O</b>	\$11,264
Canonsburg General	3	NR	NR	NR	NR	NR	NR	NR	NR	NR
Charles Cole Memorial	4	NR	NR	NR	NR	NR	NR	NR	NR	NR
Clarion	4	NR	NR	NR	NR	NR	NR	NR	NR	NR
Clearfield	2	NR	NR	NR	NR	NR	NR	NR	NR	NR
Conemaugh Valley Memorial	44	<b>⊙</b>	6.9	0.0	<b>⊙</b>	9.7	<b>⊙</b>	•	<b>O</b>	\$16,829
Corry Memorial	2	NR	NR	NR	NR	NR	NR	NR	NR	NR
DuBois Regional	5	•	NR	NR	NR	NR	NR	NR	NR	\$7,205
Elk Regional	4	NR	NR	NR	NR	NR	NR	NR	NR	NR
Ellwood City	1	NR	NR	NR	NR	NR	NR	NR	NR	NR
Frick	5	•	NR	NR	NR	NR	NR	NR	NR	\$10,872
Greene County Memorial	0	NR	NR	NR	NR	NR	NR	NR	NR	NR
Hamot	60	<b>⊙</b>	5.6	12.2	•	0.0	•	•	<b>O</b>	\$22,911
Highlands	2	NR	NR	NR	NR	NR	NR	NR	NR	NR
Indiana Regional	3	NR	NR	NR	NR	NR	NR	NR	NR	NR
Jameson Memorial	18	<b>⊙</b>	6.7	0.0	•	8.3	•	0	<b>O</b>	\$10,126
Jefferson Regional	16	•	4.1	0.0	•	0.0	•	•	•	\$6,913
Kane Community	0	NR	NR	NR	NR	NR	NR	NR	NR	NR
Latrobe Area	3	NR	NR	NR	NR	NR	NR	NR	NR	NR
Magee-Womens	0	NR	NR	NR	NR	NR	NR	NR	NR	NR
Meadville	5	<b>O</b>	NR	NR	NR	NR	NR	NR	NR	\$11,023
Medical Center Beaver	22	•	6.2	8.3	<u> </u>	8.3	•	•	·	\$9,267
Mercy Jeannette	4	NR	NR	NR	NR	NR	NR	NR	NR	NR
Mercy Pittsburgh	65	<b>O</b>	6.9	9.8	•	7.3	•	•	<b>O</b>	\$34,118
Meyersdale Community	1	NR	NR	NR	NR	NR	NR	NR	NR	NR

- Significantly higher than expected.
- $\odot$ Not significantly different than expected.
- 0 Significantly lower than expected.
- Not reported. Had fewer than five cases evaluated.



### Stroke - Hemorrhagic

					Outlier	Cases		Readmi		
		Mortality	Longth	Short Len	igth of Stay	Long Len	gth of Stay	For Any	For Complication	Averen
Hospital	Cases	Rating	Length of Stay	%	Rating	%	Rating	For Any Reason	or Infection	Average Charge
Millcreek Community	0	NR	NR	NR	NR	NR	NR	NR	NR	NR
Miners	1	NR	NR	NR	NR	NR	NR	NR	NR	NR
Monongahela Valley	28	<b>⊙</b>	6.4	5.0	•	10.0	•	•	<b>O</b>	\$13,167
Nason	3	NR	NR	NR	NR	NR	NR	NR	NR	NR
Ohio Valley General	4	NR	NR	NR	NR	NR	NR	NR	NR	NR
Punxsutawney Area	3	NR	NR	NR	NR	NR	NR	NR	NR	NR
Saint Vincent Health	23	•	5.1	0.0	•	0.0	•	•	<b>O</b>	\$26,006
Sewickley Valley	8	•	NR	NR	NR	NR	NR	NR	NR	\$5,935
Sharon Regional	17	•	7.4	11.1	•	22.2	•	•	<b>O</b>	\$10,724
Somerset Center Health	2	NR	NR	NR	NR	NR	NR	NR	NR	NR
St Clair Memorial	22	<b>⊙</b>	4.3	21.4	•	0.0	<b>⊙</b>	•	<b>O</b>	\$9,938
Titusville Area	3	NR	NR	NR	NR	NR	NR	NR	NR	NR
Tyrone	0	NR	NR	NR	NR	NR	NR	NR	NR	NR
Uniontown	6	<b>⊙</b>	NR	NR	NR	NR	NR	NR	NR	\$5,234
United Community	7	•	NR	NR	NR	NR	NR	NR	NR	\$4,687
UPMC Bedford	3	NR	NR	NR	NR	NR	NR	NR	NR	NR
UPMC Braddock	7	<b>⊙</b>	4.7	20.0	<b>⊙</b>	0.0	<b>⊙</b>	NR	NR	\$12,624
UPMC Horizon	6	<u> </u>	NR	NR	NR	NR	NR	NR	NR	\$9,030
UPMC McKeesport	10	<b>⊙</b>	7.6	0.0	<b>⊙</b>	0.0	<b>⊙</b>	•	<b>O</b>	\$16,857
UPMC Northwest	6	•	NR	NR	NR	NR	NR	NR	NR	\$7,467
UPMC Passavant	20	<u> </u>	5.6	12.5	<b>⊙</b>	12.5	<b>⊙</b>	0	<b>O</b>	\$20,540
UPMC Presby Shadyside	313	•	5.8	3.0	•	5.1	•	•	<b>O</b>	\$44,799
UPMC South Side	6	•	3.4	0.0	<u> </u>	0.0	•	•	<b>O</b>	\$9,019
UPMC St Margaret	23	•	4.8	4.8	•	0.0	•	0	<b>O</b>	\$21,806
Warren General	3	NR	NR	NR	NR	NR	NR	NR	NR	NR
Washington	10	•	3.9	14.3	•	0.0	•	•	<b>O</b>	\$7,709
Western PA Hosp/Forbes	9	<b>⊙</b>	4.7	0.0	•	0.0	<b>⊙</b>	•	<b>⊙</b>	\$9,531
Western Pennsylvania	27	<b>⊙</b>	5.0	5.3	•	0.0	<b>⊙</b>	•	<b>⊙</b>	\$29,160
Westmoreland Regional	10	<b>⊙</b>	5.2	0.0	•	0.0	<b>⊙</b>	•	<b>O</b>	\$9,868
Windber	0	NR	NR	NR	NR	NR	NR	NR	NR	NR
Western Pennsylvania	1,135		6.0	4.9		4.5				\$26,428
TOTAL: Statewide	3,636		6.3	5.0		5.0				\$36,044



<sup>•</sup> Not significantly different than expected.

Significantly lower than expected.

NR Not reported. Had fewer than five cases evaluated.



### Stroke - Non-Hemorrhagic

					Outlier	Cases	Readmi			
		Martality	Lamadh	Short Ler	ngth of Stay	Long Len	gth of Stay	Fa:: A :::	For	Averene
Hospital	Cases	Mortality Rating	Length of Stay	%	Rating	%	Rating	For Any Reason	Complication or Infection	Average Charge
Aliquippa Community	21	<b>⊙</b>	5.3	0.0	<b>⊙</b>	0.0	<b>O</b>	•	0	\$10,625
Allegheny General	259	<u></u>	5.7	2.5	•	7.5	<b>O</b>	•	0	\$26,454
Alle-Kiski	160	<b>⊙</b>	4.7	5.2	<b>⊙</b>	1.9	<b>O</b>	•	•	\$15,521
Altoona Regional	166	•	4.8	6.6	<b>⊙</b>	2.6	•	•	•	\$15,818
Armstrong County Memorial	83	<b>⊙</b>	4.6	5.1	<b>⊙</b>	1.3	<b>O</b>	<b>⊙</b>	<b>O</b>	\$7,970
Bon Secours	60		6.1	1.9	<b>⊙</b>	11.5		•	0	\$11,728
Bradford Regional	43	<b>⊙</b>	4.9	4.7	<b>⊙</b>	0.0	<b>O</b>	•	0	\$11,723
Brookville	33	<u></u>	3.8	9.4	<b>⊙</b>	0.0	<b>⊙</b>	<b>⊙</b>	0	\$6,919
Butler Memorial	179	<b>O</b>	4.5	7.2	•	2.4	<b>O</b>	•	0	\$11,222
Canonsburg General	63	<b>⊙</b>	6.1	1.8	•	5.3	<b>O</b>	•	0	\$17,634
Charles Cole Memorial	29		5.2	0.0	•	8.3	<b>O</b>	•	0	\$9,583
Clarion	40	<b>⊙</b>	2.9	10.5	•	0.0	<b>O</b>	•	0	\$6,290
Clearfield	38	<b>O</b>	4.3	10.8	•	2.7	<b>O</b>	•	0	\$11,239
Conemaugh Valley Memorial	206	•	5.4	5.8	•	4.2	<b>O</b>	0	0	\$16,161
Corry Memorial	23	<b>O</b>	4.0	9.5	•	0.0	<b>O</b>	•	0	\$7,552
DuBois Regional	78	<b>O</b>	4.1	6.9	•	1.4	<b>O</b>	•	0	\$13,032
Elk Regional	36	<b>⊙</b>	3.7	14.7	•	0.0	<b>O</b>	•	0	\$9,386
Ellwood City	20	<b>⊙</b>	4.3	11.1	•	0.0	<b>O</b>	•	0	\$7,235
Frick	96	<b>O</b>	5.5	5.7	•	2.3	<b>O</b>	•	0	\$12,198
Greene County Memorial	15	<b>O</b>	3.5	13.3	•	0.0	<b>O</b>	•	0	\$7,572
Hamot	222	<b>⊙</b>	4.4	7.6	•	1.9	0	•	0	\$22,214
Highlands	33	<b>O</b>	3.8	16.1	•	3.2	<b>O</b>	•	0	\$6,952
Indiana Regional	109	•	4.5	2.9	•	0.0	0	•	0	\$11,564
Jameson Memorial	148	•	4.5	8.8	•	2.9	<b>O</b>	•	0	\$11,614
Jefferson Regional	264	<b>O</b>	4.9	4.3	•	2.0	0	•	0	\$9,684
Kane Community	15	<b>⊙</b>	3.8	13.3	•	0.0	<b>O</b>	•	0	\$9,747
Latrobe Area	106	•	4.7	3.0	•	1.0	<b>O</b>	•	0	\$12,654
Magee-Womens	0	NR	NR	NR	NR	NR	NR	NR	NR	NR
Meadville	89	<b>⊙</b>	5.4	1.2	•	2.4	<b>O</b>	•	0	\$10,231
Medical Center Beaver	174	<b>O</b>	5.3	6.5	•	4.2	<b>O</b>	•	<b>O</b>	\$11,494
Mercy Jeannette	91	•	5.2	2.4	•	6.0	<b>O</b>	•	0	\$12,104
Mercy Pittsburgh	239	<b>O</b>	5.7	5.4	•	9.0	•	•	0	\$27,157
Meyersdale Community	11	•	3.5	9.1	<b>⊙</b>	0.0	•	•	·	\$7,639

Significantly higher than expected.  $\odot$ 

Not significantly different than expected.

0 Significantly lower than expected.

Not reported. Had fewer than five cases evaluated.



### Stroke - Non-Hemorrhagic

					Outlier	Cases		Readmission Rating		
		Mortolity	Length	Short Length of Stay		Long Length of Stay		For Any	For Complication	Averege
Hospital	Cases	Mortality Rating	of Stay	%	Rating	%	Rating	For Any Reason	or Infection	Average Charge
Millcreek Community	24	•	5.3	4.5	•	4.5	•	•	•	\$13,125
Miners	12	<b>⊙</b>	5.0	0.0	<b>⊙</b>	0.0	<b>⊙</b>	•		\$14,483
Monongahela Valley	143	0	5.8	3.6	•	7.1	•	•	•	\$16,558
Nason	32		4.1	0.0	•	0.0	•	•	•	\$7,859
Ohio Valley General	48	<b>⊙</b>	5.1	6.3	<b>⊙</b>	4.2	<b>⊙</b>	•	•	\$15,047
Punxsutawney Area	44	<b>⊙</b>	5.9	0.0	<b>⊙</b>	4.7	<b>⊙</b>	•	•	\$8,508
Saint Vincent Health	189	•	4.6	6.9	<b>⊙</b>	3.5	<b>⊙</b>	•	0	\$27,093
Sewickley Valley	125	<b>⊙</b>	4.4	7.1	<b>⊙</b>	0.9	0	·	0	\$12,397
Sharon Regional	85	<u></u>	5.1	2.5	·	3.8	<b>⊙</b>	•	0	\$16,111
Somerset Center Health	54	<u></u>	5.8	3.9	<b>⊙</b>	13.7	•	•	0	\$14,044
St Clair Memorial	217	<u></u>	5.3	2.9	•	3.4	•	•	0	\$14,278
Titusville Area	20	<b>⊙</b>	5.6	0.0	•	0.0	•	•	0	\$10,767
Tyrone	12	<b>⊙</b>	6.2	9.1	•	9.1	•	•	0	\$11,807
Uniontown	137	<u></u>	5.7	0.8	0	6.8	•	•	0	\$9,500
United Community	35	<u></u>	4.4	2.9	·	2.9	<b>⊙</b>	·	0	\$12,638
UPMC Bedford	58	<b>⊙</b>	3.1	12.7		0.0	•	•	0	\$6,782
UPMC Braddock	77	•	5.7	1.4	•	2.9	•	•	0	\$16,709
UPMC Horizon	106	<u></u>	4.1	7.7	•	2.9	•	•	0	\$11,288
UPMC McKeesport	104	<b>⊙</b>	4.6	9.0	•	3.0	•	•	0	\$15,090
UPMC Northwest	121	<u></u>	4.4	4.3	•	3.4	•	•	0	\$10,127
UPMC Passavant	215	<u></u>	4.5	6.5	<b>⊙</b>	1.5	0	•	0	\$18,299
UPMC Presby Shadyside	694	<u></u>	4.5	6.8	•	4.6	<b>⊙</b>	•	0	\$35,768
UPMC South Side	65	<u></u>	5.0	3.2	•	1.6	•	•	0	\$16,251
UPMC St Margaret	211	<u></u>	4.1	3.9	•	1.9	0	•	0	\$17,633
Warren General	38	<b>⊙</b>	5.1	8.3	•	5.6	•	0	0	\$14,363
Washington	199	<u></u>	4.2	6.7	•	1.6	0	•	0	\$12,510
Western PA Hosp/Forbes	157	•	4.9	4.1	•	4.1	•	•	•	\$15,375
Western Pennsylvania	153	•	4.9	4.2	•	2.8	•	•	•	\$29,329
Westmoreland Regional	214	<b>⊙</b>	4.6	4.0	•	0.0	0	•	•	\$12,119
Windber	40	•	4.1	7.9	•	0.0	•	•	•	\$9,932
Western Pennsylvania	6,899		4.8	5.3		3.4				\$16,708
TOTAL: Statewide	19,922		5.1	5.0		5.0				\$26,722

Significantly higher than expected.

• Not significantly different than expected.

Significantly lower than expected.

NR Not reported. Had fewer than five cases evaluated.



### **Abdominal Aortic Aneurysm Repair**

The facilities listed below are those that performed Abdominal Aortic Aneurysm Repair during the report period.

#### **Readmission Rating**

Hospital	Cases	Mortality Rating	Length of Stay	For Any Reason	For Complication or Infection	Average Charge
Allegheny General	12	•	8.0	•	0	\$60,473
Alle-Kiski	11	<b>O</b>	7.4	•	<b>O</b>	\$38,707
Altoona Regional	4	NR	NR	NR	NR	NR
Bon Secours	7	<b>⊙</b>	9.7	•	•	\$37,665
Bradford Regional	1	NR	NR	NR	NR	NR
Butler Memorial	12	<b>O</b>	9.6	•	0	\$33,488
Conemaugh Valley Memorial	8	<b>O</b>	9.1	•	0	\$60,537
DuBois Regional	11	<u></u>	5.5	•	0	\$46,560
Frick	4	NR	NR	NR	NR	NR
Hamot	19	<b>O</b>	7.0	•	0	\$65,452
Jameson Memorial	1	NR	NR	NR	NR	NR
Jefferson Regional	25	<b>O</b>	7.8	•	0	\$31,315
Latrobe Area	9	<b>O</b>	8.4	•	0	\$34,127
Meadville	1	NR	NR	NR	NR	NR
Medical Center Beaver	12	<u></u>	5.8	•	0	\$25,157
Mercy Jeannette	5	<b>O</b>	NR	NR	NR	\$22,107
Mercy Pittsburgh	16	<b>O</b>	8.6	•	0	\$60,026
Miners	1	NR	NR	NR	NR	NR
Monongahela Valley	3	NR	NR	NR	NR	NR

Significantly higher than expected.

Not significantly different than expected.

Significantly lower than expected.

NR Not reported. Had fewer than five cases evaluated.

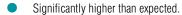
The mortality, length of stay and readmission figures account for varying illness levels among patients. See page 3.



# **Abdominal Aortic Aneurysm Repair**

#### **Readmission Rating**

Hospital	Cases	Mortality Rating	Length of Stay	For Any Reason	For Complication or Infection	Average Charge			
Ohio Valley General	3	NR	NR	NR	NR	NR			
Saint Vincent Health	46	<b>⊙</b>	3.5	•	<b>⊙</b>	\$64,274			
Sewickley Valley	13	<b>O</b>	6.1	•	<b>⊙</b>	\$23,727			
Sharon Regional	2	NR	NR	NR	NR	NR			
St Clair Memorial	8	<b>⊙</b>	6.5	•	<b>⊙</b>	\$41,021			
Uniontown	4	NR	NR	NR	NR	NR			
UPMC Horizon	1	NR	NR	NR	NR	NR			
UPMC McKeesport	1	NR	NR	NR	NR	NR			
UPMC Passavant	6	<b>O</b>	7.9	•	<b>O</b>	\$41,875			
UPMC Presby Shadyside	61	<b>⊙</b>	8.6	•	<b>O</b>	\$95,864			
UPMC St Margaret	4	NR	NR	NR	NR	NR			
Warren General	1	NR	NR	NR	NR	NR			
Washington	3	NR	NR	NR	NR	NR			
Western PA Hosp/Forbes	9	<b>O</b>	7.2	•	0	\$40,874			
Western Pennsylvania	5	<b>O</b>	4.0	•	0	\$50,720			
Westmoreland Regional	14	<b>⊙</b>	7.6	•	<b>O</b>	\$27,988			
Western Pennsylvania	344		7.2			\$53,073			
TOTAL: Statewide	862		8.1			\$74,553			



 $<sup>\</sup>odot$ Not significantly different than expected.

<sup>0</sup> Significantly lower than expected.

Not reported. Had fewer than five cases evaluated.



### **Colorectal Procedures**

Hospital	Cases	Mortality Rating	Length of Stay	Average Charge
Aliquippa Community	15	•	9.0	\$34,810
Allegheny General	420	<b>⊙</b>	9.3	\$38,893
Alle-Kiski	90	•	7.9	\$39,170
Altoona Regional	134		9.0	\$32,230
Armstrong County Memorial	67	<b>O</b>	9.3	\$25,071
Bon Secours	48	<b>O</b>	9.3	\$30,457
Bradford Regional	30	<b>O</b>	8.2	\$22,443
Brookville	23	•	6.2	\$14,701
Butler Memorial	95	•	7.8	\$25,600
Canonsburg General	42	<b>O</b>	9.5	\$36,666
Charles Cole Memorial	20	•	7.2	\$21,416
Clarion	31	•	8.5	\$19,995
Clearfield	41	<b>O</b>	7.8	\$17,861
Conemaugh Valley Memorial	142	•	7.8	\$29,171
Corry Memorial	1	NR	NR	NR
DuBois Regional	67	<b>O</b>	6.2	\$28,118
Elk Regional	33	•	7.6	\$25,952
Ellwood City	23	•	8.1	\$19,726
Frick	25	<b>O</b>	7.7	\$19,730
Greene County Memorial	27	•	5.5	\$14,931
Hamot	114	•	7.4	\$54,646
Highlands	23	<u> </u>	8.4	\$13,715
Indiana Regional	67	•	8.7	\$30,979
Jameson Memorial	79	<b>O</b>	9.6	\$30,056
Jefferson Regional	243	<b>O</b>	8.9	\$22,822
Kane Community	9	•	7.8	\$26,836
Latrobe Area	102	<b>O</b>	8.4	\$26,192
Magee-Womens	50	<b>O</b>	6.8	\$41,191
Meadville	61	•	9.3	\$24,472
Medical Center Beaver	146	0	8.6	\$27,236
Mercy Jeannette	61	•	8.7	\$24,193
Mercy Pittsburgh	100	0	9.8	\$47,298
Meyersdale Community	0	NR	NR	NR

Significantly higher than expected.

 $<sup>\</sup>odot$ Not significantly different than expected.

<sup>0</sup> Significantly lower than expected.

Not reported. Had fewer than five cases evaluated.



### **Colorectal Procedures**

Hospital	Cases	Mortality Rating	Length of Stay	Average Charge
Millcreek Community	7	<b>⊙</b>	14.4	\$74,486
Miners	8	<b>O</b>	5.4	\$13,312
Monongahela Valley	84	<b>O</b>	9.8	\$29,810
Nason	41	•	10.0	\$20,420
Ohio Valley General	29	<b>O</b>	8.2	\$27,533
Punxsutawney Area	18	<b>O</b>	7.2	\$18,438
Saint Vincent Health	177	<b>O</b>	8.3	\$73,295
Sewickley Valley	111	<b>O</b>	7.9	\$31,458
Sharon Regional	37	<b>O</b>	10.4	\$37,842
Somerset Center Health	32	<b>O</b>	10.6	\$30,831
St Clair Memorial	227	•	8.6	\$36,009
Titusville Area	7	•	6.3	\$15,696
Tyrone	12	•	8.0	\$22,518
Uniontown	119	•	8.1	\$19,186
United Community	19	<b>O</b>	6.2	\$19,181
UPMC Bedford	37	<b>O</b>	5.2	\$18,220
UPMC Braddock	45	<b>O</b>	7.8	\$32,088
UPMC Horizon	73	<b>O</b>	8.4	\$32,399
UPMC McKeesport	62	<b>O</b>	9.5	\$41,661
UPMC Northwest	40		6.3	\$19,302
UPMC Passavant	175	<b>⊙</b>	10.0	\$46,652
UPMC Presby Shadyside	564	•	8.8	\$83,323
UPMC South Side	34	<b>O</b>	11.0	\$38,807
UPMC St Margaret	149	<b>O</b>	8.8	\$50,353
Warren General	24	<b>⊙</b>	8.4	\$24,905
Washington	107	•	9.0	\$29,336
Western PA Hosp/Forbes	130	<b>⊙</b>	9.6	\$36,682
Western Pennsylvania	146	•	8.2	\$60,034
Westmoreland Regional	130	•	8.7	\$22,652
Windber	30	<b>O</b>	6.9	\$27,254
Western Pennsylvania	5,164		8.6	\$39,032
TOTAL: Statewide	15,285		8.8	\$54,105

Significantly higher than expected.

 $\odot$ Not significantly different than expected.

0 Significantly lower than expected.

Not reported. Had fewer than five cases evaluated.



### **Gallbladder Removal - Laparoscopic**

**Readmission Rating** 

				Houdin	oolon maning		
Hospital	Cases	Mortality Rating	Length of Stay	For Any Reason	For Complication or Infection	Average Charge	
Aliquippa Community	16	•	5.4	•	0	\$22,848	
Allegheny General	104	•	4.2	•	0	\$22,615	
Alle-Kiski	114	•	3.4	•	0	\$21,011	
Altoona Regional	159	<b>O</b>	3.3	•	0	\$18,568	
Armstrong County Memorial	36	<b>O</b>	3.5	•	0	\$11,518	
Bon Secours	33	<b>O</b>	5.7	•	0	\$18,738	
Bradford Regional	2	NR	NR	NR	NR	NR	
Brookville	34	<b>O</b>	2.7	•	0	\$8,860	
Butler Memorial	134	<b>O</b>	3.5	•	0	\$16,368	
Canonsburg General	94	<b>O</b>	4.1	•	0	\$20,581	
Charles Cole Memorial	28	<b>O</b>	3.4	•	0	\$11,850	
Clarion	34	<b>O</b>	3.0	•	0	\$11,801	
Clearfield	34	<b>⊙</b>	3.0	•	0	\$13,041	
Conemaugh Valley Memorial	101	<u></u>	3.8	•	0	\$21,260	
Corry Memorial	1	NR	NR	NR	NR	NR	
DuBois Regional	33	•	3.1	•	•	\$20,316	
Elk Regional	48	<b>⊙</b>	2.8	·	<b>O</b>	\$12,922	
Ellwood City	18	•	2.5	•	•	\$8,096	
Frick	38	<b>O</b>	3.9	•	•	\$13,696	
Greene County Memorial	13	•	4.0	<b>⊙</b>	•	\$11,384	
Hamot	49	<b>O</b>	3.7	•	•	\$31,361	
Highlands	47	<b>O</b>	2.8	•	•	\$8,514	
Indiana Regional	46	•	3.9	<b>⊙</b>	<b>O</b>	\$18,145	
Jameson Memorial	116	<b>O</b>	3.7	•		\$16,676	
Jefferson Regional	177	•	4.0	•	<b>O</b>	\$14,751	
Kane Community	4	NR	NR	NR	NR	NR	
Latrobe Area	89	•	3.6	•	•	\$16,024	
Magee-Womens	9	<b>O</b>	2.4	•	0	\$25,220	
Meadville	62	0	4.3	•	0	\$11,126	
Medical Center Beaver	190	•	3.8	•	•	\$16,252	
Mercy Jeannette	47	<b>O</b>	3.7	•	0	\$14,968	
Mercy Pittsburgh	77	<b>O</b>	3.6	•	0	\$24,674	
Meyersdale Community	2	NR	NR	NR	NR	NR	

Significantly higher than expected.

 $<sup>\</sup>odot$ Not significantly different than expected.

<sup>0</sup> Significantly lower than expected.

Not reported. Had fewer than five cases evaluated.

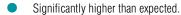
The mortality, length of stay and readmission figures account for varying illness levels among patients. See page 3.



### **Gallbladder Removal - Laparoscopic**

**Readmission Rating** 

Hospital         Cases         Mortality Rating of Stay         Length reason of Infection of Inf					neauiiii	SSIVII NAIIIIY		
Miners         13         ○         4.3         ○         ○         \$14,946           Monongahela Valley         87         ○         4.0         ○         ○         \$15,857           Nason         21         ○         3.5         ○         ○         \$12,544           Ohio Valley General         40         ○         3.8         ○         ○         \$18,854           Punxsutawney Area         25         ○         3.0         ○         ○         \$9,963           Saint Vincent Health         129         ○         3.7         ○         ○         \$40,719           Sewickley Valley         123         ○         3.5         ○         ○         \$14,040           Sharon Regional         28         ○         3.7         ○         ○         \$17,019           Somerset Center Health         71         ○         3.9         ○         ○         \$16,672           St Clair Memorial         197         ○         4.0         ○         ○         \$20,774           Titusville Area         21         ○         2.9         ○         ○         \$9,357           Tyrone         5         ○         3.9         ○	Hospital	Cases				Complication		
Monongahela Valley         87         ○         4.0         ○         ●         \$15,857           Nason         21         ○         3.5         ○         ○         \$12,544           Ohio Valley General         40         ○         3.8         ○         ○         \$18,854           Punxsutawney Area         25         ○         3.0         ○         ○         \$9,963           Saint Vincent Health         129         ○         3.7         ○         ○         \$40,719           Sewickley Valley         123         ○         3.5         ○         ○         \$14,040           Sharon Regional         28         ○         3.7         ○         ○         \$17,019           Somerset Center Health         71         ○         3.9         ○         ○         \$16,672           St Clair Memorial         197         ○         4.0         ○         ○         \$20,774           Titusville Area         21         ○         2.9         ○         ○         \$3,35           Tyrone         5         ○         3.9         ○         ○         \$16,560           Uniontown         146         ○         3.8         ○ <td>Millcreek Community</td> <td>6</td> <td><b>O</b></td> <td>3.9</td> <td>•</td> <td>0</td> <td>\$17,463</td>	Millcreek Community	6	<b>O</b>	3.9	•	0	\$17,463	
Nason         21         ○         3.5         ○         ○         \$12,544           Ohio Valley General         40         ○         3.8         ○         ○         \$18,854           Punxsutawney Area         25         ○         3.0         ○         ○         \$9,963           Saint Vincent Health         129         ○         3.7         ○         ○         \$40,719           Sewickley Valley         123         ○         3.5         ○         ○         \$14,040           Sharon Regional         28         ○         3.7         ○         ○         \$17,019           Somerset Center Health         71         ○         3.9         ○         ○         \$16,672           St Clair Memorial         197         ○         4.0         ○         \$20,774           Ittusville Area         21         ○         2.9         ○         \$9,357           Tyrone         5         ○         3.9         ○         \$16,560           Uniontown         146         ○         3.8         ○         \$11,657           Unided Community         22         ○         3.4         ○         \$12,056           UPMC Bedford	Miners	13	<b>O</b>	4.3	•	<b>O</b>	\$14,946	
Ohio Valley General         40         ○         3.8         ○         ○         \$18,854           Punxsutawney Area         25         ○         3.0         ○         ○         \$9,963           Saint Vincent Health         129         ○         3.7         ○         ○         \$40,719           Sewickley Valley         123         ○         3.5         ○         ○         \$14,040           Sharon Regional         28         ○         3.7         ○         ○         \$17,019           Somerset Center Health         71         ○         3.9         ○         ○         \$16,672           St Clair Memorial         197         ○         4.0         ○         ○         \$20,774           Titusville Area         21         ○         2.9         ○         ○         \$2,774           Titusville Area         21         ○         2.9         ○         ○         \$2,0774           Titusville Area         21         ○         2.9         ○         ○         \$2,0774           Titusville Area         21         ○         2.9         ○         ○         \$2,0774           Titusville Area         21         ○         2.9	Monongahela Valley	87	<b>O</b>	4.0	•	0	\$15,857	
Punxsutawney Area         25         ○         3.0         ○         \$9,963           Saint Vincent Health         129         ○         3.7         ○         ○         \$40,719           Sewickley Valley         123         ○         3.5         ○         ○         \$14,040           Sharon Regional         28         ○         3.7         ○         ○         \$17,019           Somerset Center Health         71         ○         3.9         ○         ○         \$16,672           St Clair Memorial         197         ○         4.0         ○         ○         \$20,774           Titusville Area         21         ○         2.9         ○         ○         \$9,357           Tyrone         5         ○         3.9         ○         ○         \$16,560           Uniontown         146         ○         3.8         ○         ○         \$11,657           United Community         22         ○         3.4         ○         ○         \$12,056           UPMC Bedford         36         ○         2.5         ○         ○         \$9,704           UPMC Braddock         41         ○         3.2         ○         ○	Nason	21	<b>O</b>	3.5	•	0	\$12,544	
Saint Vincent Health         129         ○         3.7         ○         \$40,719           Sewickley Valley         123         ○         3.5         ○         ○         \$14,040           Sharon Regional         28         ○         3.7         ○         ○         \$17,019           Somerset Center Health         71         ○         3.9         ○         ○         \$16,672           St Clair Memorial         197         ○         4.0         ○         ○         \$20,774           Titusville Area         21         ○         2.9         ○         ○         \$9,357           Tyrone         5         ○         3.9         ○         ○         \$16,560           Uniontown         146         ○         3.8         ○         ○         \$11,657           United Community         22         ○         3.4         ○         ○         \$12,056           UPMC Bedford         36         ○         2.5         ○         ○         \$9,704           UPMC Braddock         41         ○         3.2         ○         ○         \$17,574           UPMC Horizon         55         ○         4.2         ○         ○	Ohio Valley General	40	<u></u>	3.8	•	0	\$18,854	
Sewickley Valley         123         ○         3.5         ○         \$14,040           Sharon Regional         28         ○         3.7         ○         \$17,019           Somerset Center Health         71         ○         3.9         ○         ○         \$16,672           St Clair Memorial         197         ○         4.0         ○         ○         \$20,774           Titusville Area         21         ○         2.9         ○         ○         \$9,357           Tyrone         5         ○         3.9         ○         ○         \$16,560           Uniontown         146         ○         3.8         ○         ○         \$11,657           United Community         22         ○         3.4         ○         ○         \$12,056           UPMC Bedford         36         ○         2.5         ○         ○         \$9,704           UPMC Braddock         41         ○         3.2         ○         ○         \$17,574           UPMC McKeesport         67         ○         4.2         ○         ○         \$20,531           UPMC Northwest         62         ○         3.2         ○         ○         \$10,189	Punxsutawney Area	25	<b>O</b>	3.0	•	0	\$9,963	
Sharon Regional         28         ○         3.7         ○         \$17,019           Somerset Center Health         71         ○         3.9         ○         ○         \$16,672           St Clair Memorial         197         ○         4.0         ○         ○         \$20,774           Titusville Area         21         ○         2.9         ○         ○         \$9,357           Tyrone         5         ○         3.9         ●         ○         \$16,560           Unintown         146         ○         3.8         ○         ○         \$11,657           United Community         22         ○         3.4         ○         ○         \$12,056           UPMC Bedford         36         ○         2.5         ○         ○         \$9,704           UPMC Braddock         41         ○         3.2         ○         ○         \$17,574           UPMC Horizon         55         ○         4.2         ○         ○         \$20,531           UPMC McKeesport         67         ○         4.0         ○         ○         \$23,996           UPMC Northwest         62         ○         3.2         ○         ○         \$	Saint Vincent Health	129	<b>O</b>	3.7	•	0	\$40,719	
Somerset Center Health         71         ○         3.9         ○         \$16,672           St Clair Memorial         197         ○         4.0         ○         \$20,774           Titusville Area         21         ○         2.9         ○         \$9,357           Tyrone         5         ○         3.9         ●         ○         \$16,560           Uniontown         146         ○         3.8         ○         ○         \$11,657           United Community         22         ○         3.4         ○         ○         \$12,056           UPMC Bedford         36         ○         2.5         ○         ○         \$9,704           UPMC Braddock         41         ○         3.2         ○         ○         \$17,574           UPMC Horizon         55         ○         4.2         ○         ○         \$20,531           UPMC McKeesport         67         ○         4.0         ○         ○         \$23,996           UPMC Northwest         62         ○         3.2         ○         ○         \$10,189           UPMC Presby Shadyside         211         ○         4.0         ○         \$42,070           UPMC S	Sewickley Valley	123	<u></u>	3.5	•	0	\$14,040	
St Clair Memorial         197         ○         4.0         ○         \$20,774           Titusville Area         21         ○         2.9         ○         \$9,357           Tyrone         5         ○         3.9         ○         \$16,560           Uniontown         146         ○         3.8         ○         ○         \$11,657           United Community         22         ○         3.4         ○         ○         \$12,056           UPMC Bedford         36         ○         2.5         ○         ○         \$9,704           UPMC Braddock         41         ○         3.2         ○         ○         \$17,574           UPMC Horizon         55         ○         4.2         ○         ○         \$20,531           UPMC McKeesport         67         ○         4.0         ○         ○         \$23,996           UPMC Northwest         62         ○         3.2         ○         ○         \$10,189           UPMC Passavant         167         ○         3.9         ○         ○         \$25,796           UPMC Presby Shadyside         211         ○         4.0         ○         ○         \$25,796	Sharon Regional	28	<b>⊙</b>	3.7	•	•	\$17,019	
Titusville Area         21         ○         2.9         ○         \$9,357           Tyrone         5         ○         3.9         ○         \$16,560           Uniontown         146         ○         3.8         ○         ○         \$11,657           United Community         22         ○         3.4         ○         ○         \$12,056           UPMC Bedford         36         ○         2.5         ○         ○         \$9,704           UPMC Braddock         41         ○         3.2         ○         ○         \$17,574           UPMC Horizon         55         ○         4.2         ○         ○         \$20,531           UPMC McKeesport         67         ○         4.0         ○         ○         \$23,996           UPMC Northwest         62         ○         3.2         ○         ○         \$10,189           UPMC Passavant         167         ○         3.9         ○         ○         \$25,796           UPMC Presby Shadyside         211         ○         4.0         ○         ○         \$42,070           UPMC St Margaret         142         ○         3.5         ○         ○         \$27,530 <td>Somerset Center Health</td> <td>71</td> <td><b>⊙</b></td> <td>3.9</td> <td>•</td> <td>•</td> <td>\$16,672</td>	Somerset Center Health	71	<b>⊙</b>	3.9	•	•	\$16,672	
Tyrone         5         ○         3.9         ○         \$16,560           Uniontown         146         ○         3.8         ○         \$11,657           United Community         22         ○         3.4         ○         \$12,056           UPMC Bedford         36         ○         2.5         ○         ○         \$9,704           UPMC Braddock         41         ○         3.2         ○         ○         \$17,574           UPMC Horizon         55         ○         4.2         ○         ○         \$20,531           UPMC McKeesport         67         ○         4.0         ○         ○         \$23,996           UPMC Northwest         62         ○         3.2         ○         ○         \$10,189           UPMC Passavant         167         ○         3.9         ○         ○         \$25,796           UPMC Presby Shadyside         211         ○         4.0         ○         ○         \$42,070           UPMC South Side         33         ○         4.1         ○         ○         \$27,530           Warren General         7         ○         3.3         ○         ○         \$19,563 <t< td=""><td>St Clair Memorial</td><td>197</td><td><b>⊙</b></td><td>4.0</td><td>•</td><td>0</td><td>\$20,774</td></t<>	St Clair Memorial	197	<b>⊙</b>	4.0	•	0	\$20,774	
Uniontown         146         ○         3.8         ○         ○         \$11,657           United Community         22         ○         3.4         ○         ○         \$12,056           UPMC Bedford         36         ○         2.5         ○         ○         \$9,704           UPMC Braddock         41         ○         3.2         ○         ○         \$17,574           UPMC Horizon         55         ○         4.2         ○         ○         \$20,531           UPMC McKeesport         67         ○         4.0         ○         ○         \$23,996           UPMC Northwest         62         ○         3.2         ○         ○         \$10,189           UPMC Passavant         167         ○         3.9         ○         ○         \$25,796           UPMC Presby Shadyside         211         ○         4.0         ○         ○         \$42,070           UPMC South Side         33         ○         4.1         ○         ○         \$27,530           Warren General         7         ○         3.3         ○         ○         \$19,563           Washington         109         ○         3.8         ○ <t< td=""><td>Titusville Area</td><td>21</td><td><b>⊙</b></td><td>2.9</td><td>•</td><td>•</td><td>\$9,357</td></t<>	Titusville Area	21	<b>⊙</b>	2.9	•	•	\$9,357	
United Community         22         ○         3.4         ○         \$12,056           UPMC Bedford         36         ○         2.5         ○         ●         \$9,704           UPMC Braddock         41         ○         3.2         ○         ○         \$17,574           UPMC Horizon         55         ○         4.2         ○         ○         \$20,531           UPMC McKeesport         67         ○         4.0         ○         ○         \$23,996           UPMC Northwest         62         ○         3.2         ○         ○         \$10,189           UPMC Passavant         167         ○         3.9         ○         ○         \$25,796           UPMC Presby Shadyside         211         ○         4.0         ○         ○         \$42,070           UPMC South Side         33         ○         4.1         ○         ○         \$27,530           Warren General         7         ○         3.3         ○         ○         \$27,530           Warren General         7         ○         3.3         ○         ○         \$17,950           Western PA Hosp/Forbes         109         ○         3.8         ○         ○<	Tyrone	5	•	3.9	•	•	\$16,560	
UPMC Bedford         36         ○         2.5         ○         \$9,704           UPMC Braddock         41         ○         3.2         ○         ○         \$17,574           UPMC Horizon         55         ○         4.2         ○         ○         \$20,531           UPMC McKeesport         67         ○         4.0         ○         ○         \$23,996           UPMC Northwest         62         ○         3.2         ○         ○         \$10,189           UPMC Passavant         167         ○         3.9         ○         ○         \$25,796           UPMC Presby Shadyside         211         ○         4.0         ○         ○         \$42,070           UPMC South Side         33         ○         4.1         ○         ○         \$22,662           UPMC St Margaret         142         ○         3.5         ○         ○         \$27,530           Warren General         7         ○         3.3         ○         ○         \$19,563           Washington         109         ○         3.8         ○         ○         \$21,048           Western PA Hosp/Forbes         109         ○         3.8         ○         ○ </td <td>Uniontown</td> <td>146</td> <td><b>⊙</b></td> <td>3.8</td> <td>•</td> <td>0</td> <td>\$11,657</td>	Uniontown	146	<b>⊙</b>	3.8	•	0	\$11,657	
UPMC Braddock         41         ○         3.2         ○         ○         \$17,574           UPMC Horizon         55         ○         4.2         ○         ○         \$20,531           UPMC McKeesport         67         ○         4.0         ○         ○         \$23,996           UPMC Northwest         62         ○         3.2         ○         ○         \$10,189           UPMC Passavant         167         ○         3.9         ○         ○         \$25,796           UPMC Presby Shadyside         211         ○         4.0         ○         ○         \$25,796           UPMC South Side         33         ○         4.1         ○         ○         \$22,662           UPMC St Margaret         142         ○         3.5         ○         ○         \$27,530           Warren General         7         ○         3.3         ○         ○         \$19,563           Washington         109         ○         3.8         ○         ○         \$21,048           Western PA Hosp/Forbes         109         ○         3.8         ○         ○         \$21,048           Western Pennsylvania         89         ○         3.7	United Community	22	•	3.4	•	•	\$12,056	
UPMC Horizon         55         ○         4.2         ○         \$20,531           UPMC McKeesport         67         ○         4.0         ○         ○         \$23,996           UPMC Northwest         62         ○         3.2         ○         ○         \$10,189           UPMC Passavant         167         ○         3.9         ○         ○         \$25,796           UPMC Presby Shadyside         211         ○         4.0         ○         ○         \$42,070           UPMC South Side         33         ○         4.1         ○         ○         \$22,662           UPMC St Margaret         142         ○         3.5         ○         ○         \$27,530           Warren General         7         ○         3.3         ○         ○         \$19,563           Washington         109         ○         3.9         ○         ○         \$17,950           Western PA Hosp/Forbes         109         ○         3.8         ○         ○         \$21,048           Western Pennsylvania         89         ○         3.7         ○         \$31,758           Western Pennsylvania         4,246         3.7         ○         \$13,911	UPMC Bedford	36	<b>⊙</b>	2.5	•	•	\$9,704	
UPMC McKeesport         67         ⊙         4.0         ⊙         \$23,996           UPMC Northwest         62         ⊙         3.2         ⊙         ⊕         \$10,189           UPMC Passavant         167         ⊙         3.9         ⊙         ⊙         \$25,796           UPMC Presby Shadyside         211         ⊙         4.0         ⊙         ⊙         \$42,070           UPMC South Side         33         ⊙         4.1         ⊙         ⊙         \$22,662           UPMC St Margaret         142         ⊙         3.5         ⊙         ⊙         \$27,530           Warren General         7         ⊙         3.3         ⊙         ⊙         \$19,563           Washington         109         ⊙         3.9         ⊙         ⊙         \$17,950           Western PA Hosp/Forbes         109         ⊙         3.8         ⊙         ⊙         \$21,048           Western Pennsylvania         89         ⊙         3.7         ⊙         ⊙         \$14,361           Windber         14         ⊙         2.2         ⊙         ⊕         \$13,911           Western Pennsylvania         4,246         3.7         \$19,693 <td>UPMC Braddock</td> <td>41</td> <td>•</td> <td>3.2</td> <td>•</td> <td>•</td> <td>\$17,574</td>	UPMC Braddock	41	•	3.2	•	•	\$17,574	
UPMC Northwest         62         ⊙         3.2         ⊙         \$10,189           UPMC Passavant         167         ⊙         3.9         ⊙         ○         \$25,796           UPMC Presby Shadyside         211         ⊙         4.0         ⊙         ○         \$42,070           UPMC South Side         33         ⊙         4.1         ⊙         ○         \$22,662           UPMC St Margaret         142         ⊙         3.5         ⊙         ○         \$27,530           Warren General         7         ⊙         3.3         ⊙         ○         \$19,563           Washington         109         ⊙         3.9         ⊙         ○         \$17,950           Western PA Hosp/Forbes         109         ⊙         3.8         ⊙         ⊙         \$21,048           Western Pennsylvania         89         ⊙         3.7         ⊙         ○         \$31,758           Westmoreland Regional         90         ⊙         3.3         ○         ○         \$14,361           Windber         14         ⊙         2.2         ⊙         ●         \$13,911           Western Pennsylvania         4,246         3.7         \$19,693 <td>UPMC Horizon</td> <td>55</td> <td><b>O</b></td> <td>4.2</td> <td>•</td> <td>•</td> <td>\$20,531</td>	UPMC Horizon	55	<b>O</b>	4.2	•	•	\$20,531	
UPMC Passavant         167         ⊙         3.9         ⊙         \$25,796           UPMC Presby Shadyside         211         ⊙         4.0         ⊙         \$42,070           UPMC South Side         33         ⊙         4.1         ⊙         \$22,662           UPMC St Margaret         142         ⊙         3.5         ⊙         ⊙         \$27,530           Warren General         7         ⊙         3.3         ⊙         ⊙         \$19,563           Washington         109         ⊙         3.9         ⊙         ⊙         \$17,950           Western PA Hosp/Forbes         109         ⊙         3.8         ⊙         ⊙         \$21,048           Western Pennsylvania         89         ⊙         3.7         ⊙         ⇒         \$31,758           Westmoreland Regional         90         ⊙         3.3         ⊙         ⊙         \$14,361           Windber         14         ⊙         2.2         ⊙         ⊙         \$13,911           Western Pennsylvania         4,246         3.7         \$19,693	UPMC McKeesport	67	<b>O</b>	4.0	•	•	\$23,996	
UPMC Presby Shadyside         211         ⊙         4.0         ⊙         \$42,070           UPMC South Side         33         ⊙         4.1         ⊙         \$22,662           UPMC St Margaret         142         ⊙         3.5         ⊙         ○         \$27,530           Warren General         7         ⊙         3.3         ⊙         ⊙         \$19,563           Washington         109         ⊙         3.9         ⊙         ⊙         \$17,950           Western PA Hosp/Forbes         109         ⊙         3.8         ⊙         ⊙         \$21,048           Western Pennsylvania         89         ⊙         3.7         ⊙         ⊙         \$31,758           Westmoreland Regional         90         ⊙         3.3         ⊙         ⊙         \$14,361           Windber         14         ⊙         2.2         ⊙         ⊙         \$13,911           Western Pennsylvania         4,246         3.7         \$19,693	UPMC Northwest	62	<b>⊙</b>	3.2	•	•	\$10,189	
UPMC South Side         33         ⊙         4.1         ⊙         \$22,662           UPMC St Margaret         142         ⊙         3.5         ⊙         ⊙         \$27,530           Warren General         7         ⊙         3.3         ⊙         ⊙         \$19,563           Washington         109         ⊙         3.9         ⊙         ⊙         \$17,950           Western PA Hosp/Forbes         109         ⊙         3.8         ⊙         ⊙         \$21,048           Western Pennsylvania         89         ⊙         3.7         ⊙         ⊙         \$31,758           Westmoreland Regional         90         ⊙         3.3         ○         ⊙         \$14,361           Windber         14         ⊙         2.2         ⊙         ⊙         \$13,911           Western Pennsylvania         4,246         3.7         \$19,693	UPMC Passavant	167	<b>O</b>	3.9	•	<b>O</b>	\$25,796	
UPMC St Margaret       142       ⊙       3.5       ⊙       \$27,530         Warren General       7       ⊙       3.3       ⊙       ⊙       \$19,563         Washington       109       ⊙       3.9       ⊙       ⊙       \$17,950         Western PA Hosp/Forbes       109       ⊙       3.8       ⊙       ⊙       \$21,048         Western Pennsylvania       89       ⊙       3.7       ⊙       ⊙       \$31,758         Westmoreland Regional       90       ⊙       3.3       ○       ⊙       \$14,361         Windber       14       ⊙       2.2       ⊙       ⊙       \$13,911         Western Pennsylvania       4,246       3.7       \$19,693	UPMC Presby Shadyside	211	<b>O</b>	4.0	•	<b>O</b>	\$42,070	
Warren General       7       ⊙       3.3       ⊙       \$19,563         Washington       109       ⊙       3.9       ⊙       ⊙       \$17,950         Western PA Hosp/Forbes       109       ⊙       3.8       ⊙       ⊙       \$21,048         Western Pennsylvania       89       ⊙       3.7       ⊙       ⊙       \$31,758         Westmoreland Regional       90       ⊙       3.3       ○       ⊙       \$14,361         Windber       14       ⊙       2.2       ⊙       ⊙       \$13,911         Western Pennsylvania       4,246       3.7       \$19,693	UPMC South Side	33	<b>O</b>	4.1	•	•	\$22,662	
Washington       109       ⊙       3.9       ⊙       \$17,950         Western PA Hosp/Forbes       109       ⊙       3.8       ⊙       ⊙       \$21,048         Western Pennsylvania       89       ⊙       3.7       ⊙       ⊙       \$31,758         Westmoreland Regional       90       ⊙       3.3       ○       ⊙       \$14,361         Windber       14       ⊙       2.2       ⊙       ⊙       \$13,911         Western Pennsylvania       4,246       3.7       \$19,693	UPMC St Margaret	142	<b>O</b>	3.5	•	•	\$27,530	
Western PA Hosp/Forbes         109         3.8         5         \$21,048           Western Pennsylvania         89         3.7         5         \$31,758           Westmoreland Regional         90         3.3         5         \$14,361           Windber         14         2.2         5         \$13,911           Western Pennsylvania         4,246         3.7         \$19,693	Warren General	7	<b>O</b>	3.3	•	•	\$19,563	
Western Pennsylvania       89       ⊙       3.7       ⊙       \$31,758         Westmoreland Regional       90       ⊙       3.3       ○       ○       \$14,361         Windber       14       ⊙       2.2       ⊙       ○       \$13,911         Western Pennsylvania       4,246       3.7       \$19,693	Washington	109	<b>O</b>	3.9	•	<b>O</b>	\$17,950	
Westmoreland Regional         90         ⊙         3.3         ○         ⊙         \$14,361           Windber         14         ⊙         2.2         ⊙         ⊙         \$13,911           Western Pennsylvania         4,246         3.7         \$19,693	Western PA Hosp/Forbes	109	<b>O</b>	3.8	•	•	\$21,048	
Windber         14         ⊙         2.2         ⊙         \$13,911           Western Pennsylvania         4,246         3.7         \$19,693	Western Pennsylvania	89	<b>⊙</b>	3.7	·	<u></u>	\$31,758	
Western Pennsylvania         4,246         3.7         \$19,693	Westmoreland Regional	90	0	3.3	0	<b>O</b>	\$14,361	
	Windber	14	0	2.2	•	•	\$13,911	
TOTAL: Statewide 13,508 3.7 \$27,227	Western Pennsylvania	4,246		3.7			\$19,693	
	TOTAL: Statewide	13,508		3.7			\$27,227	



 $<sup>\</sup>odot$ Not significantly different than expected.

<sup>0</sup> Significantly lower than expected.

Not reported. Had fewer than five cases evaluated.



### Gallbladder Removal - Open

**Readmission Rating** 

Hospital	Cases	Mortality Rating	Length of Stay	For Any Reason	For Complication or Infection	Average Charge	
Aliquippa Community	6	<b>⊙</b>	10.3	•	0	\$31,016	
Allegheny General	40	<b>⊙</b>	6.6	•	0	\$34,034	
Alle-Kiski	14	•	8.5	•	0	\$44,067	
Altoona Regional	35	<u></u>	6.9	•	•	\$24,896	
Armstrong County Memorial	34	<b>⊙</b>	7.2	•	0	\$19,346	
Bon Secours	7	<b>⊙</b>	8.1	•	0	\$23,718	
Bradford Regional	2	NR	NR	NR	NR	NR	
Brookville	7	<b>⊙</b>	5.4	•	0	\$10,826	
Butler Memorial	7	<b>⊙</b>	6.2	•	0	\$22,532	
Canonsburg General	15	•	7.7	•	<b>O</b>	\$30,432	
Charles Cole Memorial	6	•	8.6	•	<b>O</b>	\$21,779	
Clarion	5	•	6.2	•	<b>O</b>	\$14,009	
Clearfield	9	•	6.6	•	<b>O</b>	\$21,771	
Conemaugh Valley Memorial	17	•	5.6	•	<b>O</b>	\$20,829	
Corry Memorial	3	NR	NR	NR	NR	NR	
DuBois Regional	1	NR	NR	NR	NR	NR	
Elk Regional	11	<b>⊙</b>	5.6	•	0	\$25,858	
Ellwood City	10	<u></u>	5.3	•	•	\$11,396	
Frick	4	NR	NR	NR	NR	NR	
Greene County Memorial	0	NR	NR	NR	NR	NR	
Hamot	44	<u></u>	6.2	•	•	\$36,530	
Highlands	8	<b>⊙</b>	4.9	•	•	\$11,025	
Indiana Regional	20	<b>⊙</b>	6.4	•	0	\$22,656	
Jameson Memorial	14	<u></u>	5.3	•	0	\$14,418	
Jefferson Regional	51	<b>⊙</b>	7.8	•	•	\$23,832	
Kane Community	2	NR	NR	NR	NR	NR	
Latrobe Area	11	<b>⊙</b>	6.2	•	•	\$19,315	
Magee-Womens	1	NR	NR	NR	NR	NR	
Meadville	7	•	6.7	•	•	\$15,473	
Medical Center Beaver	19	<b>⊙</b>	6.2	•	•	\$22,960	
Mercy Jeannette	9	<b>⊙</b>	8.0	•	•	\$28,593	
Mercy Pittsburgh	27	•	6.7	•	•	\$37,472	
Meyersdale Community	2	NR	NR	NR	NR	NR	

Significantly higher than expected.

 $\odot$ Not significantly different than expected.

0 Significantly lower than expected.

Not reported. Had fewer than five cases evaluated.

The mortality, length of stay and readmission figures account for varying illness levels among patients. See page 3.



### Gallbladder Removal - Open

#### **Readmission Rating**

		neauiiissivii natiiiy					
Hospital	Cases	Mortality Rating	Length of Stay	For Any Reason	For Complication or Infection	Average Charge	
Millcreek Community	2	NR	NR	NR	NR	NR	
Miners	2	NR	NR	NR	NR	NR	
Monongahela Valley	26	•	6.5	•	•	\$20,414	
Nason	10	<b>⊙</b>	4.8	•	•	\$11,282	
Ohio Valley General	13	<b>O</b>	7.1	•	<b>O</b>	\$22,643	
Punxsutawney Area	2	NR	NR	NR	NR	NR	
Saint Vincent Health	43	<u></u>	6.9	•	•	\$56,465	
Sewickley Valley	11	<u></u>	7.2	•	0	\$24,569	
Sharon Regional	15	<u></u>	7.7	•	•	\$28,208	
Somerset Center Health	3	NR	NR	NR	NR	NR	
St Clair Memorial	24	<u></u>	7.3	•	•	\$31,019	
Titusville Area	17	<u></u>	4.6	•	•	\$13,036	
Tyrone	6	<b>⊙</b>	5.8	•	•	\$15,843	
Uniontown	15	<u></u>	6.6	•	•	\$16,329	
United Community	5	<u></u>	NR	NR	NR	NR	
UPMC Bedford	3	NR	NR	NR	NR	NR	
UPMC Braddock	12	<b>⊙</b>	5.7	<b>⊙</b>	•	\$26,108	
UPMC Horizon	11	•	5.6	•	•	\$20,632	
UPMC McKeesport	21	•	6.9	•	•	\$34,186	
UPMC Northwest	15	<b>O</b>	5.7	<b>⊙</b>	•	\$13,944	
UPMC Passavant	14	•	6.3	•	•	\$37,516	
UPMC Presby Shadyside	74	•	6.9	•	<b>O</b>	\$61,730	
UPMC South Side	11	•	8.9	•	•	\$40,659	
UPMC St Margaret	22	•	6.1	•	•	\$37,404	
Warren General	3	NR	NR	NR	NR	NR	
Washington	38	•	6.4	•	<b>O</b>	\$20,029	
Western PA Hosp/Forbes	20	•	5.6	•	•	\$29,018	
Western Pennsylvania	16	•	5.6	•	•	\$40,342	
Westmoreland Regional	5	•	5.7	•	•	NR	
Windber	8	•	4.1	•	•	\$25,349	
Western Pennsylvania	926		6.6			\$29,792	
TOTAL: Statewide	2,769		6.8			\$43,626	



 $<sup>\</sup>odot$ Not significantly different than expected.

<sup>0</sup> Significantly lower than expected.

Not reported. Had fewer than five cases evaluated.



### **Heart Attack - Angioplasty/Stent**

The facilities listed below are those that provided advanced cardiac services (angioplasty/stent) during the report period.

#### **Outlier Cases**

		Mortality	Mortality Length	Short Len	gth of Stay	Long Lei	Average	
Hospital	Cases	Rating	of Stay	%	Rating	%	Rating	Charge
Allegheny General	379	•	4.0	5.3	•	4.3	•	\$61,470
Altoona Regional	186	<b>O</b>	3.7	3.3	<b>O</b>	3.3	<b>O</b>	\$34,495
Bon Secours	92	<b>O</b>	3.6	2.2	<b>O</b>	3.3	<b>O</b>	\$19,834
Butler Memorial	136	<b>O</b>	4.1	1.5	<b>O</b>	5.3	<b>O</b>	\$52,930
Conemaugh Valley Memorial	296	<b>O</b>	3.9	5.1	<b>O</b>	3.8	<b>O</b>	\$47,252
DuBois Regional	176	<b>O</b>	3.2	6.4	<b>O</b>	1.2	0	\$32,670
Hamot	362	<b>O</b>	3.3	12.3		1.4	0	\$59,591
Jameson Memorial	54	<b>O</b>	4.0	7.7	<b>O</b>	3.8	•	\$36,093
Jefferson Regional	135	<b>O</b>	4.2	1.5	<b>O</b>	4.5	<b>O</b>	\$34,685
Medical Center Beaver	213	•	4.3	1.4	0	5.8	•	\$53,675
Mercy Pittsburgh	222	<b>O</b>	4.4	4.6	<b>O</b>	6.9	<b>O</b>	\$46,216
Monongahela Valley	25	<b>O</b>	4.2	0.0	<b>O</b>	4.0	<b>O</b>	\$55,951
Saint Vincent Health	290	•	3.4	7.0	•	1.0	0	\$96,650
Sharon Regional	82	<b>O</b>	5.0	2.5	<b>O</b>	10.0	<b>O</b>	\$58,425
Somerset Center Health	35	<b>O</b>	5.2	3.0	<b>O</b>	12.1	<b>O</b>	\$30,372
St Clair Memorial	135	•	3.9	3.1	•	9.2		\$40,349
Uniontown	63	<b>O</b>	4.3	3.2	<b>O</b>	9.7	<b>O</b>	\$26,419
UPMC Passavant	128	<b>O</b>	4.2	1.6	<b>O</b>	4.8	<b>O</b>	\$53,298
UPMC Presby Shadyside	783	•	3.6	4.7	•	3.0	0	\$74,899
Washington	149	<b>O</b>	3.9	3.4	<b>O</b>	4.1	<b>O</b>	\$42,492
Western Pennsylvania	268	<b>O</b>	3.8	3.0	<b>⊙</b>	3.4	•	\$62,713
Westmoreland Regional	128	<b>O</b>	4.4	2.3	<b>O</b>	5.5	<b>O</b>	\$33,474
Western Pennsylvania	4,337		3.8	4.7		4.0		\$56,312
TOTAL: Statewide	11,871		3.9	5.0		5.0		\$64,221

Significantly higher than expected.

Not significantly different than expected.

Significantly lower than expected.

NR Not reported. Had fewer than five cases evaluated.



This page is intentionally left blank.

PHC4 Hospital Performance Report • FFY 2005 Data • Western PA 55



# **Hip Fracture - Surgical Repair**

**Readmission Rating** 

		neaulilission nattily						
Hospital	Cases	Mortality Rating	Length of Stay	For Any Reason	For Complication or Infection	Average Charge		
Aliquippa Community	14	<u> </u>	5.9	•	<u> </u>	\$22,497		
Allegheny General	141	<u> </u>	6.5	•	•	\$35,452		
Alle-Kiski	118	•	5.6	•	<b>O</b>	\$25,890		
Altoona Regional	141	•	5.6	•	<b>O</b>	\$22,116		
Armstrong County Memorial	53	•	7.3	•	<b>O</b>	\$16,243		
Bon Secours	45	•	6.6	•	<b>O</b>	\$19,093		
Bradford Regional	36	•	5.2	0	<b>O</b>	\$16,271		
Brookville	17	•	4.4	•	<b>O</b>	\$10,497		
Butler Memorial	117	•	5.4	•	<b>O</b>	\$18,742		
Canonsburg General	53	•	6.3	•	<b>O</b>	\$23,814		
Charles Cole Memorial	17	•	5.9	•	<b>O</b>	\$16,060		
Clarion	20	<b>⊙</b>	3.8	•	<b>O</b>	\$13,512		
Clearfield	39	<u> </u>	5.8	•	<b>O</b>	\$22,332		
Conemaugh Valley Memorial	163	<b>⊙</b>	6.4	•	0	\$24,896		
Corry Memorial	11	<u></u>	5.8	•	0	\$17,424		
DuBois Regional	66	<u></u>	4.4	•	0	\$24,359		
Elk Regional	46	<u></u>	4.7	•	0	\$20,624		
Ellwood City	33	<u></u>	4.6	•	•	\$10,929		
Frick	41	<u></u>	6.5	•	0	\$19,628		
Greene County Memorial	25	<u></u>	6.1	•	•	\$13,688		
Hamot	159	<u></u>	5.5	•	•	\$39,529		
Highlands	25	<u></u>	5.0	•	0	\$11,840		
Indiana Regional	61	<u></u>	5.7	•	•	\$26,074		
Jameson Memorial	101	<u></u>	5.1	•	•	\$17,604		
Jefferson Regional	170	<b>⊙</b>	6.3	•	•	\$21,075		
Kane Community	10	<b>⊙</b>	5.8	•	•	\$20,667		
Latrobe Area	107	•	6.3	•	•	\$20,083		
Magee-Womens	0	NR	NR	NR	NR	NR		
Meadville	78	•	6.2	•	•	\$18,718		
Medical Center Beaver	182	•	5.8	•	•	\$16,927		
Mercy Jeannette	54	•	5.5	•	•	\$18,215		
Mercy Pittsburgh	99	•	7.4	•	•	\$34,647		
Meyersdale Community	0	NR	NR	NR	NR	NR		

Significantly higher than expected.

 $\odot$ Not significantly different than expected.

0 Significantly lower than expected.

Not reported. Had fewer than five cases evaluated.

The mortality, length of stay and readmission figures account for varying illness levels among patients. See page 3.



# **Hip Fracture - Surgical Repair**

**Readmission Rating** 

HospitalCasesMortality RatingLength of StayFor Any ReasonComplete or InfectionMillcreek Community16⊙6.4⊙⊙Miners18⊙5.4⊙⊙Monongahela Valley112●6.1⊙⊙Nason25●5.5⊙⊙Ohio Valley General62⊙6.3⊙⊙Punxsutawney Area26⊙5.5⊙⊙Saint Vincent Health123⊙5.3⊙⊙Sewickley Valley122⊙6.1⊙⊙Sharon Regional74⊙6.9⊙⊙Somerset Center Health50⊙7.2⊙⊙St Clair Memorial224⊙6.2⊙⊙	For lication fection     \$\begin{align*} \text{Average Charge} \\  \text{\$\text{\$\circ}\$} \\  \text{\$\sigma}\$ \\  \$\sig
Miners         18         ⊙         5.4         ⊙           Monongahela Valley         112         ●         6.1         ⊙           Nason         25         ●         5.5         ⊙           Ohio Valley General         62         ⊙         6.3         ⊙           Punxsutawney Area         26         ⊙         5.5         ⊙           Saint Vincent Health         123         ⊙         5.3         ⊙           Sewickley Valley         122         ⊙         6.1         ⊙           Sharon Regional         74         ⊙         6.9         ⊙           Somerset Center Health         50         ⊙         7.2         ⊙           St Clair Memorial         224         ⊙         6.2         ⊙	<ul><li>\$22,509</li><li>\$23,954</li></ul>
Monongahela Valley         112         ● 6.1         ⊙           Nason         25         ● 5.5         ⊙           Ohio Valley General         62         ⊙         6.3         ⊙           Punxsutawney Area         26         ⊙         5.5         ⊙           Saint Vincent Health         123         ⊙         5.3         ⊙           Sewickley Valley         122         ⊙         6.1         ⊙           Sharon Regional         74         ⊙         6.9         ⊙           Somerset Center Health         50         ⊙         7.2         ⊙           St Clair Memorial         224         ⊙         6.2         ⊙	<ul><li>\$23,954</li></ul>
Nason         25         ●         5.5         ⊙           Ohio Valley General         62         ⊙         6.3         ⊙           Punxsutawney Area         26         ⊙         5.5         ⊙           Saint Vincent Health         123         ⊙         5.3         ⊙           Sewickley Valley         122         ⊙         6.1         ⊙           Sharon Regional         74         ⊙         6.9         ⊙           Somerset Center Health         50         ⊙         7.2         ⊙           St Clair Memorial         224         ⊙         6.2         ⊙	1 2,22
Ohio Valley General         62         ⊙         6.3         ⊙         ⊙           Punxsutawney Area         26         ⊙         5.5         ⊙         ⊙           Saint Vincent Health         123         ⊙         5.3         ⊙         ⊙           Sewickley Valley         122         ⊙         6.1         ⊙         ⊙           Sharon Regional         74         ⊙         6.9         ⊙         ⊙           Somerset Center Health         50         ⊙         7.2         ⊙         ⊙           St Clair Memorial         224         ⊙         6.2         ⊙         ⊙	<b>⊙</b> \$17,375
Punxsutawney Area 26	
Saint Vincent Health 123	<b>⊙</b> \$24,470
Sewickley Valley122•6.1••Sharon Regional74•6.9••Somerset Center Health50•7.2••St Clair Memorial224•6.2••	\$13,923
Sharon Regional       74       ⊙       6.9       ⊙         Somerset Center Health       50       ⊙       7.2       ⊙         St Clair Memorial       224       ⊙       6.2       ⊙	\$47,530
Somerset Center Health 50 $\odot$ 7.2 $\odot$ Control St Clair Memorial 224 $\odot$ 6.2 $\odot$ Control Contro	\$18,791
St Clair Memorial 224 ⊙ 6.2 ⊙ ⊙	\$30,665
	\$22,621
Titusville Area 17 ⊙ 4.9 ⊙ ⊙	\$22,954
	<b>⊙</b> \$18,040
Tyrone 8 ⊙ 6.5 • • • • • • • • • • • • • • • • • • •	\$19,723
Uniontown 83 ⊙ 5.8 ⊙ ⊙	\$13,124
United Community 43 ⊙ 5.7 ⊙ ⊙	\$16,852
UPMC Bedford 15 ⊙ 4.6 ⊙ ⊙	<b>⊙</b> \$14,572
UPMC Braddock 48 ⊙ 5.7 ⊙ ⊙	<b>⊙</b> \$20,205
UPMC Horizon 91 ⊙ 5.3 ⊙ ⊙	<b>⊙</b> \$19,741
UPMC McKeesport 85 ⊙ 5.9 ⊙ ⊙	<ul><li>\$24,546</li></ul>
UPMC Northwest 70 ⊙ 5.1 ⊙ ⊙	<b>⊙</b> \$12,980
UPMC Passavant 204 ⊙ 6.3 ⊙ G	<ul><li>\$28,858</li></ul>
UPMC Presby Shadyside 216 ⊙ 6.4 ⊙	<b>⊙</b> \$51,430
UPMC South Side 49 ⊙ 6.4 ⊙ ⊙	\$32,251
UPMC St Margaret 163 ⊙ 5.4 ⊙ ⊙	<b>⊙</b> \$32,151
Warren General 60 ⊙ 4.8 ⊙ G	<b>⊙</b> \$18,618
Washington 138 ● 4.8 ○ (	<ul><li>\$18,678</li></ul>
Western PA Hosp/Forbes 118 ⊙ 5.1 ⊙ ⊙	<ul><li>\$23,858</li></ul>
Western Pennsylvania 77 ⊙ 4.5 ⊙ ⊙	<b>⊙</b> \$31,257
Westmoreland Regional 133 ⊙ 6.0 ⊙	<ul><li>\$19,075</li></ul>
Windber 18 ⊙ 5.6 ⊙ ⊙	\$20,740
Western Pennsylvania 4,791 5.8	
TOTAL: Statewide 13,063 6.0	\$24,515

Significantly higher than expected.

 $<sup>\</sup>odot$ Not significantly different than expected.

<sup>0</sup> Significantly lower than expected.

Not reported. Had fewer than five cases evaluated.



# **Hysterectomy - Abdominal**

#### **Outlier Cases**

		Mortality Rating	Length of Stay	Short Length of Stay		Long Len	gth of Stay	Average	
Hospital	Cases			%	Rating	%	Rating	Charge	
Aliquippa Community	1	NR	NR	NR	NR	NR	NR	NR	
Allegheny General	194	<b>O</b>	4.0	1.0	0	24.0		\$17,383	
Alle-Kiski	77	<b>O</b>	2.5	5.2	•	2.6	<b>⊙</b>	\$15,240	
Altoona Regional	214	<b>⊙</b>	2.8	2.8	<b>⊙</b>	4.7	<b>⊙</b>	\$10,648	
Armstrong County Memorial	46	<u></u>	2.2	8.7	<b>⊙</b>	0.0	<u></u>	\$8,007	
Bon Secours	20	<u></u>	3.3	0.0	<b>⊙</b>	5.0	<u></u>	\$9,713	
Bradford Regional	39	<b>⊙</b>	3.6	0.0	<u></u>	5.1	<u></u>	\$9,879	
Brookville	21	<u></u>	3.2	0.0	<b>⊙</b>	4.8	<u></u>	\$7,893	
Butler Memorial	204	<u></u>	2.4	3.4	<b>⊙</b>	1.0	0	\$6,999	
Canonsburg General	3	NR	NR	NR	NR	NR	NR	NR	
Charles Cole Memorial	37	<b>⊙</b>	2.3	2.7	<b>⊙</b>	0.0	<b>⊙</b>	\$5,910	
Clarion	36	<b>⊙</b>	3.2	0.0	<b>⊙</b>	0.0	<b>⊙</b>	\$8,722	
Clearfield	69	<u></u>	2.5	2.9	<u></u>	1.4	<u></u>	\$7,254	
Conemaugh Valley Memorial	100	<b>⊙</b>	3.3	2.0	<b>⊙</b>	10.0		\$13,853	
Corry Memorial	56	<b>⊙</b>	2.7	0.0	<b>⊙</b>	0.0	<b>⊙</b>	\$5,821	
DuBois Regional	129	<b>⊙</b>	2.6	2.3	<u></u>	0.8	0	\$12,776	
Elk Regional	72	<b>O</b>	2.7	1.4	<b>⊙</b>	2.8	<b>⊙</b>	\$12,455	
Ellwood City	14	<b>⊙</b>	2.4	0.0	<b>⊙</b>	0.0	<b>⊙</b>	\$5,760	
Frick	1	NR	NR	NR	NR	NR	NR	NR	
Greene County Memorial	1	NR	NR	NR	NR	NR	NR	NR	
Hamot	115	<b>⊙</b>	2.9	4.3	<b>⊙</b>	3.5	<b>⊙</b>	\$17,991	
Highlands	2	NR	NR	NR	NR	NR	NR	NR	
Indiana Regional	86	<b>O</b>	2.6	2.3	<b>⊙</b>	2.3	<b>⊙</b>	\$12,128	
Jameson Memorial	77	<b>⊙</b>	3.2	0.0	0	2.6	<b>⊙</b>	\$9,253	
Jefferson Regional	0	NR	NR	NR	NR	NR	NR	NR	
Kane Community	1	NR	NR	NR	NR	NR	NR	NR	
Latrobe Area	94	<b>O</b>	2.9	0.0	0	1.1	<b>⊙</b>	\$8,397	
Magee-Womens	697	<u></u>	2.7	11.0	•	2.7	0	\$17,755	
Meadville	47	<b>⊙</b>	3.2	6.4	<b>⊙</b>	8.5	<b>⊙</b>	\$8,567	
Medical Center Beaver	182	•	2.6	3.3	•	1.1	0	\$9,129	
Mercy Jeannette	80	•	3.0	0.0	0	0.0	0	\$10,362	
Mercy Pittsburgh	308	•	3.9	1.3	0	17.0	•	\$19,103	
Meyersdale Community	2	NR	NR	NR	NR	NR	NR	NR	

Significantly higher than expected.

0 Significantly lower than expected.

 $<sup>\</sup>odot$ Not significantly different than expected.

Not reported. Had fewer than five cases evaluated.



# **Hysterectomy - Abdominal**

#### **Outlier Cases**

					1			
		Mortality	Length	Short Length of Stay		Long Len	gth of Stay	Avorogo
Hospital	Cases	Rating	of Stay	%	Rating	%	Rating	Average Charge
Millcreek Community	20	<u></u>	2.6	0.0	<b>⊙</b>	0.0	<u></u>	\$10,852
Miners	2	NR	NR	NR	NR	NR	NR	NR
Monongahela Valley	27	<b>⊙</b>	2.8	0.0	<b>⊙</b>	0.0	<b>⊙</b>	\$10,369
Nason	37	·	3.5	2.7	<b>⊙</b>	8.1	<u></u>	\$6,349
Ohio Valley General	46	<b>⊙</b>	2.5	2.2	<b>⊙</b>	2.2	<b>⊙</b>	\$12,998
Punxsutawney Area	33	•	1.8	15.2	•	0.0	<b>⊙</b>	\$8,194
Saint Vincent Health	178	<b>O</b>	2.9	1.7	0	3.4	<b>O</b>	\$24,901
Sewickley Valley	147	<b>⊙</b>	2.2	7.5	<b>⊙</b>	0.7	0	\$11,335
Sharon Regional	47	<b>⊙</b>	2.9	0.0	•	2.1	<b>⊙</b>	\$12,787
Somerset Center Health	40	•	3.0	0.0	<b>O</b>	5.0	•	\$12,972
St Clair Memorial	143	<b>⊙</b>	3.0	1.4	0	2.8	<b>⊙</b>	\$10,324
Titusville Area	53	•	2.8	0.0	<b>⊙</b>	1.9	<b>O</b>	\$9,381
Tyrone	20	•	3.2	0.0	<b>⊙</b>	5.0	<b>O</b>	\$9,460
Uniontown	214	<b>⊙</b>	2.6	0.5	0	2.8	<b>⊙</b>	\$5,847
United Community	41	<b>O</b>	3.2	2.4	<b>O</b>	0.0	<b>O</b>	\$6,890
UPMC Bedford	34	•	2.2	2.9	<b>O</b>	0.0	•	\$7,568
UPMC Braddock	22	•	3.8	0.0	<b>O</b>	13.6	•	\$19,723
UPMC Horizon	125	•	2.5	3.2	•	0.8	0	\$10,199
UPMC McKeesport	49	•	2.9	4.1	•	6.1	•	\$16,623
UPMC Northwest	95	•	2.7	2.1	•	2.1	•	\$6,240
UPMC Passavant	99	•	3.0	5.1	•	5.1	•	\$17,292
UPMC Presby Shadyside	98	•	3.2	2.0	•	6.1	•	\$31,187
UPMC South Side	0	NR	NR	NR	NR	NR	NR	NR
UPMC St Margaret	32	•	3.3	3.1	•	6.3	•	\$24,400
Warren General	81	•	3.1	0.0	0	1.2	•	\$7,733
Washington	168	•	2.9	2.4	•	3.0	•	\$10,743
Western PA Hosp/Forbes	77	•	3.3	1.3	<b>O</b>	5.2	•	\$17,334
Western Pennsylvania	344	•	2.9	4.9	•	9.0	•	\$23,719
Westmoreland Regional	198	•	2.8	1.5	0	1.0	0	\$7,375
Windber	32	•	2.8	0.0	•	0.0	•	\$12,910
Western Pennsylvania	5,636		2.9	3.5		4.6		\$14,051
TOTAL: Statewide	16,673		2.9	5.0		5.0		\$21,295

Significantly higher than expected.

 $<sup>\</sup>odot$ Not significantly different than expected.

<sup>0</sup> Significantly lower than expected.

Not reported. Had fewer than five cases evaluated.



# **Hysterectomy - Vaginal**

#### **Readmission Rating**

			Houdin	oolon maning	
Hospital	Cases	Length of Stay	For Any Reason	For Complication or Infection	Average Charge
Aliquippa Community	1	NR	NR	NR	NR
Allegheny General	43	2.2	•	0	\$14,066
Alle-Kiski	65	1.3	•	0	\$11,351
Altoona Regional	80	1.9	•	•	\$10,417
Armstrong County Memorial	149	1.1	0	0	\$6,479
Bon Secours	16	2.5	·	0	\$10,277
Bradford Regional	12	2.2	•	•	\$8,007
Brookville	10	2.3	·	•	\$6,119
Butler Memorial	96	1.5	•	•	\$4,654
Canonsburg General	0	NR	NR	NR	NR
Charles Cole Memorial	15	2.1	•	•	\$5,451
Clarion	29	2.0	•	•	\$9,248
Clearfield	64	1.6	•	•	\$5,737
Conemaugh Valley Memorial	48	1.6	•	•	\$10,516
Corry Memorial	15	1.2	•	•	\$4,308
DuBois Regional	23	1.8	•	<b>O</b>	\$12,824
Elk Regional	5	1.6	•	<b>O</b>	\$11,105
Ellwood City	36	1.5	•	<b>O</b>	\$5,270
Frick	1	NR	NR	NR	NR
Greene County Memorial	0	NR	NR	NR	NR
Hamot	210	2.0	•	0	\$18,388
Highlands	0	NR	NR	NR	NR
Indiana Regional	37	1.7	•	<b>O</b>	\$10,895
Jameson Memorial	30	2.4	•	<b>O</b>	\$9,336
Jefferson Regional	0	NR	NR	NR	NR
Kane Community	0	NR	NR	NR	NR
Latrobe Area	27	2.2	•	0	\$6,612
Magee-Womens	449	1.5	0	•	\$15,415
Meadville	29	2.1	•	0	\$7,983
Medical Center Beaver	161	1.5	•	0	\$7,171
Mercy Jeannette	17	2.0	•	0	\$8,476
Mercy Pittsburgh	38	2.3	•	0	\$15,427
Meyersdale Community	4	NR	NR	NR	NR

Significantly higher than expected.

 $\odot$ Not significantly different than expected.

0 Significantly lower than expected.

Not reported. Had fewer than five cases evaluated.



# **Hysterectomy - Vaginal**

#### **Readmission Rating**

			neauiiii	SSIVII NAIIIIY	
Hospital	Cases	Length of Stay	For Any Reason	For Complication or Infection	Average Charge
Millcreek Community	1	NR	NR	NR	NR
Miners	1	NR	NR	NR	NR
Monongahela Valley	41	1.8	•	0	\$10,470
Nason	15	2.2	•	0	\$6,712
Ohio Valley General	55	2.1	•	0	\$10,186
Punxsutawney Area	11	1.8	•	0	\$6,647
Saint Vincent Health	105	2.2	•	0	\$24,168
Sewickley Valley	54	1.5	•	0	\$9,747
Sharon Regional	16	2.2	•	<b>⊙</b>	\$14,413
Somerset Center Health	27	1.3	0	<b>⊙</b>	\$9,879
St Clair Memorial	34	2.3	·	<b>⊙</b>	\$9,481
Titusville Area	9	2.3	•	<b>⊙</b>	\$10,521
Tyrone	9	1.6	•	<b>⊙</b>	\$7,750
Uniontown	125	2.0	•	0	\$6,857
United Community	11	2.1	·	<b>⊙</b>	\$5,871
UPMC Bedford	66	1.1	·	•	\$5,368
UPMC Braddock	5	2.6	·	<b>O</b>	\$20,217
UPMC Horizon	72	2.0	•	•	\$10,576
UPMC McKeesport	15	1.8	•	<b>O</b>	\$15,100
UPMC Northwest	19	2.5	•	<b>⊙</b>	\$6,083
UPMC Passavant	41	2.0	•	•	\$16,184
UPMC Presby Shadyside	32	2.1	•	<b>O</b>	\$22,893
UPMC South Side	0	NR	NR	NR	NR
UPMC St Margaret	67	1.7	•	<b>⊙</b>	\$21,336
Warren General	11	2.5	•	•	\$12,029
Washington	69	1.8	•	•	\$8,811
Western PA Hosp/Forbes	81	2.1	•	•	\$15,773
Western Pennsylvania	68	1.5	•	•	\$21,032
Westmoreland Regional	17	2.1	•	<b>⊙</b>	\$6,594
Windber	7	1.8	•	•	\$13,095
Western Pennsylvania	2,850	1.8			\$11,814
TOTAL: Statewide	6,898	1.7			\$15,402



 $<sup>\</sup>odot$ Not significantly different than expected.

<sup>0</sup> Significantly lower than expected.

Not reported. Had fewer than five cases evaluated.



# **Prostatectomy - Radical**

Hospital	Cases	Length of Stay	Average Charge
Aliquippa Community	1	NR	NR
Allegheny General	80	1.8	\$17,244
Alle-Kiski	19	3.3	\$19,170
Altoona Regional	8	3.7	\$15,852
Armstrong County Memorial	6	3.1	\$8,449
Bon Secours	1	NR	NR
Bradford Regional	3	NR	NR
Brookville	0	NR	NR
Butler Memorial	29	3.2	\$14,331
Canonsburg General	2	NR	NR
Charles Cole Memorial	1	NR	NR
Clarion	9	4.0	\$14,380
Clearfield	0	NR	NR
Conemaugh Valley Memorial	81	2.6	\$14,090
Corry Memorial	0	NR	NR
DuBois Regional	0	NR	NR
Elk Regional	0	NR	NR
Ellwood City	0	NR	NR
Frick	10	5.2	\$11,702
Greene County Memorial	8	3.5	\$10,110
Hamot	10	3.7	\$26,743
Highlands	0	NR	NR
Indiana Regional	4	NR	NR
Jameson Memorial	17	4.9	\$18,878
Jefferson Regional	16	4.2	\$12,092
Kane Community	0	NR	NR
Latrobe Area	31	2.9	\$9,719
Magee-Womens	7	2.9	\$20,485
Meadville	3	NR	NR
Medical Center Beaver	19	4.0	\$14,595
Mercy Jeannette	2	NR	NR
Mercy Pittsburgh	37	3.0	\$18,835
Meyersdale Community	0	NR	NR
Millcreek Community	0	NR	NR

Significantly higher than expected.

 $\odot$ Not significantly different than expected.

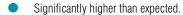
0 Significantly lower than expected.

Not reported. Had fewer than five cases evaluated.



### **Prostatectomy - Radical**

Hospital	Cases	Length of Stay	Average Charge
Miners	0	NR	NR
Monongahela Valley	6	3.8	\$14,908
Nason	0	NR	NR
Ohio Valley General	3	NR	NR
Punxsutawney Area	1	NR	NR
Saint Vincent Health	29	4.1	\$32,687
Sewickley Valley	16	4.0	\$13,682
Sharon Regional	14	5.0	\$22,970
Somerset Center Health	1	NR	NR
St Clair Memorial	22	2.6	\$17,438
Titusville Area	1	NR	NR
Tyrone	0	NR	NR
Uniontown	23	3.6	\$9,242
United Community	1	NR	NR
UPMC Bedford	5	2.9	\$12,973
UPMC Braddock	3	NR	NR
UPMC Horizon	8	4.6	\$22,706
UPMC McKeesport	4	NR	NR
UPMC Northwest	5	3.0	\$10,180
UPMC Passavant	40	3.6	\$18,625
UPMC Presby Shadyside	306	2.4	\$36,453
UPMC South Side	0	NR	NR
UPMC St Margaret	19	2.4	\$25,239
Warren General	0	NR	NR
Washington	22	3.8	\$12,532
Western PA Hosp/Forbes	12	4.1	\$19,933
Western Pennsylvania	17	2.9	\$27,825
Westmoreland Regional	29	3.9	\$10,543
Windber	2	NR	NR
Western Pennsylvania	1,011	3.0	\$22,686
TOTAL: Statewide	2,955	3.0	\$29,734



 $<sup>\</sup>odot$ Not significantly different than expected.

<sup>0</sup> Significantly lower than expected.

Not reported. Had fewer than five cases evaluated.



# **Prostatectomy - Transurethral**

Hospital	Cases	Length of Stay	Average Charge
Aliquippa Community	8	4.2	\$15,904
Allegheny General	26	3.1	\$12,470
Alle-Kiski	42	3.2	\$14,386
Altoona Regional	82	3.0	\$8,371
Armstrong County Memorial	11	1.9	\$6,916
Bon Secours	13	3.5	\$7,780
Bradford Regional	9	1.9	\$5,759
Brookville	7	3.1	\$6,143
Butler Memorial	54	2.6	\$8,311
Canonsburg General	4	NR	NR
Charles Cole Memorial	17	2.5	\$5,667
Clarion	19	2.8	\$9,677
Clearfield	3	NR	NR
Conemaugh Valley Memorial	59	2.3	\$7,429
Corry Memorial	0	NR	NR
DuBois Regional	23	2.6	\$12,575
Elk Regional	23	1.3	\$8,347
Ellwood City	4	NR	NR
Frick	22	3.9	\$8,403
Greene County Memorial	4	NR	NR
Hamot	42	2.7	\$13,841
Highlands	2	NR	NR
Indiana Regional	4	NR	NR
Jameson Memorial	7	4.1	\$9,159
Jefferson Regional	43	3.7	\$8,046
Kane Community	2	NR	NR
Latrobe Area	14	4.3	\$10,805
Magee-Womens	0	NR	NR
Meadville	19	3.9	\$7,830
Medical Center Beaver	46	3.7	\$9,191
Mercy Jeannette	22	2.9	\$9,533
Mercy Pittsburgh	41	2.6	\$12,172
Meyersdale Community	0	NR	NR
Millcreek Community	1	NR	NR

Significantly higher than expected.

 $\odot$ Not significantly different than expected.


0 Significantly lower than expected.

Not reported. Had fewer than five cases evaluated.



# **Prostatectomy - Transurethral**

Hospital	Cases	Length of Stay	Average Charge
Miners	0	NR	NR
Monongahela Valley	19	2.5	\$7,110
Nason	8	2.4	\$5,507
Ohio Valley General	9	3.3	\$11,813
Punxsutawney Area	3	NR	NR
Saint Vincent Health	67	2.8	\$19,871
Sewickley Valley	23	3.4	\$9,502
Sharon Regional	52	3.2	\$12,079
Somerset Center Health	20	2.7	\$7,608
St Clair Memorial	65	3.0	\$10,568
Titusville Area	13	3.2	\$10,078
Tyrone	0	NR	NR
Uniontown	15	3.7	\$10,246
United Community	30	2.5	\$6,603
UPMC Bedford	29	3.0	\$7,109
UPMC Braddock	2	NR	NR
UPMC Horizon	13	3.6	\$12,424
UPMC McKeesport	24	4.2	\$21,994
UPMC Northwest	6	2.4	\$10,545
UPMC Passavant	52	3.0	\$14,672
UPMC Presby Shadyside	120	1.9	\$20,509
UPMC South Side	7	4.1	\$16,595
UPMC St Margaret	51	2.5	\$15,161
Warren General	0	NR	NR
Washington	21	2.4	\$12,325
Western PA Hosp/Forbes	7	2.7	\$16,039
Western Pennsylvania	16	4.2	\$18,343
Westmoreland Regional	31	3.1	\$8,108
Windber	8	1.9	\$8,626
Western Pennsylvania	1,402	2.9	\$11,711
TOTAL: Statewide	4,039	2.6	\$16,256



Not significantly different than expected.  $\odot$ 

<sup>0</sup> Significantly lower than expected.

Not reported. Had fewer than five cases evaluated.



# **Removal of Blockage of Neck Vessels**

**Readmission Rating** 

Hospital	Cases	Mortality Rating	Length of Stay	For Any Reason	For Complication or Infection	Average Charge
Aliquippa Community	0	NR	NR	NR	NR	NR
Allegheny General	151	<u></u>	2.0	•	0	\$19,570
Alle-Kiski	51	<b>⊙</b>	2.5	•	0	\$20,926
Altoona Regional	79	<b>⊙</b>	1.8	•	•	\$15,362
Armstrong County Memorial	6	<u></u>	3.1	•	0	\$11,621
Bon Secours	53	<b>⊙</b>	3.7	•	0	\$14,632
Bradford Regional	23	<u></u>	2.5	•	0	\$13,437
Brookville	19	<b>⊙</b>	2.1	•	0	\$6,721
Butler Memorial	53	<u></u>	3.3	•	0	\$16,048
Canonsburg General	12	<u></u>	2.0	•	0	\$19,887
Charles Cole Memorial	0	NR	NR	NR	NR	NR
Clarion	0	NR	NR	NR	NR	NR
Clearfield	0	NR	NR	NR	NR	NR
Conemaugh Valley Memorial	107	<u></u>	2.2	•	0	\$15,872
Corry Memorial	0	NR	NR	NR	NR	NR
DuBois Regional	69	<b>⊙</b>	1.1	·	0	\$13,798
Elk Regional	12	<u></u>	2.9	•	0	\$17,558
Ellwood City	7	<u></u>	2.4	•	0	\$8,335
Frick	8	<b>⊙</b>	3.2	•	•	\$13,333
Greene County Memorial	0	NR	NR	NR	NR	NR
Hamot	104	<u></u>	1.8	·	0	\$27,876
Highlands	1	NR	NR	NR	NR	NR
Indiana Regional	4	NR	NR	NR	NR	NR
Jameson Memorial	19	<u></u>	2.0	·	0	\$11,828
Jefferson Regional	118	<b>O</b>	2.9	•	•	\$11,563
Kane Community	0	NR	NR	NR	NR	NR
Latrobe Area	43	<b>⊙</b>	1.7	•	•	\$9,578
Magee-Womens	0	NR	NR	NR	NR	NR
Meadville	6	•	2.6	•	•	\$20,905
Medical Center Beaver	86	•	2.5	•	•	\$14,054
Mercy Jeannette	19	•	2.9	•	•	\$10,752
Mercy Pittsburgh	56	•	2.3	•	•	\$21,597
Meyersdale Community	0	NR	NR	NR	NR	NR

Significantly higher than expected.

 $<sup>\</sup>odot$ Not significantly different than expected.

<sup>0</sup> Significantly lower than expected.

Not reported. Had fewer than five cases evaluated.


The mortality, length of stay and readmission figures account for varying illness levels among patients. See page 3.



### **Removal of Blockage of Neck Vessels**

**Readmission Rating** 

				Reaumi	ssion Hating	
Hospital	Cases	Mortality Rating	Length of Stay	For Any Reason	For Complication or Infection	Average Charge
Millcreek Community	8	<b>⊙</b>	4.5	•	•	\$17,701
Miners	8	•	3.7	•	•	\$12,314
Monongahela Valley	50	•	2.7	•	•	\$11,472
Nason	1	NR	NR	NR	NR	NR
Ohio Valley General	30	<u></u>	1.8	•	<b>O</b>	\$13,643
Punxsutawney Area	0	NR	NR	NR	NR	NR
Saint Vincent Health	145	•	1.6	•	•	\$34,260
Sewickley Valley	83	•	2.0	•	<b>O</b>	\$10,053
Sharon Regional	29	•	1.6	•	•	\$18,258
Somerset Center Health	0	NR	NR	NR	NR	NR
St Clair Memorial	59	•	2.3	•	•	\$17,871
Titusville Area	0	NR	NR	NR	NR	NR
Tyrone	0	NR	NR	NR	NR	NR
Uniontown	34	•	3.5	•	•	\$9,219
United Community	2	NR	NR	NR	NR	NR
UPMC Bedford	0	NR	NR	NR	NR	NR
UPMC Braddock	20	•	3.2	•	<b>O</b>	\$19,293
UPMC Horizon	26	•	2.6	•	0	\$14,121
UPMC McKeesport	25	•	2.7	•	•	\$22,862
UPMC Northwest	12	•	2.1	•	•	\$8,731
UPMC Passavant	81	•	1.8	•	<b>O</b>	\$19,009
UPMC Presby Shadyside	146	•	2.3	•	•	\$34,774
UPMC South Side	17	•	2.3	•	<b>O</b>	\$18,868
UPMC St Margaret	35	•	2.0	•	<b>O</b>	\$29,186
Warren General	5	•	4.7	•	•	\$18,288
Washington	38	•	3.0	•	•	\$17,019
Western PA Hosp/Forbes	66	<b>⊙</b>	2.7	•	•	\$21,533
Western Pennsylvania	63	•	2.7	•	•	\$30,197
Westmoreland Regional	82	•	2.5	•	<b>O</b>	\$9,489
Windber	17	<b>O</b>	2.5	•	<b>O</b>	\$17,618
Western Pennsylvania	2,233		2.3			\$18,771
TOTAL: Statewide	5,737		2.3			\$23,375



 $<sup>\</sup>odot$ Not significantly different than expected.

<sup>0</sup> Significantly lower than expected.

Not reported. Had fewer than five cases evaluated.



# Pennsylvania Health Care Cost Containment Council

Marc P. Volavka, Executive Director 225 Market Street, Suite 400 Harrisburg, PA 17101

Phone: 717-232-6787 Fax: 717-232-3821 www.phc4.org

Hospitals may have commented on this report. Copies of their comments are available on the PHC4 Web site or by request.